ARCHITECTURAL RECORD

January 1962

Building Types Study: Apartments Social Science Center on Brandeis Campus Two Industrial Buildings by Yamasaki Nuclear Attack and Industrial Survival Full Contents on Pages 4 & 5



University of Maryland Cafeteria, Coilege Park, Md. Walls: Scored Design SD-4 in 380 Cr. Fawn time on Cr. Mocha. Architect: Johannes & Murray. Tile Contractor: Franklin Marble and the Co. Plate 457.

What's new on walls? Crystalline scored tile is the nicest--Crystalline and the newest—thing that has been put on walls in a long time. Its lustrous, richly textured surface is tough enough to Scored use in a college cafeteria. Many lovely colors to design around, too Tile -such as this Fawn and Mocha combination. Used here in scored design SD-4 it contributes a feeling of height to the room. And

there are no maintenance costs either. These walls will still sparkle as fresh as new—ten, fifteen, twenty years from now. For design ideas with American Olean crystalline and scored tile, send for Booklet 1021. American Olean

AMERICAN OLEAN TILE COMPANY . EXECUTIVE OFFICES: 1657 CANNON AVE., LANSDALE, PA. . A SUBSIDIARY OF NATIONAL GYPSUM COMPANY



Rotary Oildraulic. the modern elevator for modern buildings

For vertical transportation in low-rise buildings, hydraulic power is today's best value. Architecturally, the modern Rotary Oil-

draulic Elevator is an aid to design.

In the economics of construction, it's a money-saving item of building equipment because it reduces construction costs.

Building-owner value results from high efficiency of the Oildraulic Elevator power unit, dependability and smooth, quiet performance.

Design advantages—There's no need for a machinery penthouse since the elevator is pushed up from below by an oil-hydraulic plunger. Roof lines can be perfectly flat... or formed as desired for architectural beauty.

Within the structure, space is saved through absence of elevator counterweights; better utilization of space is achieved because of latitude permitted in location of the power unit.

Construction advantages—The expense of building an elevator penthouse is eliminated.

Since the elevator is self-supporting on its oilhydraulic plunger, lighter, less costly shaft sidewalls are possible. Installation of the Rotary Oildraulic Elevator involves minimum interference with the work of other building trades.

Owner advantages—The relative simplicity of the Oildraulic system reduces maintenance and assures dependable, economical operation. Rotary Oildraulic Elevators are available with speeds and controls to satisfy the traffic volume and pattern of any building to six stories. Modern cabs and entrances enhance any interior design.

For complete information, or assistance on plans and specifications, contact your Rotary Oildraulic Elevator Distributor listed in the phone book yellow pages. See our catalog in Sweet's Files.

DOVER CORPORATION, ELEVATOR DIVISION Memphis, Tennessee • Chatham, Ontario First name in oil-hydraulic passenger and freight elevators—industrial lifting devices—auto lifts.

Rotary Oildraulic Elevators - Passenger and Freight

Left: SOUTHERN GARDENS APART-MENTS, Denver, Colo. Architect: Leon Brin, A.I.A. Contractor: F. R. Orr Construction Co., Inc. Four Rotary Oildraulic Passenger Elevators sold and installed by Dover Elevator Company.

Below: ALLSTATE INSURANCE COM-PANY, Dallas. Architect & Engineer: George L. Dahl. Contractor: Inwood Construction Co. Rotary Oildraulic Elevator sold and installed by Hunter-Hayes Elevator Company.

Rotary DOVER MAIL FOR COMPLETE INFORMATION Dover Corporation, Elevator Division 1101 Kentucky, Memphis 2, Tenn.
Please send information on Rotary Oildraulic Elevators to:
Name
Company
Address



Architectural Engineering

MORE STRENGTH, LESS WEIGHT 144 IN PRESTRESSED STEEL

Putting a prestressing force into steel members makes possible longer spans, lighter-weight sections

HIGH VOLTAGE AND UNDERGROUND WIRING 148 CUT SCHOOL ELECTRICAL SYSTEM COSTS


149 PREFAB MISSION HOUSE DESIGNED TO BE MOBILE Features stressed-skin panels, factory-assembled units

150 TIME-SAVER STANDARDS Floor Framing Systems: 3, 4, 5 by John Mascioni

157 BUILDING COMPONENTS Light-Gage Steel Systems Developed for Housing Sound Systems (Conclusion)

159 PRODUCT REPORTS

160 OFFICE LITERATURE



Cover:

Gehag Redevelopment, West Berlin. Architects: The Architects Collaborative International, Ltd. Drawing by **Richard** Stauffer

Advertising Index 230

ARCHITECTURAL RECORD January 1962 Vol. 131, No. 1. Published monthly, except May 1962, when semi-monthly, by F. W. Dodge Corporation, a McGraw-Hill Company.

Executive, editorial, circulation and advertising offices: 119 West 40th Street, New York 18, N. Y. Western Editorial Office: 2877 Shasta Road, Berkeley 8, Calif. Office of Publication, 10 Ferry Street, Concord, N. H.; second-class mail postage paid at Concord, N. H.; second-class mail postage paid at Concord, N. H.

Subscription rate for individuals in the field served \$5.50 per year in U. S., U. S. Possessions and Canada; single copies \$2.00, except Mid-May 1962 issue \$2.95. Further details on page 6. Postmaster: Please send Form 3579 to Circulation Manager, ARCHITEC-TURAL RECORD, 119 West 40th Street, New York 18, N. Y. (Noticel Edition (National Edition)

ARCHITECTURAL

Record Reports

BEHIND THE RECORD New City Needed by Emerson Goble

SPEAKING OF ARCHITECTURE 12 Paul Rudolph cites old principles as bases for analysis of today's work

9

BUILDINGS IN THE NEWS 16

20 CURRENT TRENDS IN CONSTRUCTION A monthly analysis prepared for the RECORD by Edward A. Sprague, Economist, F. W. Dodge Corporation

22 CONSTRUCTION COST INDEXES

MEETINGS AND MISCELLANY 25 A roundup of professional news

42 REQUIRED READING

224 CALENDAR

Architects and Buildings

- ARCHITECTS COLLABORATIVE, THE. Gehag Redevelopment, West Berlin, Germany 110. Social Sci-ence Center, Brandeis University, Waltham, Mass. 121
- COHEN, B. CLYDE, AND JAMES K. LEVORSEN. Red Rock Hill, Diamond Heights Redevelopment, San Fran-108 cisco
- DeMARS & REAY. Ocean Park Tower, Santa Monica, 105
- Calif. 105 GLASS, M. MILTON, AND WHITTLESEY & CONK-LIN. Cadman Plaza Redevelopment Project, Brooklyn 103

ROBBINS, JACK. Architect's House, Oakland, Calif. 139

- WHITTLESEY & CONKLIN. Two Bridges Urban Renewal Project, New York City 101
- YAMASAKI, MINORU, AND ASSOCS. CBS Electronics Plant, Lowell, Mass. 11 Plant, Pitman, N.J. 118 113. Columbia Records

Authors and Articles

CONKLIN, WILLIAM J. "Clouds Over Radiant City"

98 HIGGINS, T. R. "More Strength, Less Weight in Pre-stressed Steel" 144

stressed Steel" 144 NEWMAN, ROBERT B., AND WILLIAM J. CAVA-NAUGH. "Sound Systems" 158 WILL, PHILIP, JR. "Products for the Building Industry"

DESIGN FOR SURVIVAL 127; DESIGN FOR SHELTER IN A TYPICAL OFFICE BUILDING 132

..... 149

Features

NUCLEAR ATTACK AND INDUSTRIAL SURVIVAL SI (Follows page 12) A special report by editors of McGraw-Hill Publishing Company scans the technology of nuclear attack and outlines industrial plans for survival and recovery

DESIGNING AGAINST OBSOLESCENCE 113 The need to provide for flexible and expansible mechanical and electrical services shapes the design of two industrial plants by Yamasaki

A NEW MANNER AT BRANDEIS 121 The new Social Science Center by The Architects Collaborative is a distinguished addition to a postwar campus already noted for the variety and interest of its contemporary buildings

DESIGN FOR SURVIVAL 127 How architects and engineers can approach the design and/or evaluation of buildings for both peacetime occupancy and protection against radioactive fallout from nuclear attack

PRODUCTS FOR THE BUILDING INDUSTRY by Philip Will, Jr. 135 A well known spokesman for architecture gives some advice to building product manufacturers, especially about using architects to help them in design

A BI-NUCLEAR HILLSIDE HOUSE 139 A two-part scheme by Jacob Robbins gives excellent division of adults' and children's quarters

RECORD

CONTENTS January 1962

Building Types Study 302: Apartments

HIGH- AND LOW-RISE FOR URBAN REDEVELOPMENT

The hopeful but sometimes unhappy combination of high- and low-rise is the most insistent aspect of today's large housing projects. Architect William J. Conklin suggests several ways to combine the financially productive tower with the charm and urban scale of town houses. A group of pertinent projects follows his text

CLOUDS OVER RADIANT CITY 98 by William J. Conklin

RIVERFRONT PROJECT FOR HOUSING AND DOCKS 101 New York City

CADMAN PLAZA PROJECT FEATURES AN ELEVATED PARK 103 Brooklyn, N. Y.

REDEVELOPMENT DESIGN WITH MAN-MADE "HILLS" 105 Santa Monica, Cal.

DIAMOND HEIGHTS-RED ROCK COMPETITION WINNER 108 San Francisco, Cal.

GROPIUS DESIGNS GIANT REDEVELOPMENT 110 West Berlin, Germany

Coming in the Record

NEW WORK BY VICTOR LUNDY

A talented young architect perhaps best known for his churches with dramatic laminated wood structures has widened the spectrum in his latest group of projects. The February feature will include a ski resort and a country club as well as churches: and brick, concrete and stone as well as wood. Some very special drawings in this one.

ARCHITECTURE FOR AN ARENA THEATER

Harry Weese's most intriguing project to date has just been completed in Washington, D.C.—Arena Stage, a theater designed specifically for arena staging and embodying a number of important technical innovations in theater design. Here also the theater becomes Architecture—no routine achievement.

SCHOOL DESIGN AND "GYMNASIUMS"

Next month's Building Types Study on Schools will have a special feature on gymnasiums—actually a roundup on several kinds of facilities currently being designed to serve school athletic (and frequently also other) purposes. The feature will include an article on "combination gyms" by educational consultant Dr. N. L. Englehardt, Jr.

ARCHITECTURAL RECORD (combined with AMERICAN ARCHITECT and ARCHITECTURE), title ® reg. in U. S. Patent Office, © copyright 1962 by F. W. Dodge Corporation, a McGraw-Hill Company. All rights reserved including the right to reproduce the contents of this publication either in whole or in part. Quotations on bulk reprints of articles available on request. Indexed in Reader's Guide to Periodical Literature, Art Index, Industrial Arts Index and Engineering Index.

Every effort will be made to return material submitted for possible publication (if accompanied by stamped, addressed envelope), but the editors and the corporation will not be responsible for loss or damage.

SUBSCRIPTIONS: Available only by paid subscription. Publisher reserves the right to refuse nonqualified subscriptions. Subscriptions to Architectural Record solicited only from architects and engineers. Position, firm connection, and type of firm must be indicated on subscription orders forwarded to Circulation manager, Architectural Record, 119 West 40th Street, New York 18, N. Y. Subscription prices: U. S., U. S. Possessions and Canada: \$5.50 per year; other Western Hemisphere countries, to those who by title are architects and engineers, \$9.00 per year. Single copy price except Mid-May 1962 issue \$2.00; Mid-May 1962 issue \$2.95. Beyond Western Hemisphere, to those who by title are architects and engineers, \$9.00 per year for 12 monthly issues not including Mid-May 1962 issue. Subscriptions from all others outside U. S., U. S. Possessions and Canada for 12 monthly issues, not including Mid-May issue, \$24.00 per year.

CHANGE OF ADDRESS: Subscribers are requested to furnish promptly both old and new address, sending, if possible, stencil impression from magazine wrapper; new postal zone number, if any, should be included. Allow one month for change.

UNCONDITIONAL GUARANTEE: The publisher, upon written request, agrees to refund the part of the subscription price applying to the remaining unfilled portion of the subscription if service is unsatisfactory.

OTHER F. W. DODGE SERVICES: Dodge Reports—Dodge Construction Statistics—Sweet's Catalog Services—Dodge Mailing Service—Home Planners' Digest—The Modern Hospital—The Nation's Schools—College and University Business—Hospital Purchasing File—Chicago Construction News— Daily Pacific Builder (San Francisco)—The Daily Journal (Denver)—Real Estate Record & Builders Guide—Dow Building Cost Calculator.

Audit Bureau of Circulations



Associated Business Publications



Staff of Architectural Record

EDITOR Emerson Goble, A.I.A.

SENIOR EDITORS Jeanne M. Davern, Assistant to the Editor Robert E. Fischer, Engineering James S. Hornbeck, A.I.A., Features William Dudley Hunt, Jr., A.I.A. Elisabeth Kendall Thompson, A.I.A., West

ASSOCIATE EDITORS Herbert L. Smith, Jr., A.I.A., Houses Mildred F. Schmertz, Design Grace M. Anderson William B. Foxhall Anne Keffer, Production

CONTRIBUTING EDITOR Ernest Mickel, Washington

ASSISTANT EDITOR Kathryn Gallant

EDITORIAL ASSISTANT Jan Rahm

DESIGN Eugene H. Hawley, Director Alex H. Stillano, Associate

CONSULTANTS Gordon W. McKinley, Economics Clyde Shute, Statistical Clifford G. Dunnells, Jr., Field Research Daniel J. Howe, Jr., Public Relations Sigman-Ward, Drafting

PUBLISHER Robert F. Marshall

EDITORIAL DIRECTOR Robert M. Cunningham, Jr.

PUBLISHING ADVISER H. Judd Payne

CIRCULATION MANAGER Marshall T. Ginn

Officers of F. W. Dodge Corporation

HONORARY CHAIRMAN OF THE BOARD James McV. Breed

CHAIRMAN OF THE BOARD Paul Abbott

VICE CHAIRMAN OF THE BOARD Chauncey L. Williams

PRESIDENT Irving W. Hadsell

EXECUTIVE VICE PRESIDENTS Julius T. Little, Robert F. Marshall T. Oliver Morgan, O. O. Paulsell

EXECUTIVE VICE PRESIDENT AND TREASURER Howard M. Thompson

VICE PRESIDENTS Robert M. Cunningham, Jr., William H. Hatch, Jr., Gordon W. McKinley, H. Judd Payne, Richard H. Ray

REGIONAL VICE PRESIDENTS George H. Atherton, Miles W. Beatty, Carl S. Bennett, Robert G. Bingham, Alton W. Kitchens, Sam L. Marshall, Jr., Arthur D. Prior

ASSISTANT VICE PRESIDENT AND COMPTROLLER Edwin H. Freed

ASSISTANT VICE PRESIDENTS Walter F. DeSaix, Clifford G. Dunnels, Jr., Gault Eastman, Clyde Shute

SECRETARY John J. Cooke

ASSISTANT SECRETARIES William C. Breed, Jr., George W. Morgan

ASSISTANT TREASURER Irving B. Satin

TRUE THERMAL BREAKS

... Both frame and vent are manufactured with true, integral thermal breaks...no "through" metal. Thermal breaks provide insulation and eliminate condensation.

DUAL GLAZING

... Two panes of glass enclose 2" air space, providing greater insulation against heat gain, heat loss and noise.

BUILT-IN VENETIAN BLIND

... Between the two panes of glass where it offers most effective solar barrier ... remains relatively dirt free ... all controls inside room ... blind is completely hidden from sight in raised position.

HORIZONTAL PIVOTING

... for ventilation if desired and for cleaning all glass surfaces from inside, installs from inside, too.


LOW-COST

Initial cost comparable to other highquality commercial windows...substantial savings in construction, maintenance and requirements for heritig and cooling equipment.

> AMERICAN ELUMIN CO. 1676 COMMERCE DRIVE • STOW, OHIO • PHONE: 688-6021

MELCO

Buildings in the News



Shown at the left is the architect's drawing of the exterior of the Yale University School of Art and Architecture. With its completion, Yale will have a complete Center for Fine Arts, which will include the Fine Arts Gallery, the History of Art Department, the Art and Architecture Library and the School.


YALE'S NEW ART AND ARCHITECTURE BUILDING

Groundbreaking ceremonies were held in December at Yale University for the new \$4 million Art and Architecture Building designed by Paul Rudolph, professor of Architecture and head of the Department of Architecture at Yale. Occupancy is expected by February, 1963. When completed the building, seven stories above ground and two floors below, will house all the departments of the School of Art and Architecture now located in several buildings in the immediate area—architecture, city planning, painting and sculpture and graphic design. Also to be included will be an art-architecture library with space for 75,000 books and reading space for 150 persons. Mr. Rudolph said the new structure, which will provide 105,000 sq ft of space, will be of reinforced concrete, with a special aggregate exposed on both inside and outside surfaces. In exterior appearance, the building will be only about 40 per cent glass, and will have the feeling of the older buildings at Yale in that it will have an irregular roof and a series of towers. A special feature will be a large jury room in the center of the first floor, designed to stimulate communication through works between various school disciplines.

Contractor will be the George B. H. Macomber Company, of Boston and New Haven.

WATER


Building will have exterior panels of cast-in-place concrete aggregate cast in sieve-like forms so that the water comes out through the openings between vertical members and brings the aggregate to the surface. Panels are hosed down after hardening. The wish is to expose the aggregate without sandblasting or bushhammering



Yale University's newly constructed Computer Center, a sleek two-story building with glass and black aluminum exterior, was dedicated in December. The architect was Gordon Bunshaft of the New York architectural firm of Skidmore, Owings & Merrill. The building contractor was W. J. Megin, Inc., Naugatuck, Conn. The Center will house a complex of four "electronic brains" and 17 auxiliary data-processing machines purchased by a grant of \$500,000 from the National Science Foundation. The building is a gift of Mrs. Thomas J. Watson and her son, Arthur K. Watson, Yale Class of 1942, in memory of Mrs. Watson's husband, the late Thomas J. Watson, founder of International Business Machines Corp.

From its site atop Mount Washington, One Thousand Grandview Avenue, a \$3 million sixteen-story cooperative apartment building will overlook Pittsburgh's Golden Triangle. Construction is expected to begin early in 1962, with completion scheduled near May, 1963. The building, designed by Tasso Katselas, will have 70 one-, two- and three-bedroom apartments with terrace balconies cantilevered over the hillside an optional feature. Concrete caissons drilled some 30 ft into the ground will give a solid rock foundation. Inside, each level will be constructed of reinforced concrete. The exterior will be of reinforced concrete, brick and glass. Two floors will provide integral parking for 100 cars

HILL OF THE OWNER OWNER OF THE OWNER OWNE



Still in the preliminary design stage is the \$20 million 30-story Boston British Building to be constructed by British capital in downtown Boston. For the design and building of this project, architects Frederick A. Stahl and Hugh A. Stubbins and William J. Le-Messurier, structural engineer, have formed a group called "Pearl Street Associates." Mr. Stahl says comparative studies of steel vs. concrete are being made, and that the structure will not be glass curtain wall, but will have "depth in wall". Being considered are load-bearing mullions and thus, no exterior columns. Three levels below grade will probably provide garage facilities for approximately 350 cars





Trane Announces: **New styling, space-saving** in induction

New Induction UniTrane, with exclusive selection flexibility, saves up to 25% floor space offers quieter operation and greater economy

Here's multi-room air conditioning that keeps pace with the beauty and efficiency of today's newest buildings enhances the traditional decor of existing buildings. It's the new Induction UniTrane that introduces a new styling concept, space-saving design and the widest selection of models that lets you closely match equipment to your specific needs.

NEW STYLING COMPLEMENTS THE BEAUTY OF ANY BUILDING!

Cabinet front on the vertical unit slopes slightly outward to create a smart, subtle convex appearance. Design is smooth and clean! Secondary air is drawn through *concealed* openings in toe space. Requires *no* front inlet grille.

Separate and adjustable *metal* outlet grilles are recessed in cabinet top, permit tenant's choice of multiple air discharge patterns. Access doors to individual controls are recessed in unit top, blend with matching grille design.

NEW, THINNER DESIGN SAVES RENTABLE FLOOR SPACE!

UniTrane is now up to 25% thinner than comparable competitive units. The vertical cabinet model is only 6%" thin! It is also more compact in length and height.


Some typical dimensions: Vertical cabinet and vertical concealed units are 20 inches high, require only 4-inch toe space. Low vertical cabinet is 9 inches deep, 12 inches high.

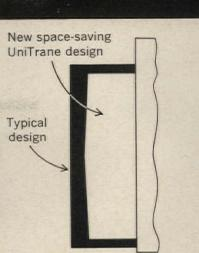
NEW COMPLETE LINE MEANS AIR CONDITIONING MATCHED TO YOUR NEEDS!

Exclusive selection flexibility with this broad new Uni-Trane line eliminates costly oversizing, provides operating cost savings, quieter operation.

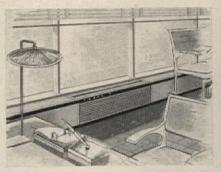
Induction UniTrane line includes 16 models: standard capacity vertical, horizontal and low vertical, each with a choice of two coil sizes . . . new high capacity vertical and horizontal models . . . all with or without cabinets.

All models are available in 20, 28, 36, 48 and 60-inch coil lengths; any of eight different nozzle arrangements.





UniTrane cabinets slope slightly outward to create smart, subtle convex appearance from the front.



Shorter and thinner, new low-vertical Induction UniTrane is attractive, practical for buildings featuring curtain-wall construction, for other installations where height requirements are critical.

New Induction UniTrane combined with wall-to-wall enclosure to create a custom-built look that complements any interior.

design and lower costs air conditioning

Combining modern styling and greater application selectivity with TRANE's traditionally rugged construction, Induction UniTrane is ideal for multi-room air conditioning. If you would like more complete details and specifications, contact your nearby TRANE sales office. Or write TRANE, La Crosse, Wisconsin.

CHECK THESE SPECIAL TRANE FEATURES!

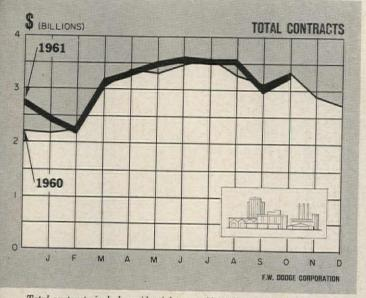
- Whisper quiet! Engineered for quiet operation. (And with TRANE's greater selection flexibility the engineer is able to design for even quieter performance.)
- Automatic air flow regulator—an exclusive TRANE option—that assures you of optimum system balance, delivers all the air conditioned comfort you pay for.
- New compact filters available in cleanable or disposable types; both offer full air filtration for low maintenance, efficiency equal to conventional 1" filters.

FOR ANY AIR CONDITION

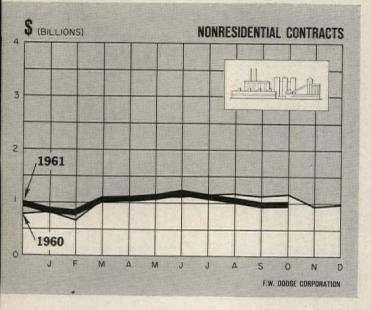
Manufacturing engineers of air conditioning, heating, ventilating and heat transfer equipment

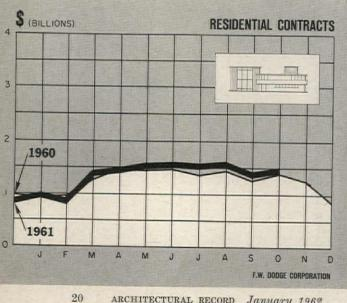
THE TRANE COMPANY, LA CROSSE, WIS. * SCRANTON MFG. PLANT, SCRANTON, PA. * CLARKSVILLE MFG. PLANT, CLARKSVILLE, TENN. * SALT LAKE MFG. PLANT, SALT LAKE, UTAH * TRANE COMPANY OF CANADA, LIMITED TORONTO * 109 U.S. AND 20 CANADIAN OFFICES

Current Trends in Construction



Total contracts include residential, nonresidential, heavy engineering contracts





THE RISE IN CITY DWELLING


PASSING THE SITE of a towering new apartment building on New York's east side, to which the finishing touches were being applied, my companion shook his head and wondered aloud, "Just where are they going to find the people to fill it?" This is perhaps a fairly typical reaction to the recent boom in apartment construction. Of course, fears of overbuilding in the housing field have been expressed almost regularly since the end of World War II. But along with the upward trend in rental vacancy rates and more generous concessions to prospective tenants of new buildings (usually a period of free occupancy), the skeptics have become increasingly strident about the possibility of building too much multi-family housing.

ONE THING is beyond dispute. Not since the 1920's has apartment building enjoyed such a sweeping advance as has occurred in recent years. Nationally, new apartment units in 1961 will amount to over 300,000 (Census Bureau basis), easily an all-time record. Apartments now account for about 24 per cent of all nonfarm housing starts. Only six years ago, in 1955, their proportion ran below eight per cent. In terms of dollar volume, contracts for apartments more than tripled from 1956 to 1961. Total awards last year, at an estimated \$2.7 billion, were about 25 per cent above 1960. Thus, one might expect some slow-down in the rate of suite building simply as a reaction to the extremely rapid pace of the recent past. Considering the still large speculative element in this type of construction, builders may have moved too far before their market in some areas.

THE FACTOR that the skeptics are most apt to point to is the rental vacancy rate. While there has been an unmistakable upward trend in rental vacancies, its negative impact on new construction probably has been over-dramatized. If you accept the Census figures, remember that the vacancy rate for both rental and home-owner units is considerably higher outside of metropolitan areas than inside them. In view of the continuing concentration of the population in metropolitan areas, this is exactly what you would expect. A high vacancy rate in rural areas is clearly no drag on demand in urban and suburban places where most of the building activity is concentrated. Also, it should be noted that the national rental vacancy rate in the third quarter of 1961 showed its first decline since 1959-a hopeful sign of some stabilization in this area.

THEN THERE are some factors which materially brighten the apartment outlook. These include: the changing age structure of the population (more young people and elderly persons who prefer or must abide apartment living); the growing popularity of co-operatives; a stepping-up of the cumbersome urban renewal program; and the fact that apartments consume considerably less land per unit than single-family housing. All in all, we expect apartment construction to have another good year in 1962 with total new units at about 350,000-a moderate gain over 1961.

> EDWARD A. SPRAGUE, Economist F. W. Dodge Corporation A McGraw-Hill Company



BORDEN ARCHITECTURAL DECOR PANELS

Now Borden brings a new building component to the architect-durable light-weight aluminum panels which can be custom-styled in an infinite variety of forms and designs. For example, the extruded type shown here can be had with design punchings of squares, circles, ovals or combinations of curves and straight lines.

The new Architectural Decor Panels by Borden are an extremely flexible medium, allowing the architect a rare freedom of expression in designing facades to blend with the nature of the building, its setting, and the preferences of his client. The dramatic effects achieved with this new material are being discovered daily; additionally, these panels are unexcelled for sturdiness, economy, ease of handling and installation, and ventilation.

Not limited to facades, the Borden Architectural Decor Panels are used as interior partitions, grilles, window guards, stair rails, doors, entryways, sunshades, and are especially adaptable in the refacing of existing buildings.

Write today for our folder on Borden Architectural Decor Panels.

another fine product line of

BORDEN METAL PRODUCTS CO.

MAIN OFFICE: 822 GREEN LANE, ELIZABETH, NEW JERSEY • Elizabeth 2-6410 PLANTS AT: LEEDS, ALABAMA; UNION, NEW JERSEY; CONROE, TEXAS

Construction Cost Indexes

Presented by Clyde Shute, Director of Statistical Policy, Construction News Div., F. W. Dodge Corp., from data compiled by E. H. Boeckh & Assoc. Inc.

Labor and Materials: U.S. average 1926-1929=100

NEW YORK

ATLANTA

	RESID	ENTIAL	APTS., HOTELS, OFFICE BLDGS. Brick and	COMMERC FACTORY Brick and	New York and the gal is not the owned	RESID	ENTIAL	APTS., HOTELS OFFICE BLDGS. Brick and	COMMERC FACTORY Brick and	
PERIOD	Brick	Frame	Concrete	Concrete	Steel	Brick	Frame	Concrete	Concrete	Steel
1930	127.0	126.7	124.1	128.0	123.6	82.1	80.9	84.5	86.1	83.6
1935	93.8	91.3	104.7	108.5	105.5	72.3	67.9	84.0	87.1	85.1
1939	123.5	122.4	130.7	133.4	130.1	86.3	83.1	95.1	97.4	94.7
1949	243.7	240.8	242.8	246.6	240.0	189.3	189.9	180.6	180.8	177.5
1950	256.2	254.5	249.5	251.5	248.0	194.3	196.2	185.4	183.7	185.0
1951	273.2	271.3	263.7	274.9	271.8	212.8	214.6	204.2	202.8	205.0
1952	278.2	274.8	271.9	265.2	262.2	218.8	221.0	212.8	210.1	214.3
1953	281.3	277.2	281.0	286.0	282.0	223.0	224.6	221.3	221.8	223.0
1954	285.0	278.2	293.0	300.6	295.4	219.6	219.1	233.5	225.2	225.4
1955	293.1	286.0	300.0	308.3	302.4	225.3	225.1	229.0	231.5	231.8
1956	310.8	302.2	320.1	328.6	324.5	237.2	235.7	241.7	244.4	246.4
1957	318.5	308.3	333.1	345.2	339.8	241.2	239.0	248.7	252.1	254.7
1958	328.0	315.1	348.6	365.4	357.3	243.9	239.8	255.7	261.9	262.0
1959	342.7	329.0	367.7	386.8	374.1	252.2	247.7	266.1	272.7	273.1
1960	351.6	337.2	377.7	395.8	380.6	259.2	253.3	274.7	282.5	278.8
August 1961	365.9	344.8	405.1	431.1	403.5	254.8	247.3	275.0	284.0	274.5
September 1961	366.2	344.9	405.7	431.7	404.0	256.0	249.1	276.4	284.9	275.2
October 1961	364.8	343.1	405.4	431.5	403.6	256.0	249.1	276.1	284.7	274.0
A LAND CONTRACT	New York	9	6 increase over 19	39			%	increase over 193	9	
October 1961	195.4	180.3	210.2	223.5	210.2	196.6	199.7	190.3	192.3	189.3

ST. LOUIS

SAN FRANCISCO

1930	108.9	108.3	112.4	115.3	111.3	90.8	86.8	100.6	104.9	100.4
1935	95.1	90.1	104.1	108.3	105.4	89.5	84.5	96.4	103.7	99.7
1939	110.2	107.0	118.7	119.8	119.0	105.6	99.3	117.4	121.9	116.5
1949	221.4	220.7	212.8	215.7	213.6	213.0	207.1	214.0	219.8	216.1
1950	232.8	230.7	221.9	225.3	222.8	227.0	223.1	222.4	224.5	222.6
1951	252.0	248.3	238.5	240.9	239.0	245.2	240.4	239.6	243.1	243.1
1952	259.1	253.2	249.7	255.0	249.6	250.2	245.0	245.6	248.7	249.6
1953	263.4	256.4	259.0	267.0	259.2	255.2	257.2	256.6	261.0	259.7
1954	266.6	260.2	263.7	273.3	266.2	257.4	249.2	264.1	272.5	267.2
1955	273.3	266.5	272.2	281.3	276.5	268.0	259.0	275.0	284.4	279.6
1956	288.7	280.3	287.9	299.2	293.3	279.0	270.0	288.9	298.6	295.8
1957	292.0	283.4	295.2	307.1	302.9	286.3	274.4	302.9	315.2	310.7
1958	297.0	278.9	304.9	318.4	313.8	289.8	274.9	311.5	326.7	320.8
1959	305.4	296.4	315.0	329.8	323.9	299.2	284.4	322.7	338.1	330.1
1960	311.4	301.0	322.2	337.2	329.2	305.5	288.9	335.3	352.2	342.3
August 1961	316.3	302.9	330.1	348.1	332.5	311.6	293.5	349.0	365.3	353.4
September 1961	316.3	302.9	330.1	348.1	332.5	311.6	293.5	349.0	365.3	353.4
October 1961	314.9	301.1	329.8	347.9	332.1	311.5	292.3	350.5	368.4	354.2
		%	increase over	1939			% in	ncrease over 19		
October 1961	185.7	181.4	177.8	190.4	179.1	195.0	194.4	198.5	202.2	204.0

Cost comparisons, as percentage differences, for any particular type of construction, are possible between localities, or periods of time within the same city, by dividing the difference between the two index numbers by one of them; i.e.:

index for city A = 110index for city B = 95

(both indexes must be for the same type of construction).

Then: costs in A are approximately 16 per cent higher than in B.

$$\frac{110-95}{95} = 0.158$$


Conversely: costs in B are approximately 14 per cent lower than in A.

$$\frac{110-95}{110} = 0.136$$

Cost comparisons cannot be made between different types of construction because the index numbers for each type relate to a different U. S. average for 1926-29.

Material prices and wage rates used in the current indexes make no allowance for payments in excess of published list prices, thus indexes reflect minimum costs and not necessarily actual costs.

DESIGN INSPIRATIONS No. 3



The SKI CHALET

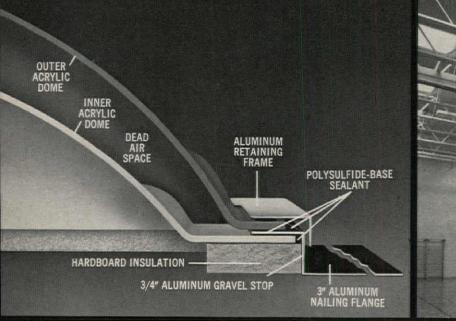
Here is another stimulating design using a unique wood suspension system and featuring the natural beauty of stout wood framing. The versatility of wood can be used to develop many exciting recreational structures fitting naturally to the landscape and proudly suspended in space to capture the exhilarating feeling of a sweeping panorama.

By using OSMOSE Pressure Treated Wood at the critical groundline points and wherever moisture can collect, such structures can be indifferent to the weather and termite attack for years and years of sturdy, trouble-free service. FILL OUT COUPON for more data on OSMOSE Pressure Treated Wood and name of nearest OSMOSE treating plant.

	OOD PRESERVING CO. OF AMERICA, INC. TT ST., BUFFALO 9, N.Y.
C	Send more data on OSMOSE Pressure Treated Wood
E	Name of nearest plant
Name	
Name Firm Street	

OSMOSE TREATED WOOD IS ATTRACTIVE • VERSATILE • DURABLE • SAFE • ECONOMICAL

GUARANTEED AIRTIGHT, WATERTIGHT...PERMANENTLY New Wasco Twin Dome[®] Insulates as it Daylights



Cutaway Section - New Self-Flashing Wasco Twin Dome

Wasco's field-proven self-flashing Twin Dome enables the architect to make fuller use of evenly-diffused, glarefree natural daylighting without concern as to heat gain or loss, or condensation.

This first totally-proven dome-within-dome design uses a permanent polysulfide-base sealant to bond an inner and outer acrylic dome to an aluminum nailing flange. The uniform, hermetically sealed 1-inch dead air space between the domes acts as a highly efficient thermal barrier and eliminates condensation. The U-factor remains constant at 0.57 in any geographic area regardless of light level.

A complete range of 19 self-flashing and curb-mounted sizes permits the architect to blend Twin Domes with any

N. Attleboro (Mass.) Jr. H.S.-Arch: Haldeman & Jacoby, Brockton, Mass.


roof or building style. Choice of clear, white translucent or dense white inner and outer domes allows him to regulate light levels. Twin Domes are shatterproof, maintenance-free and weather-perfect. The self-flashing model can be installed in 15 minutes.

For full details, see Sweet's Architectural File 20a/Wa or write Wasco.



BUILDING PRODUCTS DIVISION CYANAMID 5 BAY STATE RD., CAMBRIDGE 39, MASS.

Meetings and Miscellany



-Drawn for the RECORD by Alan Dunn "Next time you go home at night, don't forget to close the roof!"

Gropius Receives Kaufmann International Design Award

Walter Gropius was to receive the \$20,000 Kaufmann International Design Award for 1961 on January 4 "for achievement in design education," based on the revolutionary work done under his leadership at the Bauhaus. Accompanying the Award was a crystal symbol designed by Finn Juhl, Danish architect and designer.

The Jury of Award, which met in Zurich last September, was composed of experts in the field of design education: Franco Albini, Italy; Jay Doblin, U.S.; Kaj Franck, Finland; Prince Ludwig von Hessen, Germany; and Iwataro Koike, Japan.

In selecting Walter Gropius, the Jury issued the following statement: "Since the professional practice of design has enjoyed only a brief development in our time, education for this practice is, today, a challenge not yet fully met. Mindful of this, the Jury drew attention to the revolutionary concepts embodied in the Preliminary Course, shaped in the 1920's and 1930's by Walter Gropius and his colleagues at the Bauhaus. These concepts now influence almost every school of design in the world. Moreover, this approach to education through direct experience with the elements of design has expanded into other schools at many levels.

"In the words of Walter Gropius, creator of the Bauhaus, the chief function of the Preliminary Course was 'to liberate the individual by breaking down conventional patterns of thought in order to make way for personal experiences and discoveries which will enable him to see his own potentialities and limitations."

"By presenting the Kaufmann International Design Award 1961 to Walter Gropius the Jury wish to honor a great achievement. The concepts embodied in the Preliminary Course, and now accepted as essential in design schools, have proven their validity: they have opened a direct way to visual understanding and exploration, and to further development in the education of professional designers."

In November Dr. Gropius was presented the Gold Medal of the Royal Society of Arts, called the "Albert Medal," by the Duke of Edinburgh during a reception in Buckingham Palace, London.

Executive Director Buzzell Named C.E.C.

Donald A. Buzzell, Arlington, Va., has been named to fill the newlycreated position of executive director for the Consulting Engineers Council. As executive director, he will assume major responsibility for most of the administrative chores currently handled by the Council's elected officers. Immediate activities will include promotion of C.E.C. membership, establishment and improvement of relations with other trade and professional organizations and liaison with various U.S. Government public works agencies.

In announcing the retention of an executive director, C.E.C. president Harold P. King said, "The employment of Mr. Buzzell is the first step toward the establishment of a permanent C.E.C. headquarters office in the Nation's Capitol. It is expected that transfer of present staff and facilities (from Springfield, Ill.) . . . may be accomplished as early as next summer. In the meantime, Mr. Buzzell shall conduct his C.E.C. duties from a temporary office in the Washington, D.C. area."

A civil engineer graduate of George Washington University, Mr. Buzzell has served as cartographic engineer with the U.S. Coast and Geodetic Survey, structural engineer with the U.S. Corps of Engineers, and as project engineer at St. Belvoir's Engineer Research and Development Laboratory. Since 1958 he was manager of the Heavy Construction Division of the Associated General Contractors of America.

continued on page 28

Rising 813 feet above New York City, the new Chase Manhattan Bank presented unique challenges in maintaining comfortable temperatures. Installation of two Selectographic DataCenters* give completely automated and economical control.

Newest and largest air conditioning system in an office building is Honeywell controlled

Lights that give off 17 million BTUs an hour. 800,000 square feet of windows. 25,000 employees and visitors daily. These are just a few of the problems considered in selecting a control system for the air conditioning of the new Chase Manhattan Bank building. To handle the heat load the building has 9100 tons of cooling capacity. And to control this enormous capacity they chose two Honeywell Selectographic DataCenters. By the simple touch of a button, one man at the DataCenter can: check temperatures at 400 locations; raise or lower temperatures at 200 areas; pinpoint the cause and location of any mechanical trouble; plus indicate and record other important information. To handle this job a conventional control panel would have to be 140 feet long. But, Honeywell engineers have devised a system of miniature schematic drawings on 35-mm. slides. Each DataCenter has 100

such slides, each indicating a different floor or area on a floor. When the operator selects a slide it is projected on a translucent screen. Any adjustment made is for the particular area being shown. This miniaturization allows each entire DataCenter to be only 17 feet long. Precise, economical control and one-man operation make the Honeywell Selectographic DataCenter a wise choice for any size building. For some time, Honeywell has been at work on the modernization and centralization of building control. Some refinements are available now; others are coming out of planning sessions and off the drawing boards. Current capabilities can automate practically every mechanical and electrical building function. The result is that costs for maintenance, supervision and related jobs can be drastically reduced, efficiency greatly increased.

ARCHITECTS: Skidmore, Owings & Merrill MECHANICAL ENGINEER: Jaros, Baum & Bowles MECHANICAL CONTRACTORS: Raisler Corp. Kerby Saunders, Inc., Joint Venture. Two Honeywell Selectographic DataCenters, like the one shown here, are the heart of the air conditioning system in the new Chase Manhattan Bank. They control 19 heat exchangers, 12 secondary water coolers, 51 systems and 60 floors.

LILL

EDETE.

STILL.

SECTION.

INADA

STREET!

IIII

INTEL

ILLIN

SBREEKS.

ACCORDIT ACCORDITATION ACCORDITATICATICATICATICATICATICATICA

TAXES! SPECIE

COMPLEX INCOME.

COMMEN COMMEN

INSTRICT

IBS BUIL

IIII

IIII.

III

IIII

1111

ISSEE!

INTERNAL INC.

CHANNE!

STREE!

INTER S

HIII

JHI!

IIII

IN THE

183391

IN THE REAL

REAL CONSIST

ANNAN ANNAN COURSE FORONT ADDRESS ADDRESS ADDRESS ADDRESS

THERE IS NOT THE TRANSPORT

ICCCCC ALLOSE ANNOLI ANNOLI ANNOLI ANNOLI AN ARRENT ANNALL ARRENT ARRENT ARRENT ARRENT AR

ANONE PERSON ADDRESS ADDRE ANGRAM ANGRAM ANGRAM ANALAN ANGRAM ANG

NEEDER RECORD RECORD RECORD RECORD AUGUST AUGUST AUGUST AUGUST AUGUST AU

ALCONEL RECEIPT AND ADDRESS ADDRES ACTURAL RECEIPT AND ADDRESS AN

ACTUAL ADDRESS AND ADDRESS SHARE

I SUDUEL LUCEUM SEADER

ISTERIA .

IH

1111

1111

LUISE

(III)

III

1111

1111

1111

1111

(EDED)

ENERGY

1888

COLUMN COUNTS

CONTRACTOR OF THE OWNER.

CHERRY COLORS

(EXCEL FOREIL

COLUMN CORDER

CONTRACTOR OF THE PARTY OF THE

CELETI CELET.

SEBUR.

SEBES!

INTER!

ITTE!

INTEL

INT.

IIII

IN THE R

INTER

INNER

INFERI FO

INCOME OF

INTERIO IN

INNUN! ST

ITTEL

101581

IN THE

INTER!


INCOM

INSTRACTOR

SHUBBLE SA

11

ICHER IN THE R.



A "building that takes care of itself" is not a fiction writer's dream: It is a reality that can save enough money in maintenance costs to pay for itself in 3 to 5 years. The automated building is not subject to human error or carelessness. Emergencies are provided for and usually prevented before any kind of damage can occur.

But the saving of maintenance costs are only part of the story." The automated building offers the ultimate in comfort and convenience. Temperature, humidity are constantly monitored to maintain optimal working conditions. Building security and fire alarm systems keep a constant vigil. Clock programming systems turn power on and off for a hundred different functions. Automatic data logging and alarm scanning provide accurate typewritten records for building management. For additional information on building and automation write: Honeywell, Box MB-7-153, Minneapolis 8, Minn.

* Trademark



HONEYWELL INTERNATIONAL Sales and service offices in all principal cities of the world. Manufacturing in the United States, United Kingdom, Canada, Netherlands, Germany, France, Japan.

continued from page 25

U.S. First Model Testing Lab Established at M.I.T.

The first Laboratory for Models Structures Testing in the United States will be established at the Massachusetts Institute of Technology's School of Architecture and Planning. Only three other laboratories of this type exist—in Italy, Spain and Portugal.

The establishment of the model testing laboratory has been made possible through a grant of \$250,000 from the Perini Memorial Foundation, Inc. of Framingham, Mass. to M.I.T.'s \$66 million Second Century Fund. The grant was made in the form of stock by Louis R. Perini, Boston industrial leader, for the foundation in memory of his brother, Charles Perini.

Dr. James R. Killian Jr., Chairman of the M.I.T. Corporation, said the lack of a structural models laboratory in the United States has been a significant omission in research and education in the fields of architecture and structural engineering. "In meeting this need, the Perini Foundation's generous gift will provide students at M.I.T., as well as architects and builders throughout the country, with the facilities they need to increase their understanding of new structural forms."

It was noted by Pietro Belluschi, Dean of the School of Architecture and Planning, that the recent use of model analysis in the Portuguese laboratory has so changed the design of concrete arch dams that fifty per cent less material is now used compared to the designs of a decade ago.

"Sophisticated use by the architect and engineer of steel, reinforced concrete, lightweight alloys, Fero-Cemento, and new fabrication techniques provide them with materials to build structures that were impossible only a few years ago," Dean Belluschi said. "Through experimental stress analysis in the new laboratory, architects and engineers will be able to increase their knowledge of structures."

U.S. Landscape Architects Attend I.F.L.A. Meeting

Official American members of the Grand Council of the International Federation of Landscape Architects at a mid-September annual meeting in Spain were: Professor Hubert B. Owens, University of Georgia, Athens, Ga., honorary secretary; Sidney N. Shurcliff, Boston, Mass., president; and Prentiss French, San Francisco, Calif., Acting Delegate of the American Society of Landscape Architects.

The I.F.L.A. is composed of official representatives from 31 constituent national professional societies of landscape architecture throughout the world.

The meeting, attended by officers and delegates from 23 different nations, saw the unanimous passage of a resolution relative to the regulation of billboards along the highways of the world. Instigated by Professor Owens because, as he said, "I hoped it would assist those delinquent states in the U.S.A. in enacting necessary legislation to comply with the Bureau of Public Roads regulation of standards for outdoor advertising on the new Interstate Highways," the resolution read: "Be it resolved that the I.F.L.A. . . . (1) endorse the preservation, conservation or recreation, of the landscape abutting the highways, autobahns, roads, scenic trails, etc., of the world, and furthermore, (2) encourage all the nations to enact legislation to restrict and regulate all forms of outdoor advertising in all areas traversed by such traffic ways."

Arch. League Forums Find "Architecture in Decline"

New Yorkers are worrying about and discussing the effects of the building boom in their city. The Architectural League of New York and the Museum of Modern Art are sponsoring a series of five forums on "The Building Boom: Architecture in Decline."

Prof. Vincent Scully of Yale's Dept. of Architecture, began the first forum on "The Transformation of Park Avenue" by mourning "The Death of the Street." A street, no less than a building, he said, has a façade. Lever House "cut a hole in the wall which defined the Avenue." The Pan American Building will finish the killing that Lever House started by blocking the view to "visually deny the continuity of the Avenue beyond Grand Central." Other recent buildings, while keeping to the street facade, "have shown us we cannot define a civil space with glass screens

and banks of fluorescent fixtures."

James Felt, chairman of the New York City Planning Commission, felt the open spaces allowed with the new zoning ordinance would give the Avenue new life and interest for the people using it.

Architect Richard Roth of Emery Roth and Sons said, "we create buildings to suit the needs of tenants" and asked, "Why don't we admit we live in a society controlled only by money and the tax structure?"

"How Money Designs the City" was the subject of the second forum. Robert Friedman, a vice president of Uris Brothers, admitted that before the new zoning code, buildings were engineered to fit into the "space envelope" without much thought to esthetics. He said that better buildings were possible now, but there was "no reason to expect inspired architecture." The inside of a routine building is as comfortable as that of the spectacular building, he noted, and most firms prefer the lower rental that results.

"Architecture does a disservice to think of itself as permanent," suggested William Zeckendorf, president of Webb and Knapp, who called beauty one of the few changeless things and a commodity which pays off handsomely.

Chicago architect Harry Weese said our system is working at cross purposes and a third force is needed to fill the vacuum between private enterprise and civic bureaucracy. He suggested that land in urban renewal projects should be kept by the government, not sold over and over again to investors.

Change in a city should occur slowly and naturally, Columbia University Professor Percival Goodman said at a meeting of the New York chapter of the Society of Architectural Historians. Each new building should be planned to fit in with the surrounding buildings. "When we demolish a bad building we should put up a better building or leave the old one stand." It is just to blame the architects for bad projects, he added. "Architects are amiss when they say 'if I didn't do it, someone else would.' They could all go on strike."

Future Architectural League forums will be "The Laws of the Asphalt Jungle," Feb. 8; "The Present Without Past or Future," Mar. 15; and "The Ideal City," Apr. 19.

more news on page 224



nditioned school"...

Michigan junior high provides "extra comfort at a price we could afford" with Herman Nelson unit ventilators

Everyone—faculty, students, the community as a whole — is happy with the new air conditioned East Prairie Junior High School. And who wouldn't be? They have a refreshing year-round thermal environment in a building costing 15% to 20% less than conventional schools in some areas—without sacrifice of beauty or quality.

Herman Nelson unit ventilators provide the year-round thermal environment — air conditioning, ventilation, heating. They offer full refrigeration cooling during the hot months, automat-

ically switch to use of "free" outdoor air when outside temperatures drop. The cost of operating the air conditioning at East Prairie in the hottest months is about the same as that for winter heating—less than \$1 per day per classroom!

Herman Nelson developed the *first* air conditioning unit ventilator, has equipped far more classrooms than any other manufacturer. Take full advantage of this experience when planning your new school. Your Herman Nelson representative will welcome the opportunity of helping you.

Herman Nelson





LOW-COST COMFORT. "We almost had to chase the students outdoors," says Taylor. "They know they are going to school in comfort, and they take a lot of pride in it. Air conditioning has meant extra comfort at a cost we could afford. And the taxpayers are pleased that we were able to build as good a school as this for \$12 a square foot, when they know that other districts are paying \$15 to \$18 for buildings which they don't consider any better." FACT KIT AIDS PLANNING. The Herman Nelson Fact Kit on school air conditioning contains all the latest data on (1) design of air conditioned schools, (2) comparative cost studies, and (3) equipment for school air conditioning. For a free copy, write: School Air Systems Division, American Air Filter Company, Inc., 215 Central Avenue, Louisville, Kentucky.

Your new school's thermal system should provide as many of these important benefits as possible

HERMAN NELSON UNIT VENTILATORS OFFER THEM ALL -AT A COST YOU CAN AFFORD

It's a fact that cooling, *not heating*, is a school's main thermal problem. Extreme overheating is caused by excess heat from students, artificial lighting, and the sun. As a result, school thermal problems are unlike those of any other building. Here are 11 benefits you *need* in a school heating, ventilating, and air conditioning system:

- INDIVIDUAL ROOM THERMAL CON-TROL-Classroom thermal requirements change as education activity varies. Each classroom needs individual thermal "attention" to keep temperatures comfortable at all times. Only a unit ventilator system-such as Herman Nelson offers-can economically provide this room-by-room flexibility.
- VENTILATION COOLING Occupied classrooms can overheat when outdoor temperatures are as low as 8°F. They often need up to 100% outdoor air for cooling. Herman Nelson Unit Ventilators meet this requirement completely and economically.
- GOOD AIR DISTRIBUTION Herman Nelson Unit Ventilators adjust to required classroom temperatures in a matter of seconds. Fresh, new air is diffused to all areas of a classroom in less than 60 seconds.
- 4. VENTILATION FOR AIR FRESHNESS AND ODOR CONTROL—Unit ventilators provide controlled mechanical ventilation using varying mixtures of recirculated room air and outdoor air for maximum air freshness all the time a classroom is occupied. Again, only unit ventilation can meet this need, accurately, on a room-by-room basis.
- 5. RAPID MORNING WARM-UP Substantial fuel savings can be realized by controlling temperatures at a reduced level during the long periods when schools are unoccupied. Herman Nelson Unit Ventilators respond rapidly to needs for heat. The result: shorter morning warm-up time, greater fuel savings.

- 6. COLD WINDOW DOWNDRAFT CONTROL -Every classroom needs an efficient system for controlling cold window downdrafts. The patented Herman Nelson DRAFT|STOP system is the lowest cost, simplest, easiest to install, and the only draft control system completely compatible with year-round thermal control.
- 7. QUICK RESPONSE TO TEMPERATURE CHANGES-Complete changes in the level of classroom occupancy, artificial lighting, and exposure to the sun can take place in a matter of seconds. A school thermal system *must* be designed to adjust to these changes instantly. Remote and central systems cannot meet this need economically.
- 8. QUIET OPERATION Herman Nelson Unit Ventilators solve classroom thermal problems quietly. A new flared fan housing design together with a one-piece, extruded aluminum discharge grille and "modular" fan construction make these units 50% quieter.
- 9. AIR FILTRATION Any system which filters only primary air and recirculates unfiltered room air could endanger student health. Herman Nelson's single filter system efficiently cleans both primary and recirculated air. These filters can be quickly and easily serviced by any school custodian.
- 10. FLEXIBILITY FOR BUILDING ADDI-TIONS-School expansion can be conveniently anticipated with a Herman Nelson Unit Ventilator system by merely sizing piping mains and boiler room equipment to handle the future plans. Many systems require an entirely new equipment room with each expansion.
- LOW-COST OPERATION Herman Nelson motors have *lowest* operating current of any unit ventilator. Save hundreds of dollars yearly in electric bills. Exclusive back draft damper gives up to 50% fuel savings. Result: substantially lower operating costs.



What the Well-Dressed GLASS will wear... New HERRINGBONE Pattern... Sets the Pace for the Smartest Interiors




A linear pattern of jewel-like radiance, the contrasting light and dark stripes and arresting diagonal configuration of HERRINGBONE* combine with perfection of finish as the finest achievement of the rolled glass manufacturer's art. Architects, designers and decorators will discover in its warm, glowing beauty a versatile glass that never loses its individuality and whose charm and freshness lift it out of the ordinary. Recommended for the separation of living areas in the modern home, commercial partitions and wherever else transmitted light should become a vibrant, interesting part of the decorating scheme.



MISSISSIPPI CLASS COMPANY 88 Angelica St. • St. Louis 7, Missouri Distributors in Principal Cities of the United States and Canada

Thick- ness	Approx. Light Transm'n	Weight Unpacked Lbssq. ft.	Maximum Sizes
Va"	84.5%	2.0	48 x 132
7/22"	82.0%	2.8	60 x 132

*Patent Applied For. Free sample on request.



The Dramatic Texture of Fabric . . . The Gleaming Beauty of Glass . . . now artfully combined in







Exceedingly brilliant and sparkling, highly obscure, new Burlap, figured glass by Mississippi has excellent diffusing properties and its functional and decorative applications are limited only by the imagination. Use it lavishly or sparingly and gain light, drama, distinction. Burlap glass is available at your nearby quality glass distributor. Free sample on request.

SISSIP

88 Angelica St. • St. Louis 7, Missouri

NEW YORK . CHICAGO . FULLERTON, CALIFORNIA

COMPA




Thick- ness	Approx. Light Transm'n	Weight Unpacked Lbssq. ft.	Maximum Sizes Untreated	Maximum Sizes G-R 2 Sides	Maximum Sizes G-R 1 Side
1/8"	87.5%	2.0	48 x 132	48 x 132	48 x 132
7/12"	85.9%	2.8	60 x 132	60 x 132	60 x 132

MISSISSIPPI

Recommended primarily for partitions: also shower doors and stalls, and kindred uses

GLASS



Walkways roofed with Alcoa V-Beam: beauty at a bargain!


For good-looking covered walkways at lowest overall cost, specify Alcoa® Aluminum V-Beam Roofing. You save from start to finish!

Standard sheets of Alcoa V-Beam keep material costs way down. Its light weight, even in biggest sizes, speeds assembly and saves on labor. Handsome stucco-patterned natural finish needs no painting. You just put up Alcoa Aluminum V-Beam and forget it.

Save tax dollars. Alcoa Aluminum is the exception to soaring costs of school construction and maintenance. For more information, call your nearest Alcoa sales office, or write: Aluminum Company of America, 1823-A Alcoa Building, Pittsburgh 19, Pa. OWNER: Santa Clara County School District, San Jose, Calif. BUILDING: Eaton Elementary School, Cupertino, Calif. ARCHITECT: Kal H. Porter & Associates, San Jose, Calif. GENERAL CONTRACTOR: Wayne S. Pendergraft, Saratoga, Calif. ALUMINUM SUBCONTRACTOR: The Brookman Company, Inc., San Francisco, Calif.

Entertainment at its Best ... ALCOA PREMIERE with Fred Astaire as Host ... Tuesday Evenings, ABC-TV





■ If it makes sense to locate a laundry on an upper floor, go ahead. Now Troy® offers an optional torsion bar suspension system for washer-extractors that positively eliminates vibration problems . . . positively eliminates the need for a concrete foundation. Any size Troy WX® Washer-Extractor can be installed on any type of floor that has sufficient structural strength to support the loaded machine.

This is a Troy exclusive—and there are other flexible advantages available only with Troy power laundry equipment. And Troy provides you with complete laundry analysis, planning, layout and specifications. Call your Troy representative . . . write directly to Troy . . . see the Troy catalog in Sweet's.



Rudolph Interview

continued from page 12

It is possible to say that one ap proach may be more viable than an other. In classical architecture there are only two or three ways of relating the building to the ground, and should say that these ways cannot be combined. In a less rigid approach such as romanticism there are many more possible relationships, and the can be combined.

It is important that the critic o teacher keep an absolutely open mind. That is the direct opposite o what the practicing architect should do. As an architect I am the most prejudiced person in the world, as a teacher I hope I am as open-minded as possible.

What about the naive student, who comes to the school with a strong interest, but a very weak sense of architectural taste?

We depend mainly upon intelligenc and interest, and, let's face it, we find that it is almost impossible to tell who is going to be a good architect. It is noteworthy the number of architects practicing today who hav never been through the schools. I an not terribly impressed with schools I think they can be helpful, more sfor certain types of people than for others. But they cannot make peopl creative. They can only define the is sues.

I also think it is a valid notion to study with a particular architect against whose work one can measurone's own thinking. I might add tha this is the easiest way in the world to teach, to use one's own work as measure for the student. I could do it in a moment if I wished, but from all I've seen very little seems to comout of schools organized in this way

I think people must be exposed to many points of view. This is perhap disastrous for the untalented, but think a school has to have something for everyone. We don't worry much about the geniuses. They manage to find their own way in any case. personally think it's too bad that the designer becomes a *prima donna*. There are a great many other area which are, I won't say of equal im portance, but very important. This i one of the significant things tha Gropius did that made him such a *continued on page 7*.



NEW

Clean, crisp styling . . . only 3.25 inches deep . . . shielding is framed by a single width of metal. Framed shielding and steel sides are of basket design which hinges from top of housing, eliminating light leaks. A variety of shieldings to meet your specifications. Ask your Smithcraft representative to demonstrate the new 325 Series luminaire or write for Bul. 325.



SMITHCRAFT OF CANADA LTD., MONTREAL



Consulting a linen supplier at the planning stage really paid off for Greenfield-Mills Restaurant!

Linen handling is a major problem in any restaurant. Important savings can be made by carefully planning for it when the restaurant is designed. That's why the architect for Greenfield-Mills called in a linen supplier at the outset to discuss every phase of this operation. In planning linen supply services into the restaurant's facilities and operations, they considered such things as ease of delivery . . . size of storage space . . . accessibility to employees . . . location of dressing rooms . . . collection of soiled linen and many other factors. The result: a step-saving, work-saving layout that pays rich dividends in efficiency every day of operation.

Take advantage of the specialized experience your local linen supplier offers, next time you design a restaurant or are doing plans for a hospital, school or motel. He stands ready to assist you in every way. You'll find his name in the Yellow Pages under "Linen Supply" or "Towel Supply."



Collection of Soiled Linen

FREE BOOKLETS ... tell how to provide for efficient linen supply services in the design of restaurants, schools, hospitals, and motels. Write for the ones you want.



Association of America

and National Cotton Council · 22 West Monroe Street, Chicago 3

THIS KEY WORKS ... UNTIL YOU USE THIS ONE!

Unique New Russwin Construction Key* System offers quick, easy way to insure building security!

No lock cylinders to change! Simply turn a key to introduce permanent key system

One set of keys operates locksets during building construction. Another set is issued after work is completed. *Initial* use of this second set automatically cancels out the first set! No lock cylinders to change. Security is insured with the turn of a key when permanent key system is introduced. The unique Russwin Construction Key System offers the simplest, quickest, most practical way to provide protection and peace of mind for *any* building owner. Have your Russwin hardware consultant demonstrate this remarkable

new development. Or write for details to Russell & Erwin Division, The American Hardware Corporation, New Britain, Connecticut.



*Pat. Appl'd. for



Designed for Architects • Engineers • Contractors

Whatever the architectural specifications, the slimtrim distinctive design of Stripline extruded aluminum slot-type diffusers blends in perfectly with the general decor. Stripline with separate plaster frames and removable cores eliminates screwholes, leaves the decorative surface unmarred.


Stripline is INCONSPICUOUS ... PRACTICAL, can be located anywhere to suit the interior designer's preference...in walls...ceilings...coves...moulds... window sills. Stripline is supplied as a continuous decorative unit, or in sections, to meet any requirements of interior treatment or airflow.

Unlike side wall grilles and air discharge slots, Stripline diffusers incorporate the exclusive Agitair diffusing vanes. These built-in diffusing vanes produce extremely high turbulence and aspiration... achieve rapid temperature equalization...insure the distribution of tempered air unvaried over a predetermined area without any noticeable air motion. In the design of Stripline extrusions, top priority was given to solving the contractors installation problems. These units are now made with removable cores and separate plaster frames for surface or flush installations. An integral part of each diffusing core is the unique coil spring-lock which further facilitates the installation of Stripline when used as a continuous unit or where sections are required. This spring-lock feature locks the unit firmly in place, and eliminates the use of screwholes and screws.

For more information write for technical catalog ES-105

AIR DEVICES INC.

185 MADISON AVENUE • NEW YORK 16, N.Y. BETTER PRODUCTS FOR AIR DISTRIBUTION • AIR CLEANING • AIR EXMANST

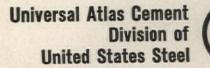


MILLS, PETTICORD & MILLS

Office Building for Remington Rand Division, Sperry Rand Corporation, Washington, D. C. Architects and Engineers: Mills, Petticord & Mills, Washington, D. C. Contractor: Joseph F. Nebel Co., also of Washington, D. C. Concrete Panel Manufacturer: Earley Studio, Inc., Rosslyn, Virginia.

feature precast white concrete facing panels in the facade of this handsome Washington, D. C., office building. Made of ATLAS WHITE portland cement and quartz aggregate, the 4 x 8-foot panels (5 inches thick) use 2-inch surface projections in 2-foot squares to create an interesting pattern. The surface is an exposed aggregate finish. Columns are faced with similar panels, without the projections. All panels are anchored to concrete masonry. □ Today, more architects are discovering the design versatility and construction economy of easily maintained precast concrete. Any desired size, shape, color, texture or pattern can be achieved. Anchoring of panels to any structural frame is fast, simple and trouble-free. □ For specific information on precast white concrete panels, facings and cast stone units, consult your local precast concrete manufacturer. For a comprehensive new 32-page, fully illustrated brochure titled "White Concrete in Archi-

tecture," describing properties and installation details, write Universal Atlas, 100 Park Ave., New York 17, N.Y.

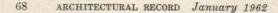


"USS" and "Atlas" are registered trademarks

WF-54

Architects...Builders...Engineers:

How's your air-conditioning I.Q.?



Try this quick quiz and discover the startling advantages of General Electric's new Zoneline '42'



General Electric's Zoneline '42' is an important new approach to air conditioning.



General Electric has solved the noise problem with the new Zoneline '42.'



The new Zoneline '42' is available in a range of capacities equal to any heating or cooling job.



The Zoneline '42' combines easily with any type of heating system.



Like all through-the-wall air conditioners, the new Zoneline '42' is an ugly duckling.



Compared with central systems, the Zoneline '42' is less expensive to install and more economical to maintain.



Tenants enjoy the advantages of individual room control with the Zoneline '42.'

There are many, many more advantages to zonal air conditioning with General Electric's new Zoneline '42.' Superior de-humidification . . . new positive water-disposal system with no moving parts . . . famous General Electric quality and dependability. Why not mail in this coupon and learn more about them?



TRUE. General Electric designed the Zoneline '42' to provide architects, builders and engineers with a complete Zonal air conditioning system that is efficient, economical and aesthetically pleasing. New from the basepan up!

TRUE. The full 42-inch width of the Zoneline with a radically different air-flow system and much greater space inside has significantly reduced noise levels. And General Electric's rotary compressor cuts vibration—and resulting noise—to a minimum.

TRUE. These models offer cooling capacities of 8,000 to 15,000 BTU/Hr. Thermaline '42' heat pumps, for year-round heating and cooling, offer heating and cooling up to 13,500 BTU/Hr. Capacities tested and rated in compliance with NEMA Standards for Room Air Conditioners, Publication No. CN 1.

TRUE. Hot-water baseboard, hot-water convectors, electric baseboard (see the "Professor's" chart) or ceiling electric cable are some of the possibilities. Or specify Thermaline '42' heat pumps or Zoneline '42' units with integral electric resistance elements and controls for year-round heating and cooling.

FALSE. The Zoneline '42' features General Electric's exclusive interior baffle plus accessible controls and a rugged, handsome air-discharge grille. The baffle may be painted, paneled or decorated to harmonize with room décor. Newly styled grilles provide pleasing exterior appearance.

TRUE. Your initial investment is low because there are no costly compressors, chillers, towers or ducts to install, nor is valuable building space required for the heavy equipment. And there's no chance of your entire building's suffering due to failure of a central component.

TRUE. Each tenant can select the exact degree of heating or cooling he prefers. Fresh air, filtered and cool, is available at the flick of a switch. Owners benefit, too—individual rooms or zones may be shut off when unoccupied for greater operating economy.

on General Electric's ne General Electric Co	ompany ner Dept.—Room 104-D
Name	Position
Firm	
Address	
City	ZoneState

floors—in 688 classrooms save school system \$37,262 per year ====

Henrico County, Virginia has specified monolithic Terrazzo floors *throughout* all schools built or planned since 1957. Savings in manpower and materials in floor cleaning and maintenance are exceeding original estimates. Here is a comparison made by Mr. George R. Grubbs, Custodial Supervisor for the school system:

Typical 30-classroom elementary school

Asphalt tile-annual cost of cle	an-
ing and maintenance	\$4,505.00
Terrazzo-annual cost of clean	ing
and maintenance	2,880.00
Annual savings with Terrazzo	\$1,625.00 per school or
	54.16 per classroom

688 classrooms in Henrico's campus-plan schools will be floored with Terrazzo when present construction is completed. Annual savings in maintenance and cleaning total \$37,262.08. At this rate, declares Mr. Grubbs, the higher original installation cost of Terrazzo (20¢ per sq. ft. more than the next best floor) will be justified in just a few years.

These savings are based on cleaning and routine maintenance only. Repairs and replacement are not included. County officials state that in 8 or 10 years, when asphalt tile would have to be replaced, savings with Terrazzo will be sharply increased.

The benefits of Terrazzo have been more than economic. Teachers and students are pleased with floor comfort and beauty—beauty that will never be marred by indentations made by women's spike heels. Skillfully engineered acoustical ceilings keep noise at or below the usual classroom level.

Technical Data Brochure upon request. Field representatives available for consultation. Catalogued in Sweet's

Member Producers' Council

THE NATIONAL TERRAZZO AND MOSAIC ASSOCIATION

503 N.A.D.A. Building, 2000 K. St., N.W., Washington, D.C.



A TROPICAL (and topical) GLANCE AT TERNE . . .

Architects throughout America are rediscovering this time-tested roofing metal, are finding it almost uniquely adapted to the special idiom of contemporary design. For terne allows form and color to become an integral part of the visually significant roof. But while this is its most notable characteristic, terne has various supplemental advantages in relationship to specific environments. As in subtropical and tropical climates, for example, where its reflectivity is such that a white terne roof will absorb less than twenty-five percent of solar heat. And terne is virtually immune to salt-water corrosion, is normally unaffected by winds of hurricane velocity. May we send you the substantiating evidence?

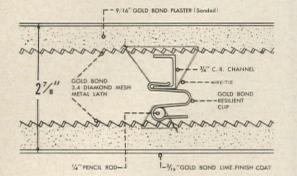


WAIKIKI BEACH CENTER, HONOLULU, HAWAII

Architect: Dennis & Slavsky, AIA General Contractor: Nakakura Construction Company Roofing Contractor: T. Aritia Plumbing & Sheet Metal Company

Follansbee is the world's pioneer producer of seamless terne roofing.

New 2⁷/₈" Resilient Partition clips hours off construction time



hadideladeladel

2 LUFKIN

and gives you a noise-reducing, spacesaving wall with a sound-transmission loss rating of 42 db. It's so simple. First, pencil rod is secured to one side of the $\frac{3}{4}$ " channel studs with resilient clips. Then Gold Bond Diamond Mesh metal lath is wire-tied to the rods and also to the opposite side of the studs. Apply $\frac{9}{16}$ " of sanded plaster to both sides of the lath and finish with a $\frac{1}{16}$ " lime-putty coat.

That's it. You have a partition that saves space, cuts down on noise transmission. And satisfies the most demanding client. Ask your Gold Bond[®] man for a demonstration. (It's worth a few minutes of your time just for the

time it will save you.) If you'd rather, write to National Gypsum Company, Dept. AR-12, Buffalo 13, N. Y.





Interiors by Charles Anna Marsh

For above doors specify four 3' 0" x 8' 0" Colonial

How Float-Away Closet Systems Can Help You Attract and Hold Apartment Tenants

THE SITUATION TODAY: More apartments going up. Competition for tenants keener. Turnover faster. Vacancy rate higher.

THE DANGER POINT: Near when vacancy rate reaches 5%. Any feature in apartment design which would reduce vacancy rates by 1% could solve 20% of this problem.

WHY TENANTS MOVE: Lack of adequate storage and closet space is one of the top reasons. The Float-Away closet system will help attract tenants and keep them.

ADDED SPACE: Float-Away doors permit full-depth shelves and addition of an extra top shelf, thereby increasing usable space by as much as 1/3. And they allow *full* access to closet area.

LOWER COSTS: No door frames necessary. Float-Away doors, used wall-to-wall, and floor-to-ceiling, are installed at about 75¢ a square foot as compared to \$1 or more for the average wall partition.

FLEXIBILITY UNLIMITED: To meet the architect's and builder's problems, Float-Away steel closet door systems are available in *any* height, any width in one inch increments.

BEAUTY AND QUALITY: Float-Away steel closet doors are soundproofed. Prime coated, complete with side trim, tracks and hardware. Guaranteed five years.

For 12 page color brochure with architectural specifications and tracing detail write:

@Registered Trade Mark



For above door specify 6' 0'' x 8' 0" Flush

DOOR COMPAN 1173 Zonolite Road, N. E. Dept. AR-162 Atlanta 6, Georgia

FLOAT-AWAY



Rudolph Interview

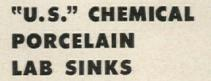
continued from page 62

great teacher; he recognized the importance of areas other than design.

What do you feel about the relationship of formal architectural education to the process of becoming established as an architect?

This is something that has concerned me for a long time. I wonder if you are familiar with the Nieman Fellowships at Harvard which bring journalists back for a year of special studies about ten years after graduation. I have long felt that something like this should be done in architecture. About three to five years after a man graduates is usually the most crucial time. Of course, this has something to do with the licensing requirements in most states.

As you know, we make no attempt to teach what goes on in an office, because such things are much better learned on the spot. I'm surprised at the members of the profession who think we should teach office proce-



THE LAB SINKS WITH Lasting Beauty

Chemical Ceramics Division

"U.S." Sinks . . . in ageless chemical porcelain . . . are available in three attractive colors—cool "surf green," soft "mist gray" and sparkling white.

These sinks represent your most *practical* value, too. They're non-staining... scratch-resistant... of one-piece, seamless construction... as easy to clean as a china dish.

"U.S." Chemical Porcelain laboratory sinks will handle all corrosives safely hot or cold, weak or strong. They're the only sinks with a *Lifetime Guarantee*... backed by America's oldest manufacturer of chemical ceramics. Over one hundred different styles and sizes are available to meet every need.

For complete details, contact your Laboratory Furniture Manufacturer or write direct for free Bulletin L-10.



dure in the schools. I am, however, most interested in the notion of architectural education as a continous process, combining the experience of both the school and the office. This is one reason why I think that a Master Class program is so important.

Do you think that the jury system has a bad influence on the profession, because the architect's school experience tends to make him lean on criticism of a certain sort?

This bothers me, because recently the jury system at Yale has become too much of an exhibition. This has led us to establish a system of post mortems. The jury is held as usual, but any student who wishes can have a private discussion with his critics later. It is unreasonable to think that six weeks of work can be evaluated in ten minutes. At the same time, there are advantages to bringing the student into contact with fresh, outside points of view.

What would you say were the critical problems of modern architecture today?

Many of our problems arise from the automobile. There is a double scale now that has never existed before; a scale for pedestrians and a scale for automobiles, and we have to learn how to make the transition from one to the other. Every European who comes to this country says we ought to get rid of our automobiles. Well, we are not going to get rid of them. I think it is silly not to recognize a situation and deal with it. We should really devote our attention to the larger elements of planning that the automobile brings into being. I think -San Francisco could easily have been far better off with its thruway. It could have been used to divide the city into comprehensible segments. We've been afraid of Chinese Walls for a long time. Well, I'm all for Chinese Walls of a new and valid kind.

Many people are surprised that your various buildings can each be so different from the others, for example, the parking garage and the housing for married graduate students here in New Haven.

This has to do with scale, basically. I think that scale is the least understood and most under-valued aspect *continued on page 84* BELCHER APARTMENTS, SAN FRANCISCO, CALIFORNIA Architect: H. C. Baumann • Engineer: Herb Korner • Contractor: George Belcher (All of San Francisco) • Consulting Structural Engineers: T. Y. Lin & Assoc.—Van Nuys, Calif.

MOTOROLA TRANSISTOR MANUFACTURING PLANT, PHOENIX, ARIZONA Architect: Ed Varney Assoc. • Structural Engineer: Charles Magadini • Contractor: T.G.K. Construction Co. (All of Phoenix, Ariz.)



GAIN EXTRA STORIES IN SAME Building Volume With Prescon



Prescon System of Prestressing Can Add Much Leasable Square Footage

IN SAN FRANCISCO working within a height limit of 105 feet, prestressed concrete construction using the Prescon System allowed *two* additional floors in the Belcher Apartments . . . an increase of about 7,000 square feet . . . over conventional construction.

IN PHOENIX enough extra floor space was gained in the Motorola Transistor plant to include a cafeteria and other employee facilities without increasing total building size. (Space frame area converted to complete second floor housing service, utility equipment, cafeteria, etc.)

Increased need for more useable square footage within a specified building volume is being answered by using the Prescon System of post-tensioning prestressed concrete. Long, slender, shallow joists, with beam bottoms at a common elevation, produce attractive overhead construction. Unless furred space is needed, the underside of the slab can be textured as the finished ceiling, or acoustical tile cemented to it. Column spacing can be expanded and varied to allow large open work spaces of 40 and 50 foot bays.

Great freedom of architectural design and choice of construction method ... poured-in-place, lift slab, or precast ... are additional advantages in using the Prescon System of post-tensioning prestressed concrete. For many other examples of all types of structures using this system, see your Prescon representative.



THE PRESCON CORPORATION

P. O. Box 4186 • Corpus Christi, Texas Albany • Atlanta • Memphis • Dallas • Denver • Los Angeles San Francisco • Seattle MEMBER OF PRESTRESSED CONCRETE INSTITUTE

Sundown at Delicate Arch, Northern Arizona © 1961 C. Hager & Sons Hinge Mfg. Co., St. Louis, Mo.



157

1

FRICTION ... A TOUGH FORCE TO TAME

1

T

Architects: Welton Becket & Associates; Pereira & Luckman; Paul R. Williams

 (\mathbf{D})

FACE

 \bigcirc

D

Hager Ball Bearing Hinges FRICTION-PROOF the new Los Angeles International Airport

Hager has reduced friction in the ball bearing hinge to the lowest minimum in contract hardware history.



EVERYTHING HINGES ON Hager!

C. HAGER & SONS HINGE MANUFACTURING COMPANY, ST. LOUIS 4, MO. HAGER HINGE CANADA, LIMITED, KITCHENER, ONTARIO



Engineer Calls Equipment "BEST ON THE MARKET"

They haven't left a thing out of the new \$5,000,000 Marriott Motor Hotel! Situated on a 10-acre tract just five minutes from downtown Philadelphia, it features 300 handsome guest rooms and suites, three restaurants, a cocktail lounge, barber and beauty shops, gift shop, nine meeting and banquet rooms, patio and pool, car rental service, 500-car parking area and heliport.

Delighted with the performance of Marlo air conditioning equipment in two earlier Marriott Motor Hotels in Washington, D.C., owners again specified Marlo for year-round comfort conditioning in this newest addition to the Marriott chain. Marlo Seazonaire fan coil units and central station units provide quiet, all-season comfort in guest rooms and larger areas. Marriott's engineer described this equipment as "the best on the market".

Architect for the project was William B. Tabler. Write for Marlo "Seazonaire" bulletin describing the many styles of Marlo equipment for practical, low-cost, multi-room air conditioning.



Quality Air Conditioning and Heat Transfer Equipment Since 1925

ST. LOUIS 11, MISSOURI

5.13




This trim can take it! Milcor Metal Base provides the durability and impact resistance of steel at an installed cost competitive with other materials. It's ideal for hospitals, schools, and other public buildings any area where heavy, careless traffic is a constant threat to weaker products. It's easily installed in plaster or masonry walls. The Milcor Interior Metal Trim line also includes window stools, cove moulds, picture moulds, and chair rails. All are now available through building supply dealers. See Sweet's, section 12a/In, or write for catalog 202. LCOR

Milcor Metal Lath and Trim Products AFTAL LATH + CORNER BEADS + CASING BEADS + CHANNELS + STUDS + PARTITION SYSTEMS + ACCESS DOORS + WINDOW STOOLS + METAL BASES

nland Steel Products Company O PT. A-4033 W. BURNHAM ST., MILWAUKEE 1, WISCONSIN

TORE 5, BUFFALO 11, CHICAGO 9, CINCINNATI 25, CLEVELAND 14, DETROIT 2, KANSAS CITY 41, MO., LOS ANGELES 58, NEW YORK 17, ST. LOUIS 10, SAN FRANCISCO 3

Member of the . Steel Family



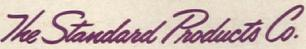




StanLock*

a new name for the best in watertight gaskets

You've known the product for a long time. Under the trade name *In/ock*** it has become the generally recognized leader in its field. Now something new has been added . . . the manufacturing know-how and facilities of The Standard Products Co., world's largest producer of weathertight closures. From this combination of knowledge and skills comes StanLock, new name for the identical product, now made and guaranteed by Standard Products. Complete product and application data are available, as is consultant service. Write for the new StanLock catalog.



STRUCTURAL GASKET DIVISION 2130 W. 110th Street • Cleveland 2, Ohio



*Trade-mark **Registered trade-mark, Inland Manufacturing Division, General Motors Corporation

There's a big difference in Neoprene Structural Gaskets

All neoprene gaskets may *look* alike—but the differences in StanLock represent exclusive and important advantages to the architect, builder, glazier and owner. Here are the reasons:

STANLOCK'S tempered locking strip

... is a separate, specially designed locking section made of harder, higherdensity neoprene than the body of the gasket. While easily locked into the gasket upon installation, it applies *added pressure* at the sealing surfaces, providing a more positive seal where it is needed to prevent infiltration of water, air and dust.

StanLock's time-proven neoprene compounds

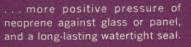
... combine needed strength and relative resilience with maximum weathering properties. The right neoprene formulas, plus close control in compounding, give StanLock gaskets exceptionally long life. They meet the 25-year "actual" and the 50-year "desired" life requirements for structural seals. Hurricane wind tests have proved the resilience of StanLock to provide sufficient cushion, under severe wind loads or shock wave, to prevent glass breakage.

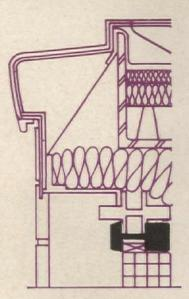
STANLOCK'S versatility permits freedom in design

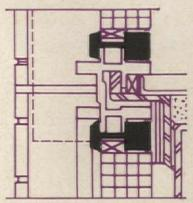
More than 24 different StanLock gasket sections are available from existing tooling. This great variety permits a wide range of curtainwall designs—in horizontal, vertical or grid applications—using glass or panel materials, in any combination with aluminum, steel, concrete or marble. Special sections are still being designed.

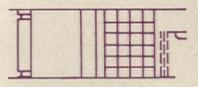
THE **STANLOCK** LOCKING STRIP PRINCIPLE:

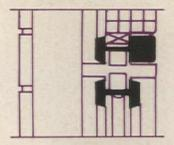
The tempered, harder, specially designed locking strip is locked into position — providing . . .

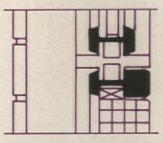


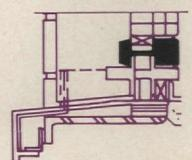













NEW! NEW! NEW! NEW! NEW! NEW!



Sargent & Greenleaf introduces an all-new line of modern, functional exit devices...slim line! Here is contemporary styling, plus S&G traditional quality.



Note that S&G makes only one *quality* of panic exit devices. That's because we believe there is absolutely no place for "second lines" or "companion lines" when it comes to these devices.

The handsome new SLIM LINE series features famous S&G Feather Touch[®] for ease of operation. Another exclusive, Uni-Trim[®] locates trim correctly to assure a cohesive fit. Important too is the fact that S&G allows latch adjustment *after* installation. This saves considerable time and money.

Be sure . . . specify S&G. Write for more information on our complete line of exit devices, door bumpers, holders and stops.



SARGENT & GREENLEAF, INC.

ROCHESTER 21, NEW YORK

Rudolph Interview

continued from page 74

of architecture today. In the garage we tried to establish the architecture of the automobile, and for that we required the scale of the highway. The housing needs to be the exact opposite. Quite consciously the scale is broken down. I could have used a single block very easily; we deliberately determined not to do this. The materials are different because I knew that reinforced concrete would be the most economical material for the garage, and the bearing walls would be the most economical for the housing. Still, the two buildings have some things in common: they both have an appropriate scale, are clear structurally, are concerned with proportion and with light-even if they end up looking very different.

I've heard people who live in the graduate student housing express worry that all the changes in level were unsafe for children.

In Paris the banks of the Seine run un-railed for miles. If something is obviously dangerous, no one, least of all children or animals, is going to be hurt by it. Nine-tenths of the great traditional architecture would be impossible today the way the insurance people, the fire laws, and the building codes are tying us up in knots. The vertical interpenetration of space is practically impossible. Basically, we are anti-visual in this country.

Whereas your approach to architecture is primarily a visual one. I don't apologize for this. It may come as a surprise to you, but it


shouldn't.

I have heard you say that you took the functional part of building design for granted. Isn't this why you can afford to talk in largely visual terms?

Each architectural notion that anyone has must be checked against a purely analytical chart. What bothers me is naïveté and self-delusion. I don't know why this should be, but a great number of the works of architecture that represent important turning points simply do not work as buildings. Of course, no building ever solves all problems. But one expects at least fifty—no, let us say fifty-one per cent—of the problems to be solved.

SEE OUR

CALIFORNIA REDWOOD WAS THE NATURAL CHOICE for the interior of this modern funeral home in Napa, California. Through the imaginative use of CRA Certified Kiln Dried redwood for both paneling and grillework, the architect was able to create an atmosphere of simple dignity, warmth and good taste...at surprisingly moderate cost. Write Dept. A-9 for two new Data Sheets...one on EXTERIOR FINISHES, the other on INTERIOR FINISHES.



All the wonderful warmth of wood is best expressed in redwood.

CALIFORNIA REDWOOD ASSOCIATION + 576 SACRAMENTO STREET + SAN FRANCISCO 11 CRA-TRADEMARKED CERTIFIED KILN DRIED REDWOOD

The California Redwood Association coordinates the research, forest management and consumer service activities of these member mills: UNION LUMBER CO. GEORGIA-PACIFIC CORPORATION • THE PACIFIC LUMBER CO. • WILLITS REDWOOD PRODUCTS CO. • ARCATA REDWOOD CO. • SIMPSON TIMBER CO. Throughout the centuries of Christendom, the church spire and the cross have served as an inspiration and an invitation to worship. Modern forms of architectural design, however, invite religious symbolism to adopt new shapes and still retain its traditional spiritual meaning. Overly has pioneered new fabrication techniques for spires and crosses, artfully combining the symbolic "welcome to worship" with the church's architecture—in effect, crafting an inspiration.

How to craft an inspiration


Creative craftsmanship has been the basis of Overly's 70 years of cooperation with the architect. Overly has pre-fabricated and erected spires and crosses in every State of the Union, each built to precise architectural specifications in order to harmonize with the church architecture. For assistance with your next church or church-related structure, you'll want to talk to Overly—*The Architect's Craftsman*.



Manufacturing Company

Greensburg, Pennsylvania St. Louis 19, Missouri Los Angeles 39, California

For complete references on Christian symbolism, send for the 36-page booklet, "The Cross, A Symbol of Faith," and a 28-page brochure on spires, "Pointing to God."





Crosses and Spires


Three reasons why NATCO VITRITILE was prescribed for the Shreveport, La., Schumpert Memorial Hospital

> RESISTANCE - Walls of the hospital pharmacy are of moisture, hospital pharmacy are of moisture,

hospital pharmacy are of moisture, acid and alkali resistant Vitritile is ideal acid anic glazed of installation ber for this type of installation chemic for this meets all the rigid chemic cause it meets all the inventor set ical resistance requirements

cause it meets all the rigid chem-ical resistance requirements set up by the Facing Tile Institute.

Are you planning a new hospital or an addition to your present structure? If so, we will be glad to give you complete information on our full line of genuine structural clay tile products.



Vitritile comes in three nominal face sizes: 8" x 16" 51/3" x 12" 51/a" x 8" in 2", 4", 6" and 8" thicknesses.


SANITATION In the modern op SALVIA I JUN In the modern of the sanitation Vitritila's assure com vitritila's assure com erating room Vitritule walls assure complete sanitation. Vitritule's assure complete sanitation. Vitritule's ceramic facing is non-porous aceramic doesn't tran Blazed lacing is non-porous and in occasional cleansing with soap or de-tergent and water is all that's nocessary occasional cleansing with soap or de tergent and water is all that's necessary to keen Vitritile completely hydrogen tergent and water is all that's necessary to keep Vitritile completely hygienic.

ATTRACTIVENESS-The emergency lobby is just one area where Vitritile adds restful beauty to the hospital's interior. Vitritile-available in a complete variety of attractive colors-never loses its original "new look" because its colors and finishes are permanently "fired" on each unit under intense heat.

NATCO CORPORATION




General Offices: 327 Fifth Avenue, Pittsburgh 22, Pa. Other Branch Sales Offices: Boston, Chicago, Detroit, Houston, New York, Philadelphia, Pittsburgh, Syracuse, Birmingham, Ala., Brazil, Ind. In Canada: Natco Clay Products Ltd., 55 Eglinton Ave. E., Toronto.



CL E FAIRBANKS ALASKA

NEAR THE ARCTIC CIRCLE 40 B&G BOOSTERS GIVE RESIDENTS INDIVIDUAL TEMPERATURE CONTROL



At Fairbanks, Alaska, tenants in the Anderson Apartments enjoy all the comforts of *radiant Hydro-Flo* heating plus their own choice of temperature. Each apartment is on a separate heating zone and has an individual thermostat to control the operation of a B&G Booster pump. In each circuit, a B&G Flo-Control Valve prevents the possibility of an over-ride in heat.

A 2-pass B&G steam-to-water converter provides hot water for the heating system.

B&G Boosters are designed and built specifically to meet the exacting demands of circulated water heating and cooling systems. Their freedom from maintenance problems as well as quietness of operation explain why B&G Boosters are the preferred pumps.

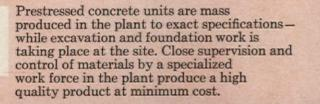
THE BUILDING: Anderson Apartments, Fairbanks, Alaska ARCHITECT: Philleo Engineering Co. HEATING ENGINEER: Fairbanks Plumbing and Heating PLUMBING AND HEATING: Fairbanks Plumbing and Heating GENERAL CONTRACTOR: Kenneth P. Anderson, Contractor



B&G BOOSTER

The B&G Booster is engineered for compactness, silent operation and years of service. It is built by precision manufacturing methods which translate good design into a superior product. Over 3,500,000 have been installed to date. The B&G Flo-Control Valve is so designed that it can be

easily cleaned without removing it from the pipe line.



Plant production is not normally subject to delays due to adverse weather, as often happens to job site operations. Delivery is made as called for by contractors' work schedules.

..... PRESTRESSED CONCRETE combines two basic materials to give you the best of both

For plant-produced, quality controlled prestressed concrete, consult the PCI Active Member nearest you:

ARIZONA Arizona Sand & Rock Co., Prestress Division, Phoenix - United Materials Inc., Phoenix

ARIZONA Artona Sand & Nock Co., Prestress Division, Proteins
 - Prestresset Concrete, Inc., Lakeland - Southerr
 Periascoi - Concrete Condit Company, Davaneria Marietta Company,
Dotan - Della Prestressed Concrete, Inc., Inc., San
 Subary, Data - Della Prestressed Concrete, Inc., Inc., San
 Subary, Data - Della Prestressed Concrete, Inc., Inc., San
 Subary, Data - Della Prestressed Concrete, Inc., Inc., San
 Subary, Data - Della Prestressed Concrete, Inc., Inc., San
 Subary, Data - Della Prestressed Concrete, Inc., Inc., San
 Subary, Data - Della Prestressed Concrete, Inc., Inc., San
 Subary, Data - Della Prestressed Concrete, Inc., Inc., San
 Subary, Data - Della Prestressed Concrete, Inc., Inc., San
 Subary, Data - Della Prestressed Concrete, Inc., Inc., San
 Subary, Data - Della Prestressed Concrete, Inc., Inc., San
 Subary, Data - Della Prestressed
 Concrete, Inc., In

FLORIDA Capitol Prestress Co., Jacksonville - Concrete Structures, Inc., North Miami - Dura-Stress, Inc., Leeburg - Duval Engineering & Constracting Co., Jacksonville - Fondia Prestressor Goncrete Co., Inc., Tampa - Juno Prestressors, Inc., West Palm Beach - Lewis Manufacturing Co., Inc., Miami - Meesing-Memmar Precast Gorp., Hillandole - Prestressed Concrete, Inc., Lakeland - Southern Prestressed Concrete, Persacola - West Coast: Shell Corp., Sansota - R. H. Wight, Inc., Fort Lauderdale

GEORGIA American-Marietta Company, College Park -Structural Concrete, Inc., Powder Springs - Macon Prestressed Co Co., Macon · Leap

IDAHO Gemstone Prestress Co., Idaho Falls • Ready-to-Pour Concrete Co., Idaho Falls

ILLINOIS American-Marietta Company, La Grange - American Prestorete Corp., Plano - Consumers Die, Vulcan Materials Co., Chicago O crest Ocnerete Systems, Lemont - Material Service, Chicago - Midwest Prestressed Concrete Structures, Frankfort Prestressed Concrete Structures, Frankfort

INDIANA American-Marietta Company, Lafayette - Shute Concrete Products, Richmond NOWA A & M Prestress, Clear Lake • Midwest Concrete Industries, West Des Moines • Prestressed Concrete of Iowa, Iowa Falls • C. W.

Niew Co., Waterloo KANSAS Russell Ralph Co., Topeka - Sunflower Prestress, Inc., Salina - United Prestress Co., Wichita

LOUISIANA Belden Concrete Products, Inc., Metairie • Prestre Concrete Products Co., Inc., Mandeville • Mid-State Prestressed Conc

MARYLAND Baltimore Concrete Plank Corp., Baltimore MASSACHUSETTS New England Concrete Pipe Corp., Newton Upper Falls • Northeast Concrete Products, Inc., Plainville • Sam-Vel Concrete Corp., Littleton

MICHIGAN American Prestressed Concrete Inc., Centerline - Lamar Pipe and Tile Company, Div. American-Marietta Company, Grand Rapids Precest Industries, Inc., Kalamazoa - Price Brothers Co., Livonia • Superior Products Co., Detroit

MINNESOTA Cretex Companies, Elk River - Prestressed Concrete Inc., St. Paul - Wells Concrete Products Co., Wells

MISSISSIPPI F.S Prestress, Inc., Hattiesburg • Grenada Concrete Products Co., Grenada • Jackson Ready-Mix Corp., Jackson MISSOURI Carter-Waters Corp., Kansas City • Dexter Ready-Mix Concrete Co., Dexter • Missouri Pres-Crete, Inc., Overland

plant produced

beats tight construction schedules, helps your budget

In almost all instances, units are erected directly from truck to structure without stockpiling or rehandling at the site. Prestressed members fit readily in place to speed erection and shorten total construction time.

Check all these advantages:

LONG SPANS, SHALLOW DEPTHS ... for fewer columns, more usable floor space. High strength produced by prestressing allows the design of well proportioned members of limited depth for given spans.

CUTS CONSTRUCTION TIME - Plant manufacture of prestressed members and site work proceed simultaneously to shorten job schedule.

FINISHED PRODUCT OF PLANT CONTROLLED QUALITY _ A wide range of architectural and structural shapes meeting PCI and AASHO requirements are available at local plants for buildings, bridges and foundations.

FIRE RESISTANT - Tests have proven the high fire-resistant quality of prestressed concrete.

ATTRACTIVE APPEARANCE - FLEXIBLE IN DESIGN - Can take a variety of aesthetically agreeable shapes and bold new designs. Refined prestressed designs result in lighter weight structures.

LOW INSURANCE COST - Durability and fire resistance mean low insurance premiums.

MAINTENANCE-FREE - Requires no painting, little or no waterproofing. Needs no protection from corrosion.

LOW INITIAL COST - Design flexibility, quality plant production and short construction time mean superior structures for less money.

> PRESTRESSED CONCRETE INSTITUTE 205 WEST WACKER DRIVE . CHICAGO 6, ILLINOIS

Gentlemen: Please send me your free report "Prestressed Concrete - Applications and Advantages

ZONE



ADDRESS

CITY

PRESTRESSED CONCRETE INSTITUTE

MONTANA Floyd Pannin & Son Inc. Great Falls NEBRASKA Nebraska Prestressed Concrete Co., Lincoln • Wilson Concrete Co., Omaha

NEW JERSEY Camco Concrete Corp., Vineland NEW MEXICO American-Marietta Company, Albuqueri

NEW YORK American-Marietta Company, New York City - American-Marietta Company, Syracuse - Precrete, Inc., Corona - Principe-Danna, Inc., Long Island City - Raymond International, Inc., New York Usinia, m.e., tong semiconal and the second OHIO American-Marietta Company, Columbus - Concrete Masonev

OREGON Builders Supply Co., Medford + Empire Pre-Stress Concrete of Oregon, Portland + Ross Island Sand & Gravel, Portland

Texas Concrete Co., Victoria • Texas Quarries, Inc., Austin
 Texas Concrete Co., Victoria • Texas Quarries, Inc., Austin
 Texas Concrete Co., Statu Aue Oly
 Torianto Concrete Corp., Una Leavier, Prostassa
 Concrete Corp., Una Leavier, Norma, Victoria • New
 Inc., York • Schuyikiil Products, Inc., Cressona • Turbotville Block Co.,
 Concrete Corp., Raanoke • Alexandria Prestressed, Inc., Austin
 Turbotville

BOUTH DAKOTA Gage Bros. Concrete Products, Sioux Falls

Corp. Byria - Concrete Pipe Co. et Ohio, Cleveland - Marietta Concrete, Dr. American-Marietta Company, Memphis - Knox Concrete Pipeducts, Inc., Knoxville - Nashville Breeko Block Co., Nashville OKLAHOMA Dakley Engineering Co., Tulsa TEXAS Anchor-Wate Co., Houston - Atlas Structural Concrete, El Paso PUERTO PICCO Pacedar Prestaested Reams Com. San Juan TEXAS Anchor Wate Co., Houston - Atlas Structural Concrete, El Paso - Crowe-Guide Prestressed Concrete Co., Amarillo - Span, Inc., Dallas - Texas Concrete Co., Victoria - Texas Quarries, Inc., Austin

WISCONSIN Concrete Research, Inc., Waukesha - Prestressed Concrete Products Corp., Verona - West Allis Concrete Products Co.,

STATE

RI

Crowe Builde Prestressed Concrete Do., Amarillo + Span. Inc., Dallas Toras Concrete Do., Victotia + Teras Quarries, Inc., Mastinbar: Toras Concrete Do., Victotia + Teras Quarries, Inc., Mastinbar: VIRGINIA Concrete Structures, Inc., Richmond - Shockey Bros., Inc., Winchester - Southern Block & Mpe Corp., Northik - Virginia Prestressed Oncrete Data, Quarries, Inc., Richmond - Shockey Bros., Inc., Winchester - Southern Block & Mpe Corp., Northik - Virginia Prestressed Concrete Data, Concrete Ida, Stoneko - Steackey Bros., Inc., Winchester - Southern Block & Mpe Corp., Northik - Virginia Prestressed Concrete Data, Concrete Ida, Burlington - Ryan Builders Crete Lid., Burlington - Pre-Con Lid., Barginton - Ryan Builders Pre-Min: Concrete Rosanch, Inc., Waakesta - Prestressed WitsConnetin Concrete Rosanch, Inc., Waakesta - Prestressed WitsConnetin Concrete Rosanch, Inc., Waakesta - Prestressed Sublice Francon Lid., Montreal - Pressure Pipe Lid., Montreal WitsConneting - Pre-Concetter Didate Lid., Burlieller + J. M. Wright Lid., Northe WitsConnet Products Lid., Konth Bay WitsConnet Products Lid., Montreal WitsConnet Products Lid., Montreal WitsConnet Products Lid., Montreal Pre-Lona Lid., Montreal P

This advertisement aponsored by PCI Active Member

JAMOLITE[®] gains highest honors in college installations





LIGHTWEIGHT JAMOLITE doors open and close easier, help to speed operations, promote safety.



BRIGHT, CLEAN SUR-FACES. Jamolite doors have hard, gleaming surfaces that are easy to clean, easy to keep clean.

EFFICIENT INSULA-TION. 4" of foamed-inplace polyurethane in both cooler and freezer doors. Freezer door (background) has Frostop[®] to prevent icing.





IMPROVES APPEARANCE. Flush-fitting Jamolite doors, available in white and four colors, harmonize with any interior.

• In a number of colleges and institutions all-plastic Jamolite doors are demonstrating outstanding advantages over heavier and thicker wood and metal doors. More and more today, Jamolite is being specified in food service installations for improved appearance, unmatched efficiency, easier mounting. For data write to Jamison Cold Storage Door Co., Hagerstown, Md.



These Three California Community Hospitals Achieve Life Long PERMANENCE & DEPENDABILITY With

Streamline COPPER TUBE AND FITTINGS FOR SUPPLY AND DRAINAGE SYSTEMS



Parkview Memorial Hospital

West Covina Hospital

"... in operation over two years ... the copper drainage system has been entirely trouble-free. We would recommend the use of your system and product in any modern structure."

—Hospital Administrator


In installations that must depend on clog-free, rust-proof, leak-proof, sanitary drainage, Mueller Brass Co. Streamline DWV tube and fittings are the logical choice. When compared with rustable materials, DWV Copper Tube and Fittings are MORE ECONOMICAL to install and will normally OUTLAST THE BUILDING ITSELF.



MADL IN USA TO THE STANDARDS OF MERICAN INDUSTRY

PORT HURON 8, MICHIGAN

FOR THE FIRST TIME! all-season comfort



MODINE HAS EARNED "HIGHEST GRADES" IN SCHOOL COMFORT FOR MORE THAN 30 YEARS!

Modine cabinet unit heaters, convectors and conventional unit heaters have served schools — large and small — for more than three decades. Thousands of schools throughout the country are currently enjoying the economical comfort provided by these units.

for all schools with the

Thadine SCHOOL-VENT[®]

heating · cooling · ventilating unit

always the right classroom climate!

Modine's SCHOOL-VENT makes it *practical...*utilizes a new concept of *air* control that combines high-quality performance with far-reaching operation and maintenance economies.

Unlike other heating and ventilating units, Modine SCHOOL-VENT does not require control valves to modulate the flow of steam or hot water. A single controller automatically regulates the *air* through means of a unique, test-proven, *full-damper* system. There's *no delay* between comfort demand and comfort delivery. Dampers are constantly "alert" to changes in classroom temperature and fresh-air requirements... adjust automatically to maintain the best possible comfort level.

Modine's SCHOOL-VENT heats with hot water or steam... cools with central-source chilled water. Five sizes are available, 500 to 1500 cfm. Modern, distinctive lines make the SCHOOL-VENT a handsome addition to any classroom. And you have a choice of seven attractive colors. Other benefits include push-button lubrication; slide-out filters; studentproof construction; whisper-quiet operation.



HEAT TRANSFER CREATIVE CENTER

Madine

MANUFACTURING COMPANY

SCHOOL-VENT BULLETIN 1261 describes benefits and provides specification data. The coupon will send your copy on its way. For information on other Modine comfort equipment for schools, simply check both boxes in the coupon.

MODINE MANUFACTURING COMPANY 1510 DeKoven Avenue, Racine, Wisconsin

Please send SCHOOL-VENT Bulletin 1261 [; also data on Modine's other school comfort equipment].

Name	
Address	
City	State

WHO LOOKS AT THE ROOF?




The Solomon R. Guggenheim Museum is one of the most interesting architectural innovations in years. Art lovers often look up to admire the *ceiling* of this building ... but no one looks at the *roof*—or *has* to! It's a special Ruberoid roof, expertly built-up with Ruberoid special roofing bitumen.

This weather-tight roof offers the priceless protection a museum must have. On *your* next project, a Ruberoid built-up roof, applied by an approved Ruberoid roofer, will assure similar trouble-free protection. Specify Ruberoid to be sure of the best in built-up roofs! THE SOLOMON R. GUGGENHEIM MUSEUM, NEW YORK, N. Y. Architect: Frank Lloyd Wright Roofing Contractor: United Roofing & Waterproofing Co. Ruberoid Specifications: Asphalt Felt and Special Roofing Bitumen



ARCHITECTURAL RECORD JAN

JANUARY 1962



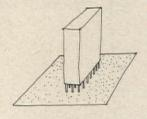
-FOR URBAN REDEVELOPMENT HIGH- AND LOW-RISE COMBINED

BUILDING TYPES STUDY 302 In the text and illustrations that follow, Architect William J Conklin offers three solutions to the problem of combining the desirable charm and urban scale of the low-rise town house with the needed dense coverage and efficiency of the high-rise apartment: 1. The tower in the square; 2. The elevated park; 3. The continuous building.

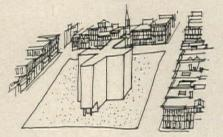
CLOUDS OVER RADIANT CITY

by William J Conklin

THE DREAM OF A GROUND-FREE CITY



DREAM BECOMES LAW



OPEN SPACE IS VACANT SPACE

HISTORY AND USE OF LAWNS



PUBLIC LIVING ROOMS OF OUR CITIES The dream of modern architecture was to free the floor of the city of buildings, to elevate buildings above their old earth-bound nature and let them float. We were to build in the sky. The highrise apartment raised free of the earth was developed specifically for its ground freeing qualities. The floor of our cities was to be free flowing and verdant, unbounded and unobstructed. Corbusier extolled the drama and efficiency of this solution. Open space was good, and the more the better. His prophetic sketches have become the reality of our time. His values—once so radical —have now become codified into laws and regulations.

He proclaimed that one of the chief virtues of the high-rise building was its low coverage, and the *rationale* for pilotis was that they made possible a building with no land coverage. Perhaps the prophet's worst fate is to have his word accepted, but that has happened to Corbu's value system. Public housing officials long ago accepted it: high coverage became a major offense; gold stars were awarded for densities below 15 per cent. New York's new Zoning Ordinance is perhaps the final mathematical codification of such a system of values. The law, in effect, provides penalties and awards for high and low coverage. It holds out extra morsels of floor area for builders who build with low coverage. Pilotis are likewise rewarded with extra bits of floor area. Today, Corbu's visionary cities would pass with all A's. The construction of a new typical brownstone house would be disapproved by FHA. Open space is a *sine qua non*.

Yet when constructed in our cities, this open space beneath and around buildings proves relatively useless and anti-urban. Our public housing projects are massive demonstrations. They are built with none of the art of Corbu, but with all his principles. Their vast lawns are more than open—they are simply vacant, and provide exercise only for the lawn-keepers. The value of the new open space remains largely statistical; its usefulness is slight; and at night, its danger sometimes great.

Lawns were used in our cities very sparingly by our predecessors, and then only to make an important civic statement. The public buildings in most American cities were given grassy settings in open space. The county court house and other civic buildings were surrounded by lawns and trees; but this was clearly understood to be a decorative treatment which was used sparingly for special buildings only. Multiple residential structures were not considered to have a symbolic or monumental role in the city, and hence they were generally handled as part of the continuous city structure, forming the walls of the street spaces. With large areas of open space and lawns, our new free standing apartments attained an awkward and self conscious monumentality. Residential structures were given the setting of a public building; but were unable to fulfill the demands of this setting either architecturally or symbolically.

The public living rooms of our cities have always been formed by containment of open space and this is no longer possible in a city of all free standing buildings. Such public living rooms took many forms, according to local culture and custom. The county court house was a typical American pattern. The squares of London, the piazzas of Italy and the avenues of Paris are European versions. The infinite variety of city spaces which form the public living rooms are the central substance of all cities. If all buildings become free standing and if coverage is considered an evil, then the formation of these enclosed urban spaces is no longer possible, and the cityscape becomes amorphous.


This new, freely flowing space which was formed by the highrise and by the pilotis satisfies the statistical requirements for low coverage, but satisfies few, if any, needs of the residents. So many acres of open space was provided for so many residents, but its usefulness to those residents was slight. Even the most elegant landscaping and the most imaginative street furniture has proven no lure to the residents of the high-rise structures. Without walls, there can be no living rooms.

The suburbs offer a generous supply of open space, with front lawns provided in a futile attempt to give status to that which is properly anonymous, but the most highly valued part of this open space is the back yard. The suburbs offered every resident back yard living; the *res suburbia*. In an attempt to develop residential patterns in the city competitive with the suburb, urban planners and architects turned to patio and town house.

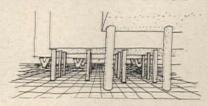
One of the most insistent new themes of city residential planning today is the combination of high and low—the dense and efficient tower related or opposed to the charm of the town house. The lure of this solution is the hope that the multiple storied high-rise structures will solve the tough economic problems of our current renewal program, and that the town houses will give to the project some good down to earth patio living. This hope has been partially realized, but the resulting civic form has usually been ambiguous opposition between the two elements, and the town houses have been an economic burden on the high-rise structures. The problems and possibilities raised by this combination are multiple; go deep into the theory of open space; suggest several new solutions.

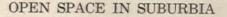
The first and most common answer to the problem of high and low is an additive one. The high-rise structure is designed and planned as a free standing building, open on the ground floor in the by now common fashion. The town houses, grouped into blocks, are added alongside. The low walls which usually project out from the town houses attempt to convert some of the available public space into private space in the form of patios or courtyards, but these private patios are usually only semi-private, and hence only half useful. The incomplete closure of the patios occurs because complete closure would restrict the town house residents' prized view of the public lawn. The town houses, related neither to the high-rise nor to the street, like squatters, float in uncomfortable clusters on the public lawn.

One of the goals of the designers who introduced town houses into high-rise projects was to try to relate the project to the existing city. But American cities are of continuous construction, of predominately low buildings built side by side, dependent upon each other. This low continuous nature, varied and yet of a piece, will remain as the dominant characteristic of our cities. It is this continuous city that we rebuild or add to.



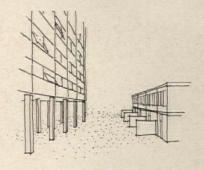
UNCONTAINED SPACE MEANS UNUSED SPACE





CONFLICT OF HIGH AND LOW


TOWN HOUSES CAMP ON THE OPEN LAWNS





CONTINUITY IN THE CITY FABRIC PROJECT PEOPLE NEVER MEET CITY PEOPLE



THREE SUGGESTIONS







Sketches by J. S. Rossant

100 ARCHITECTURAL RECORD January 1962

Free standing buildings introduced into the bulldozed sites of our projects cause a complete rupture—both physical and social —in the fabric of the city. The radical change in scale and in the use of open space between the new free-standing high-rise building and the old city is matched by a discontinuity in the social matrix. Project people never meet or mix with existing people. Where new projects abut old areas of the city, the sidewalks along the old buildings have all the customers. No one, it would seem, wants to walk next to the lawns. Town houses were introduced into projects in an attempt to bridge this gap between new and old, and to restore to the project some of the scale of the old city.

But the space problems created by the high-rise buildings were left untouched, and the town houses continued to camp uncomfortably on the lawn. A new synthesis of high and low is called for. The monumental open space surrounding the freestanding high-rise building must disappear; open space must become more private and usable. The fixed image of the floating building with pilotis and free floating ground space must give way to more complex mergers of high and low. The absurdity of vacant twostory space beneath the high-rise with two-story town houses alongside must be faced. The useless piloti space will disappear.

THE TOWER IN THE SQUARE: The first step toward a reconciliation of high and low is to stack the low buildings in a continuous row to contain and form a private, urban, residential square with high-rise within. Such a residential square has many values. The low units relate to the existing city and give the street space a containing wall. The residential square is bounded and made private; the forms are supplementary to the concept of the whole; the city fabric is unruptured.

THE ELEVATED PARK: Another step is to raise the residential square above street level (refer to Cadman Plaza project). Here, recreation space is not confused with street space since it is raised and made private. The town house roofs are now a park to look upon—not tar and gravel. Street space is defined, contained. The high-rise towers efficiently above the dense and urban base, which contains town houses, shops, parking, etc. elements relating to the street.

THE CONTINUOUS BUILDING: The full logical conversion of fluid and useless open space into usable parcels of private open space would produce a building gradually changing from low to high, allotting to each floor its appropriate portion of the available open space. The old conflict and antagonism between town house and tower now disappears. Such developments could achieve true continuity with the existing city (refer to Two Bridges Project, right page). The edge scale of the continuous structures can differ from the central scale; hence any existing edge scale condition can be matched. Such buildings can be continuous in their horizontal development, as is the nature of the city; discontinuities of free-standing buildings can be reserved for special structures. The ground space of the city can then once again be urban space, controlled and formed by the designer.



RIVERFRONT PROJECT FOR HOUSING AND DOCKS

Two Bridges Urban Renewal Project, New York City; Whittlesey & Conklin, Architects; J. S. Rossant and Jonas Vizbaras, Associates

This project resulted from the combined planning efforts of Bernard G. Walpin of Mutual Housing Sponsors, the architects, the Department of Marine & Aviation, and the Two Bridges Neighborhood Council

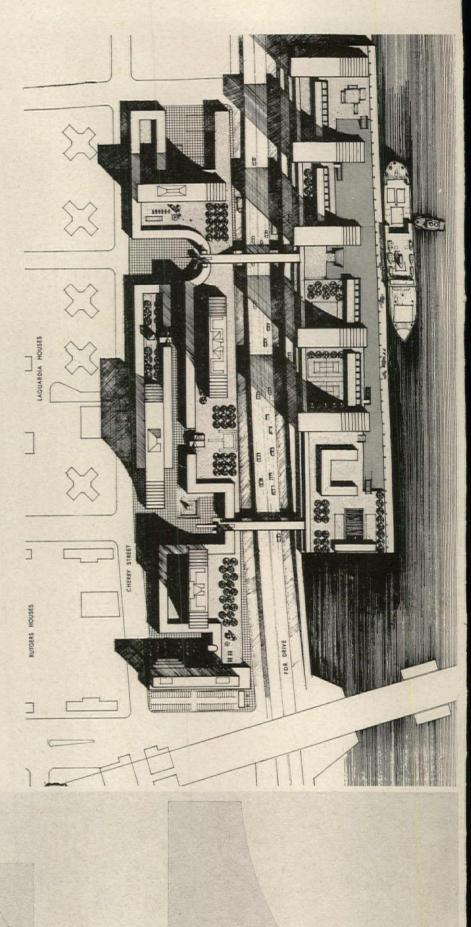
This proposed redevelopment for Manhattan's lower east side lies parallel to and astride the East River Drive (elevated), and combines into one coordinated scheme a proposed renewal housing project on the city side of the drive and new docks on the river side of the drive. By planning the two areas together and utilizing air rights over the docks, the project will provide: housing for approximately 10,000 persons; extensive shopping and commercial facilities; an elementary school; new cargo handling facilities for the Belgian Line; new recreation areas raised above street level; space for trucking, warehousing, etc. Pedestrian bridges will cross the drive to connect the two parts of the project at an upper level; parking, trucking, docks, etc. will lie below the recreation and housing levels.

Both high- and low-rise units will be provided, with several hundred units in 5-story, split-level maisonettes duplicating the scale of the older parts of the existing city nearby. The public squares, as shown above, are designed to capture something of the color and life of the old lower east side.

Two Bridges Project, New York City

The plan and section explain how the twopart project works, and how three levels differentiate housing and recreation, the East River Drive, and the lower level street, trucking, dock area. The "edge" of the project next to the city is composed of 5-story maisonette and store units, entered at a split level from the elevated terrace. The 5-story units form the continuous strip that breaks in and out to form a series of public town squares against the city, serving to integrate the old east side and the new project visually at pedestrian level.

Trucking, warehousing, parking, and dock facilities are entered from South Street, beneath the East River Drive, and are carefully separated from pedestrian and residential areas. Their roofs will carry the gardens and recreation terrace above. Eight acres of lower level area are for Belgian American Line loading, cargo, handling, and storage; two levels for parking. The recreation area above the docks will include a waterfront promenade, connected by pedestrian bridges to the public squares across the drive




SPE

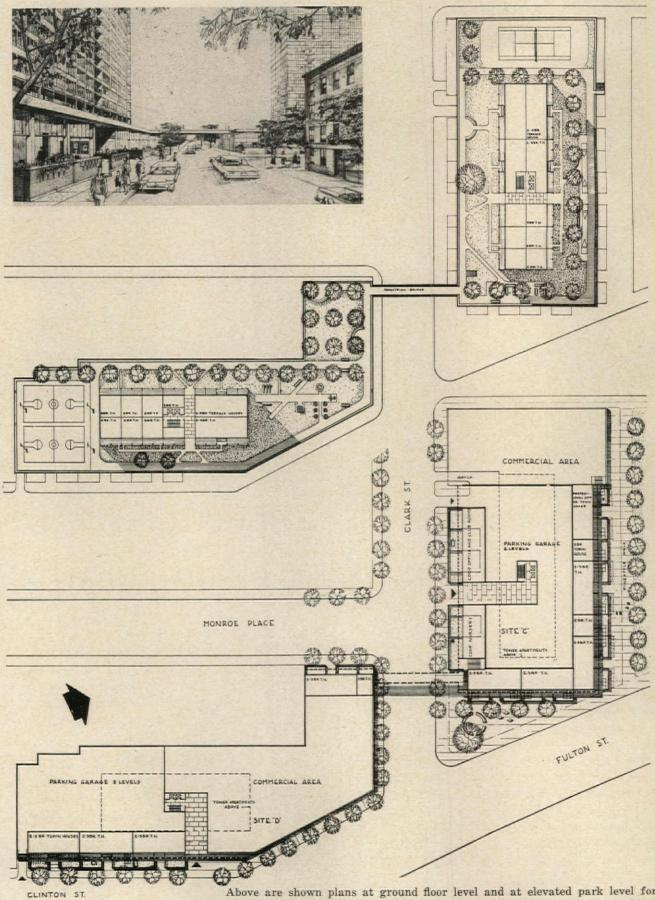


BROOKLYN PROJECT FEATURES AN ELEVATED PARK


The design for this project features an elevated park (or recreation terrace) for residents, raised 20 ft above street level for privacy. The park will be built on the roof of a two-story base composed of town houses, stores, and parking garages, which covers nearly the entire project area. These elements will form an effective wall for the street spaces, and define them in a manner appropriate to the scale and character of the adjacent Brooklyn Heights area. The site is related to the new Civic Center and to a fine residential section; is located only 5 minutes from the Wall Street area, or 20 minutes from midtown Manhattan.

About 40 town houses will be provided, as well as a variety of apartments in the 22-story towers, as the first stage of the project is completed. Duplex terrace houses with small private yards will occupy the base of the high-rise units and make up their lower two stories at the level of the park. Cadman Plaza Redevelopment Project, Brooklyn, New York; M. Milton Glass and Whittlesey & Conklin, Architects and Planners; Max Mishkin, Sponsor; Adson Builders and Taylor International Corp., Builders; Mutual Housing Sponsors, Consultants






Cadman Plaza Redevelopment, Brooklyn, New York Above are shown plans at ground floor level and at elevated park level for that portion of the project to be built as a cooperative with FHA backing. Note how the two-story town houses and commercial spaces create an effective "wall" for the street space, of a scale and character appropriate to Brooklyn Heights, which is made up of brownstones, town houses, and occasional shops. Thus the project, although it includes high-rise apartments, will have an "edge" treatment that joins it gracefully to the existing city




REDEVELOPMENT DESIGN WITH MAN-MADE "HILLS"

This interesting and unusual design captures some of the picturesque charm of a steeply sloping Mediterranean village by means of a series of man-made "hills." The concept stemmed from the wish to devote the land to people rather than cars. This led to the idea of tower apartments rising from multilevel parking garages, the sloping exterior of which is given over to six levels of terrace apartments. Outside steps climb from street to roof at frequent intervals, with landings at apartment entrances, which can also be reached by elevators. Cars are conveniently parked adjacent to one's dwelling.

Seven towers rise from the "hills" to provide necessary population density, and offer a variety of apartments with cross-ventilation and a two-way view. The solution packs low-rise units together in such concentration that a 50-50 ratio of high and low-rise dwellings is commercially feasible for the site. The triple land use—for garages, terrace apartments, and towers—leaves a large portion of the site free for recreation and gardens. Proposed Design for Ocean Park Towers, Santa Monica, California; Perini—Santa Monica Associates, Redeveloper; DeMars & Reay, Associated Architects; Pietro Belluschi and Charles Eames, Special Consultants; Stefan J. Medwadowski, Structural Engineer; Alexander Boome, Mechanical Engineer; Sasaki, Walker & Associates, Landscape Architects

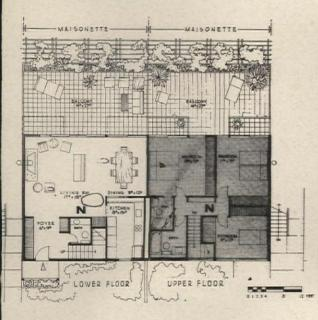






Ocean Park Towers, Santa Monica, Cal.


Unusual flexibility in size and type of apartment, as well as notable accessibility between car and living unit, is possible with the "hill" concept. By projecting a unit beyond the normal building line, one or two bedrooms can be added to a basic unit, or the projecting unit can be arranged as a two-story maisonette (see plans). Maisonettes on garage roofs are similar, except that their location and outlook give them added prestige value.

All car storage is in the "hills," and arranged for direct access for residents of both tower and terrace apartments. Tower residents use an elevator near their parking space; terrace residents park at the level of their apartment and walk through a fireproof passage to their dwelling











DIAMOND HEIGHTS, RED ROCK COMPETITION WINNER

Red Rock Hill, Diamond Heights Redevelopment, San Francisco; San Francisco Redevelopment Agency, Sponsor; Peninsula Apartments, Developer; B. Clyde Cohen and James K. Levorsen, Architects; H. J. Brunnier, Structural Engineer; Keller & Gannon, Mechanical & Electrical Engineers; Eckbo, Dean & Williams, Landscape Architects





Chosen from four finalists in a national competition, this design for 960 residential units on 22 acres on the crest of Red Rock Hill in San Francisco was selected by the low bid developers for the site. They anticipate spending 20 million for construction, in addition to the $41/_2$ million land cost. Building is expected


Of interest is the unique method of trying to set the architectural character for an urban area-conceived and carried out by the San Francisco Redevelopment Agency. First step was to set up (with AIA help) a national competition, which drew 90 entries. A jury of three architects, a developer, and an economist selected ten schemes, from which the Agency chose four that they "would be pleased to have built." The architects for these four were then interviewed and their designs discussed by the various developers, who could then choose the scheme they liked best as the basis for their property bid. Tentative selection of architectural scheme had to accompany the bid; final selection of design was to be settled at a fixed date about six weeks later. The developer will be required to employ the architects of

to start in the spring.

the selected design.



GROPIUS DESIGNS GIANT BERLIN REDEVELOPMENT



Apartments

Gehag Redevelopment, West Berlin The Architects Collaborative International Ltd., Architects Walter Gropius, Benjamin Thompson, In charge; H. Morse Payne Jr., Associate Richard Homer, A. A. Tappe, Assistants Wils Ebert, Berlin, Associated Architect

This large redevelopment—comprising 16,400 dwellings for 44,000 persons—will have, in the words of architect Walter Gropius, "three town centers, one somewhat larger than the other two, serving the whole area of 650 acres. The West Berlin site is the last comprehensive piece of land, mainly farming, which is to be built over in one stroke.

"The entire settlement will be free of smoke, since it will be heated from a central plant. At our suggestion the 4-story walk-up units have now been replaced by 3-story blocks. Working drawings are at present being developed in Berlin; actual construction will start this coming spring. The buildings will be designed not only by TAC, but also by several German architects and by the GEHAG. The GEHAG is an old non-profit organization for housing which has built thousands of units since World War I."

The 638 buildings that make up the new town will be interrelated to surrounding communities through common parks, schools, and commercial facilities located in the perimeter of the new project. A 54acre public green along the U-bahn, which runs through the site, will give visual order to the design and provide an activity center offering a large variety of attractions for young and old. The housing units—grouped for neighborhood identity—include units of from one to $4\frac{1}{2}$ rooms.



Neighborhood residential court



Residential parking areas




Two-story dwelling units



Left, 8-story "ring" apartment; above, small housing crescent

Gehag Redevelopment, West Berlin

Civic square in the principal town center



Pedestrian way approaching the principal town center



Neighborhood way with small shops



Joseph W. Molitor

DESIGNING AGAINST OBSOLESCENCE


Flexible and Expansible Mechanical and Electrical Services Dictate Form in Two Industrial Plants by Yamasaki

1. CBS Electronics*


* Land, building and certain inventories were purchased this fall from CBS Electronics by the Raytheon Company

LOCATION: Lowell, Massachusetts ARCHITECTS: Minoru Yamasaki and Associates STRUCTURAL ENGINEERS: Ammann & Whitney LANDSCAPE ARCHITECTS: Eichstedt-Johnson Associates GENERAL CONTRACTOR: Lilly Construction Co. Electronics manufacturing procedures are continually changing to keep pace with advances in the field. Maximum flexibility, therefore, was stressed as the key to this new plant. To make possible the constant revision of production facilities as new and improved production methods are devised and developed, an unusual two level building was designed. In the plant area, the lower level houses utilities which service manufacturing in the upper level. Punchout access holes for utility servicing are provided in a grid pattern in the floor of the upper level as indicated in the perspective study on page 115. Changes in the layout of manufacturing and the related servicing of utilities can be accomplished readily and easily. Manufacturing can continue while changes in utility piping are going on in the lower level. The manufacturing floor is free of construction and maintenance operations and is only affected during the short time that final utility connections are completed. With proper timing, manufacturing procedures can be changed without any of the delays normally associated with demolition. erection, piping and testing procedures.


The basic contract cost of the building which comprises 2,284,109 cubic ft was \$2,249,000.



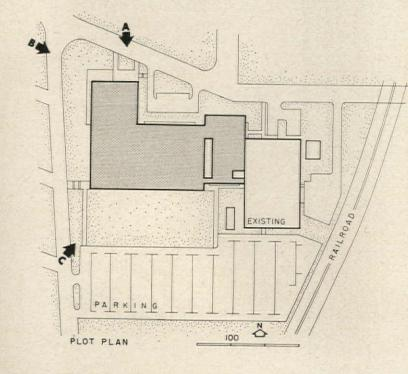
View from point A showing office wing with recessed main entrance



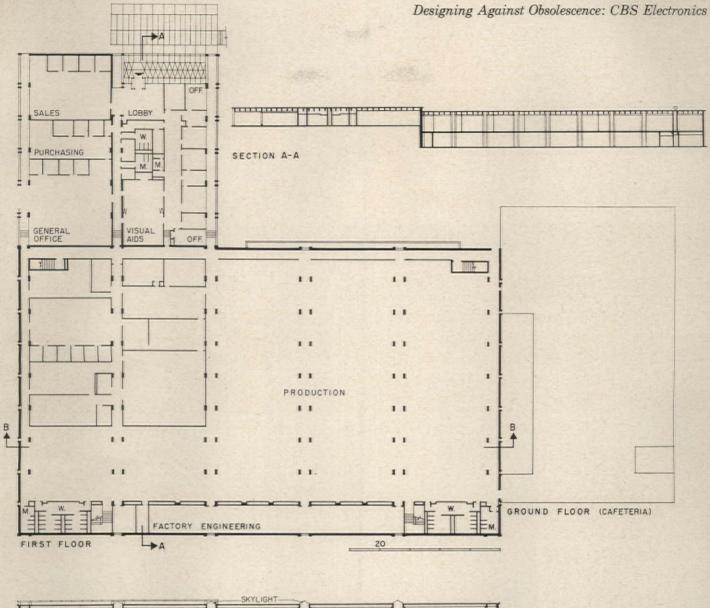
View from point B toward sun screen of hollow tiles shielding office glazing. Two level plant is beyond




View from point C toward plant. Windows occur at ends of skylit corridors defined by double column rows



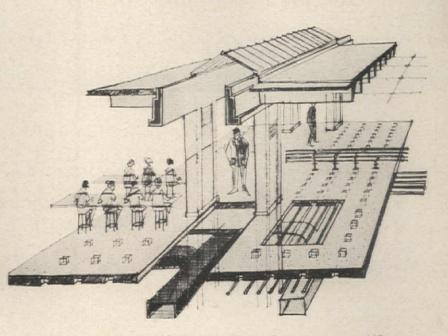
Columns are split to provide a 24 in. duct shaft to accommodate all mechanical and electrical lines, as shown in photograph and perspective rendering on opposite page. Supply and return air is circulated through grilles located on the face of the split columns. The ceiling of precast tees is thereby kept free of ductwork, permitting the concave recesses formed by the tees to act as reflectors for the continuous fluorescent fixtures placed between each tee. The 8 in. structural slab floor is perforated by a series of 4 in. by 6 in. by 6 in. styrene foam inserts located within a grid through which process piping lines are brought up from the utility space below to each production bench as required. The grid permits the production operation to be shifted or revised with a minimum of lost time




T		PRODUCTION			
F		UTILITY			F
SE	CTION B-B				



photographs by Joseph W. Molitor




Designing Against Obsolescence: CBS Electronics



In plant area windows occur at opposite ends of rows of split columns spanned by skylights. Mechanical and electrical lines located within split columns are concealed by inset panels painted a darker shade than the structural members to better articulate the basic structural and mechanical concept of the building. Note how well the supply or return air grilles integrate as part of this expression of structure and equipment





photographs by Joseph W. Molitor

In the reception room, top photo, a luminous ceiling is suspended below the structural tees. In the general office areas, middle photo, as well as in the plant proper these precast concrete tees are exposed and painted, emphasizing their shape and esthetic values. The precast prestressed concrete system was chosen for its cleanliness, very necessary to this manufacturing process, its fireproof quality and its light reflective qualities. The lighting over the work areas is artificial, to produce an absolutely controlled amount, also required by the characteristics of electronics manufacturing. Lighting in the cafeteria is incandescent, bottom photo, and alternate concave spaces formed by the roof tees are filled with acoustic tile



Joseph W. Molitor

Designing Against Obsolescence

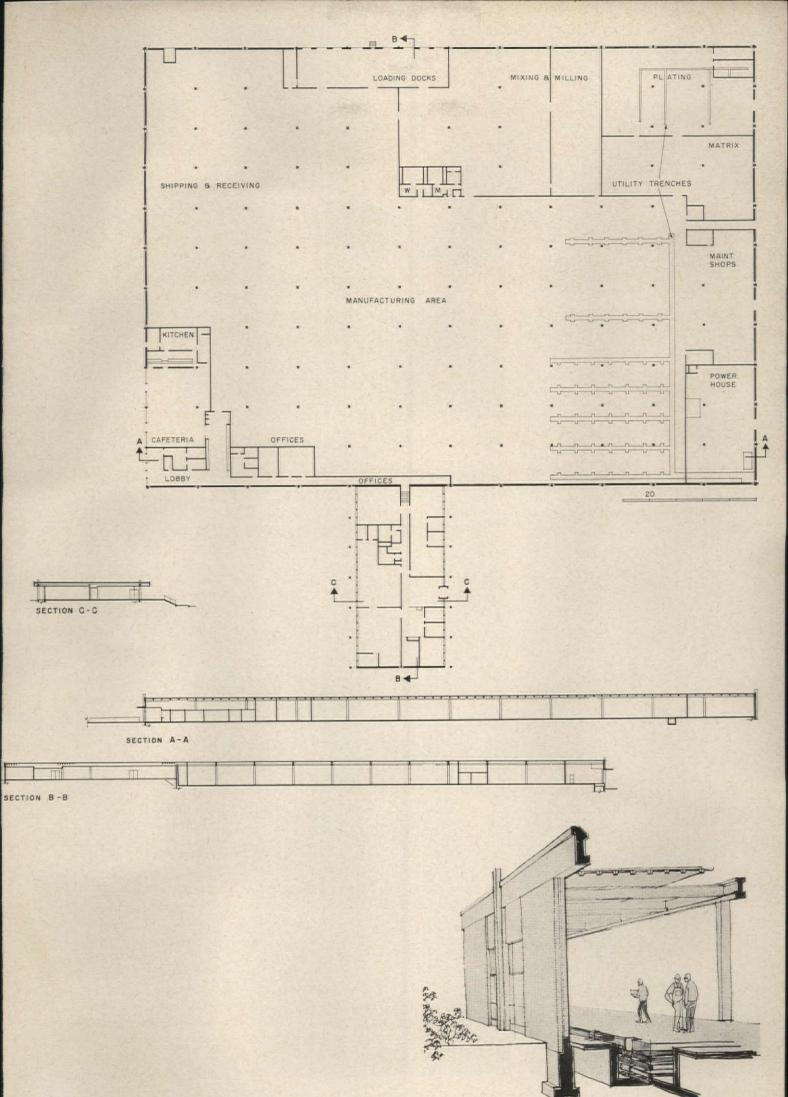
2. Columbia Records

OWNER: Columbia Broadcasting Systems, Inc. LOCATION: Pitman, New Jersey ARCHITECTS: Minoru Yamasaki and Associates, Inc. STRUCTURAL ENGINEERS: Ammann & Whitney LANDSCAPE ARCHITECTS: Eichstedt-Johnson Associates GENERAL CONTRACTOR: Irwin & Leighton, Inc.


The design criteria for this phonograph record manufacturing plant stressed maximum flexibility and a minimum of spatial obstructions. Maintenance had to be made simple. These requirements were necessary to accommodate the constantly changing manufacturing techniques in a process which receives continuous review and scrutiny for improving methods of manufacturing and quality control. Yamasaki and his associates have designed this plant so that changes in manufacturing methods, flow of materials and quality control procedures can be made easily and with little interference with production. The manufacturing process is centered around a compression and ejection moulding press area which is served by a unique system of underfloor trenches containing process piping concealed below the operating floor, but easily accessible for service.

The building is constructed of precast structural elements, including columns, purlins, girders and roof decking. Flexibility is featured in the arrangement of roof girders, joists and precast panels. There is a $2\frac{1}{2}$ in. opening between points of contact of joists and roof panels so that hanging equipment of any nature may be easily installed. (See isometric rendering on opposite page.) Since materials handling at this plant is primarily by overhead conveyers, the ease of hanging equipment lends itself to great flexibility of plant operation.


Materials used in the plant construction result in a minimum maintenance requirement.



Designing Against Obsolescence: Columbia Records Manufacturing Plant



The basic structural elements of the building, the sculptured precast columns and spandrels, are expressed and emphasized by narrow vertical fenestration which also frames and accents the pink sand finish brick panels



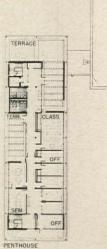
Photographs by Ezra Stoller

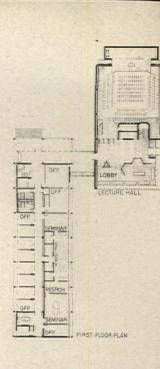
A New Manner at Brandeis

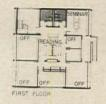
The new Social Science Center by The Architects Collaborative is one of Brandeis University's latest acquisitions for its thriving collection of contemporary American architectural styles NAME: Social Science Center (Lemberg Hall, Brown Hall, Schwartz Lecture Hall) OWNER: Brandeis University LOCATION: Waltham, Massachusetts ARCHITECTS: The Architects Collaborative; partner-in-charge, Benjamin Thompson; job captain (office), Terry Rankine; job captain (field), W. Lawrence Garvin STRUCTURAL ENGINEERS: Simpson, Gumpertz and Heger MECHANICAL ENGINEERS: Reardon and Turner ELECTRICAL ENGINEERS: Thompson Engineering ACOUSTICAL ENGINEERS: Bolt, Beranek and Newman CONTRACTOR: G. B. H. Macomber Company

A high order of architectural striving prevails at Brandeis University, a new institution which acquired its land as recently as 1946. For the past thirteen years five of America's leading architectural firms have been executing individual commissions on this rocky New England campus, each in its own way. Overall control of the character of the campus architecture begins and ends with the master plan prepared by Harrison and Abramovitz (superseding one by Saarinen who completed two separate building groups according to his own master scheme). The Harrison and Abramovitz master plan established the location of each building group planned for the university. Separate design assertions within this controlled framework, produced by such diverse firms as Eero Saarinen and Associates. Harrison and Abramovitz, Shepley Bulfinch Richardson and Abbott, Hugh Stubbins and Associates and The Architects Collaborative result in a campus which every architect should visit if he has a chance. For here in one steeply sloping, rugged spot, where continuity was originally attempted and discontinuity prevails, the visitor gets a highly condensed survey of some of the best American campus architecture and can see at once how abruptly its character keeps changing (sometimes quite arbitrarily in the work of the same office) within a period as short as thirteen years.

The latest and in some ways the most interesting work at Brandeis is by The Architects Collaborative. The two building groups by TAC, the Social Science Center shown on these pages and the Academic Quadrangle have singular authority. Architect Benjamin Thompson, partner-in-charge of the two building groups uses simple and familiar means for the Social Science Center; a reinforced concrete and steel frame with the concrete structural system exposed and its surfaces bushhammered, rose colored waterstruck brick walls with the brick exposed on the interior as well as the exterior, and a roof of prestressed tees also expressed in the interior where possible. The use of brick which looks handmade, the bushhammering which brings out the pebbles in the aggregate carefully selected for their color range, the use of quarry tile for floors with the soft difference in color and shape of each tile, and other subtle choices in a building carefully conceived in human scale, are part of Thompson's wish to express in a direct way the hand of man rather than the cold precision of the machine.













Lemberg Hall, the two story element in the foreground was designed for nursery studies. Brown Hall, the four story unit contains class and seminar rooms. Beyond is the Schwartz Lecture Hall

Entrance to Schwartz Lecture Hall lobby at right





Left: Schwartz Lecture Hall lobby. Screen is terra cotta. Roof is of prestressed concrete tees, reinforced concrete frame is expressed on the interior as well as the exterior as is the brick. Floor is quarry tile. Right: Schwartz Lecture Hall and Brown Hall exteriors. Wide concrete band which serves as a parapet at the penthouse level of Brown Hall is visually separated from the structural frame by long narrow slots. Opening at the rear of the lecture hall is a secondary exit, the main entrance to Brown Hall is shown. Each of the three building elements is deliberately articulated as a separate entity with its own major entrance carefully removed from the other entrances. This is in partial deference to the wish of each of the three donors of the Social Science Center to have a distinct, self contained realization of their contribution. This problem of separate expression has been compounded in other building groups at Brandeis where as many as six donors have each desired an individual architectural entity within a single complex. Part of the success of the Social Science Center may be attributed to the fact that there were only three donors





Above: lecture hall can be converted by removal of seats to a large conference room. *Below*: pattern on end wall of Schwartz Lecture Hall is created by forward projecting bricks



"Architects are now being called upon by Federal and local government, as well as by private owners, to assist not only in the design of fallout shelters for private and community use, but their location as well . . . In our opinion, the architects of the nation should be prepared to participate vigorously in a program which may prove to be vital to our survival."

> Philip Will, Jr., FAIA, President The American Institute of Architects

DESIGN FOR SURVIVAL

Most of the land area of the United States would be outside the limits of blast or heat effects of any nuclear attack within the scope of present military estimates. Design for survival, then, for a large per cent of the civilian population, is primarily against the longer lasting, more feared, less understood effects of radioactive fallout. The radioactive effects of nuclear explosions cover wide and unpredictable areas. But they can be contained.

Imagine a ground cover of dust that glows. It glows with invisible X-rays to which all known materials are in some degree translucent. Like the X-rays used in medical diagnosis and therapy, the rays from nuclear fallout, called gamma rays, penetrate and affect living tissue. They are dangerous; but like the rays of therapy they can be understood, shielded against, in fact turned off when the generating source decays or is washed away. They do not induce radioactivity. They do not contaminate in any way materials through which they pass. They can kill, by ionization, individual cells that absorb too much of their energy; but the body can repair that damage, as it does sunburn, if the dose rate is small enough. The design of shelters against radioactive fallout is based on a few simple facts.

(1) The sources of rays that must be stopped are grains of rather coarse dust lying on planes, like the surfaces upon which snow might fall.

(2) Any barrier against this radiation is effective in proportion to its weight per unit area.

(3) Gamma ray intensity diminishes, like the intensity of visible light, as the inverse square of the distance between source and irradiated object.

(4) Radioactivity of fallout dust decreases at a predictable rate with time.

(5) Shelter space can provide for human needs on an austerity basis but with definite minimum requirements.

Object of the design is to use both mass shielding and distance to reduce gamma ray intensity to a level tolerable by humans in a space that can be occupied continuously for days, or even weeks, until the radioactivity outside is no longer a hazard. Architects will be further challenged to integrate that space with a variety of normal, peacetime uses and at maximum, responsible economy.

Some of the massive technology associated with defense against nuclear attack is covered in a separate article following page 12 in this issue. For those who wish to study the subject in depth, the available literature is extensive. The Office of Civil Defense, Department of Defense, The Atomic Energy Commission, The Office of Technical Services of the Department of Commerce, both Washington and local offices of these bureaus as well as city and state civil defense offices and public libraries throughout the nation are obvious sources. Some of the particular publications available are credited in this issue. Our aim in these few pages is to summarize some of the basic approaches architects and engineers can bring to bear. The lines by Philip Will, Jr., are from an October, 1961 AIA bulletin announcing a series of two-week fallout shelter analysis courses for architects and engineers to be conducted by OCD through the spring of 1962 at ten colleges across the nation. Information about these courses can be obtained from OCD Washing ton or regional directors offices or from AIA at 1735 New York Ave., Washington 6, D. C.

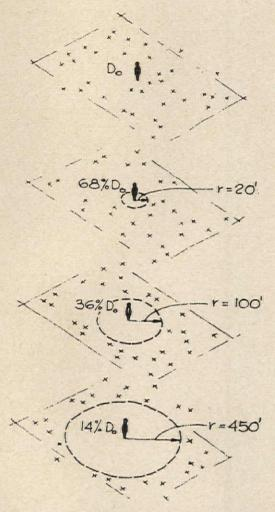
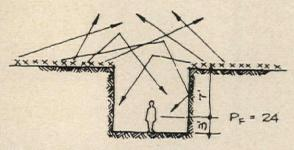


FIG. 1. Reduction of gamma ray exposure on a man standing in an infinite plane of fallout with various cleared areas surrounding him. (From Planning Atomic Shelters: A Guide Book for Architects and Engineers, The Pennsylvania State University Press, \$10)



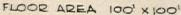


FIG. 2. Protection factor, P_t, obtained in a simple hole in the ground. A few rays striking atoms in air change direction and may enter the hole as so-called sky shine. Protection factor is the ratio of dose rate at the position shown at top of Fig. 1 to the rate at the shelter position. (Source, same as Fig. 1)

FIG. 3. Fallout on slanted roof is assumed horizontal at ceiling height. (From Fallout Shelter Survey: Guide for Architects and Engineers, OCDM publication, NP-10-2)

have been recorded intensively; and data pertaining to blast, fire, and radiation protection of buildings are voluminous. It seems reasonable, however, for the architect to view first the limits of civilian feasibility rather than military specialty and to approach his problem with two simplifying assumptions: (1) that his shelter will remain intact, and (2) that fallout build-up and decay will follow a predictable, once-through pattern. This will allow him to design, not a "bomb shelter," but a gamma-shielded space for living for a certain time. **RADIATION SOURCE**

Description of the radiation source as rather coarse dust on plane surfaces implies the following effects on shelter design:

The five "simple" facts listed on the previous page conceal an extensive and well documented technology. The effects of nuclear explosion, both physical and biological,

(1) The geometry of shielding is to shade selected reference (dose) points in a space made of translucent materials against rays that behave much like light emitted from substantially horizontal, flat surfaces. The dose is measured in roentgens, similar in concept to lumens or watts, and the dose rate is in r/hr. Figures 1 and 2 show that a man in the open could reduce his exposure considerably by simply moving to a dust-free area or jumping into a hole in the ground. In buildings, the situation is better shown in Figs. 3 and 4. The solid angle calculations determining the protection factor (ratio of outside to shielded intensity) at a given dose point are covered in the OCD publication, Design and Review of Structures for Protection from Fallout Gamma Radiation.

(2) The rather heavy particles of fallout against which shielding is required range in size from silt to medium sand. This means they can be filtered rather easily out of shelter supply air. It also limits the distance they are likely to travel from the immediate blast area. See Table 1. Substantially all the early fallout will have reached the ground within 36 hours of the explosion. At a given location, however, duration of the dust shower may be from two to several hours.

BARRIERS AGAINST GAMMA RAYS

The building you are in right now is a fallout shelter. All building materials stop some gamma rays. Architects and engineers are active in a current, nationwide survey of existing buildings to determine how effective they are as shelter and how best they might be brought up to acceptable protection standards. (See also page S-12 in this issue.)

Architects will be called upon to evaluate the shielding

TABLE	1-PARTICLES	OF EARLY	FALLOUT

Size	Diameter, microns	Fall velocity,* fpm	Fall time,* hours	Travel distance,* miles
Silt (dust)	50	40	34	Over 300
Very fine sand	100	160	8	120
Fine sand	200	640	2	30
Medium sand	400	2500	1/2	Under 10

*Approximated by Stokes Law under standard atmospheric conditions and Approximated by Stokes Law under standard atmospheric conditions and assuming spherical particles, specific gravity 2.65, uni-directional wind 15 mph, initial altitude of particle 80,000 ft and no turbulence in atmosphere. For sand size particles, the Stokes Law underestimates fall time. For ex-ample, the fall time for medium sand might be closer to $1\frac{1}{2}$ hours than $\frac{1}{2}$ hour. (From OCD publication, Design and Review of Structures for Pro-tection from Fallout Gamma Radiation)

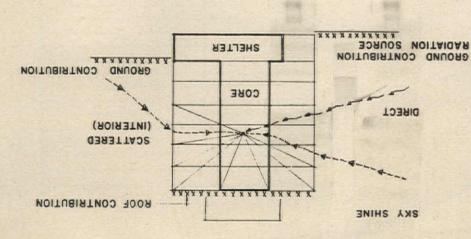


FIG. 4. Elements of dose calculation at a sheltered point in a high-rise building. (From Planning and Engineering Phases of Shelter Construction in a Typical High-Rise Building, New York State Office Building No. 5, a report by Consoer, White & Hersey, Defense Engineering Consultants, Washington, D. C.) ants, Washington, D. C.)

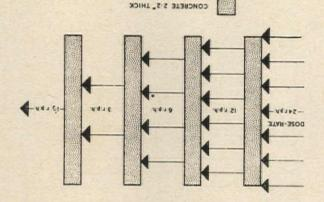


FIG. 5. Thickness of concrete required to reduce dose rate 50 per cent, about 27 pst. Effect of a series of such halfvalue layers. Reduction is measured at interior surface, eliminating distance factor. (Same source as Table 2)

> effects of various kinds of walls and roots. These effects are related to the thickness and density of the material. A factor called mass thickness, the pounds per aquare foot of wall material, is a measure of the barrier effect. Any barrier with a mass thickness of about 27 psf will reduce fallout gamma ray intensity by a factor of about two. Effect of a series of these so-called half-value thick-

> Direction of a series of check and Table 2 gives half value thicknesses is shown in Fig. 5. Table 2 gives half value thicknesses for various materials and Table 3 shows weights of some common building materials. Fig. 6 shows the barrier effect of certain wall sections. A more complete table of mass thicknesses is in the OCD publication, Fallout Shelter mass thicknesses is in the OCD publication. Fallout Shelter some sections.

> The so-called attenuation factor (2 in a half value layer) is useful in determining the protection contributed by interior partitions at various intervals between the outside wall and internal core of a building. It is somewhat different from the so-called reduction factor, reciprocal and distance as well as the angle of incidence of the rays. Reduction factors are useful because they can be added in determining the protection factor afforded against gamma rays from various locations.

MAIEKIALS	SHIELDING	10	THICKNESSES	AMEDE	JIWU-7	TTOMI

Prom a British publicat	ion, Nuclear Weapons, Ma	A of Civil Defense. V	loV
Earth	8	3.3	
Brickwork	01	2.8	
Concrete	15	2.2	
leet2	41	2.0	
A State of State of State	ber inch thickness	səyəui	
Material	Ib per sq foot	thickness,	
	Slab density	Half value	

1, Pamphlet 1, available from British Info. Services or H. M. Stationery Office.

TABLE 3-WEIGHTS OF SOME COMMON BUILDING MATERIALS

Corrugo	pate	stee	us I	2194				* .*.		22		•••		2-3	"	"	11	11
Cound	pate	asp	otse	uao :	uəu	eys .	staa	*)*	•	(). (• •	* *,		3/18	"	"	"	"
Slates		• •	• • •	•		• •	•••	* *	*		***	•••		8	"	"	"	,,
seliT	*	• •	• • •	•	••			•••				• •	41.	81-	"	"	"	"
poom			• • •	"	.11		,,	• •				• •	•	4	,11	"	"	"
Plaster	•		-	"				••	•		• •	•••	•	8	"	"	"	"
wolloh	slit			.11				• •	1711	1		••	•	8	"	"	"	,,
Reinfor	p pag	ouc	919	"	"		"			13	• •	• •		15	"	"	"	"
Stone	•		0.674	"	"		"					•••	•	15		"		"
Brickwo	· או			bet	·ui	141	ssaux	• •		(4)	• •		•	01	91	ber	bs	++

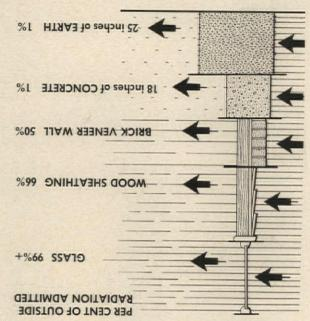
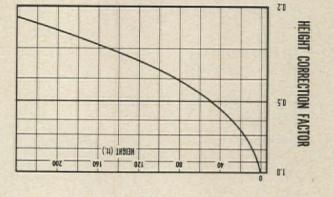


FIG. 6. Barrier effect of various wall sections. (From Survival in a Nuclear Attack, New York State Civil Defense Commission)

PROTECTION FACTOR AT INNER CORE

	0001	B
	05	COLUMN AND
	06	Solicitation and a second
	III	
	110	CONTRACTOR OF
	1756	The state of the s
The second second second second	071	States and the
	0 † I	
	071	
	091	1
	1091	
A COMPANY OF THE OWNER	1091	A CARGE STORE
	500	Contractor of the
	500	and the second
	500	
NOT SHUESTER SH	500	and the second
And the state of the	500	
Review Income and the	II SZ II	
	09	
	OL	

(noissimmo) & Haines distributed by the New York State Civil Defense Public Administration by Voorhees, Walker, Smith, Smith Against Radio Active Fallout, Report to the Institute of safest above ground. (From Shelter Designs for Protection Note that washing roof immediately would make top floor tection on upper floors, but roof fallout affects top floor. rise office building. Distance effect of height increases pro-FIG. 7. Typical protection factors at inner core of high-



(noitbibbs Radiation) Design and Review of Structures for Protection From Fall-(Adapted from same source as Fig. 7 and OCD manual, FIG. 8. The reduction factors for height variations.

THE EFFECT OF DISTANCE

about 38 per cent of the dose at a reference point 3 ft hour at a point 100 ft above a contaminated plain will be shown in Fig. 8. Note that the dose rate in roentgens per si says are a sin the sir through which rays pass is of attenuation by distance, by incident angle, and by very contribution affects the lower floors. The combined effect the protection factor of the top floors, while the ground contribution of rays from fallout on the root diminishes and central core in a high rise building. See Fig. 7. The effect of increasing the protection factor of upper floors square of the distance from a source has the practical The fact that gamma ray intensity falls off as the inverse

shelter location. Fig. 9. This has an obvious relation to building shape and will be about 50 per cent of the source dose, according to is if you are 50 ft away from a radiation source your dose that can be approximately applied in any direction. That tection factor of 2.6. The height factor is a distance effect 100 ft above fallout, height alone would contribute a proabove that plain. In other words, at an unshielded point

DECLINE OF FALLOUT RADIOACTIVITY

mass and cost of the structure. protection factor might be for a given building, hence the It affects the architect's judgment as to what a reasonable hence the space requirements for living and storage. (2) ter design: (1) It establishes the duration of occupancy, rapidly and predictably has two important effects on shel-The fact that the radioactivity of early fallout declines

.VJIEnsj -ni sbistuo batseque on expected outside inagainst the feasibility of achieving that rate with a reaengineer weighs the probable dose rate at a given position ter.) For purposes of design, however, the architectr/hr activity are recommended equipment for each shelto be carried by individuals and a rate meter to spot-check personal dose really is. (A fountain-pen-size dosimeter a'lsubivibni na tadw flet nas retemisob a bellas tnem lar shelter during actual fallout exposure, only an instruabout 200 r in a period of three to six days. In a particuremains below the so-called "short term sick dose" or sure that his accumulated exposure in total roentgens weeks or any other abitrary period. He needs only to be owt to beired betrupted period of two It is not true that everyone must stay within the best

lations are within the rationale of calculated risk. than other architectural computations, and that the specuassurance that the complications are no more formidable speculative. And it is. But an example may give some This procedure may seem complicated and somewhat

ured one hour after the explosion. fallout will have dropped to about 27% of a value measto the area in three hours. By that time, potency of the tuollal wind velocity of 15 mph will bring fallout show that your structure will be virtually intact. A de-Facts Sheet on Nuclear Weapons, 34 mimeographed pages) used. OCD publications (a good simplified one is K-12-b, from a target on which a 10 megaton weapon might be Suppose the building under consideration is 45 miles

persist for a very long time at low level. Progress of decay is progressively slower so that the residual hazard may 10 r/hr in 49 hours, and so on. The decay rate, however, after blast, it will decay to 100 r/hr in seven hours, to hours of its life. If the dose rate is 1000 r/hr one hour Radiation decay is extremely rapid during the first few

: SWOILOT 25 21

1.0	sdfnom 2.5
1	5 meeks
5	skop, Z
01	5 qala
50	l day
19	10 ponts
001	2 yonus
071	2 ponts
510	3 hours
430	2 hours
0001	J hour
DOSE RATE, R/HR	TIME AFTER BLAST

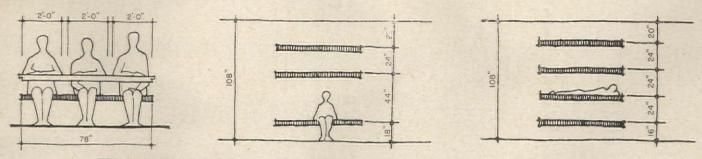


FIG. 9. Suggested minimum space requirements for eating and sleeping in fallout shelters. Dimensions are based on U. S. Navy research and experience. (Same source as Fig. 1)

These factors, divided by 1000, can be applied to any blast-plus-1-hour value. Actual 1-hour values will vary widely from a few hundred to several thousand r/hr depending on bomb size, detonation point, wind pattern, etc. OCD manuals seem to imply that 1000 r/hr is a reasonable design assumption for this value. If we assume for our example, as some authorities have done for particular cases, that a 1-hr value of 2000 r/hr is conservative, the following conclusions can be applied to our shelter design:

(1) Occupants will have three hours before fallout starts in which to either travel to other shelter or take prearranged emergency action preparing peacetime space in the building for shelter occupancy.

(2) The fallout shower, or buildup, will take two to four hours to completion, and maximum intensity will probably occur about two hours after it starts. This puts maximum outside dose rate at a decayed value for blastplus-five hours, that is 14 per cent of 2000 r/hr, or 280 r/hr. A protection factor of 100, then, would bring the maximum initial sheltered dose rate down to 2.8 r/hr, which in turn would continue to decrease starting at the blast-plus-five decay rate.

(3) A simple means of estimating total accrued dose on a person remaining indefinitely in an exposure starting at a given intensity is the so-called "FIT forever" rule stating that *Five* times beginning exposure *Intensity* in r/hr times *Time* in hours after blast at which exposure begins equals total exposure "forever." In our example, this works out to 5 times 2.8 times 5 equals 70 r. Our 100factor shelter, then, is more than adequate—and would be even if it were in the one-hour-from blast zone where inside intensity would start at 20 r/hr and "forever" dose would be 5 times 20 times 1 equals 100 r.

(4) A little arithmetic would show that in two days a much lighter shelter would be adequate. Soon after that, short excursions outside would be safe if there were provision for dust-off or wash-off decontamination before reentering the shelter. In two weeks, people could move about normally with proper dosimeter surveillance.

HUMAN NEEDS IN SHELTER

There is general agreement on the austerity limits of shelter space and equipment. Many of these limits are derived from naval and military experience. Architects should remember, however, that they are in fact low limits related only to economy and feasibility of the design. They are not prerequisites for the sheltering function. You would be just as well sheltered from fallout in the lower rotunda of New York's Grand Central Station as you would in your concrete mop closet at home; probably better. Nevertheless, it is useful to know what these austerity limits are and how long they are likely to be endured. Here are some of the published criteria:

Time to enter shelter: 1 hr per 15 miles from blast before fallout arrives (downwind, 15 mph wind).

Duration of occupancy: 2 weeks until day-long freedom; 2 days continuous in maximum shielding area; these judgments can be modified by actual dose.

Floor area per occupant: 15 sq ft gross includes columns, fixed equipment and storage; 10 sq ft net; 8 sq ft for short term seating in high protection core, see Table 4. All these require mechanical ventilation.

Ceiling height: 7 ft for walking areas; 9 ft for tiered bunk sleeping (see sketches above); 5 ft for seated adult; 4 ft for crawl-in.

Ventilation: 3 cfm per occupant minimum for CO_2 control; more as needed to keep effective temperature below 85F; less as permitted by large space volume.

Air intake: Baffled and/or down facing, sized for low velocity to avoid dust intake.

Filtration: Dry fiber, furnace-type sufficient; should be shielded from shelter space.

Food: 1500 to 2000 calories per day per person; about 4 cu ft per person for 2 weeks; 2 cu ft if dry rations stored. Water: 7 gallons per person per two weeks; 1 cu ft equals 7.48 gal; need not be gamma shielded; must be dust free; any covered sanitary storage will do including roof tanks, risers, service mains, wells, etc.; provide gravity feed to or canned storage in shelter.

Light: 2 to 5 foot candles; electric to conserve O₂ and avoid CO.

Power: Battery standby for lights and instruments; generator standby for lights, fans, hot plates, heating, etc.; roughly 25 kw per 100 people, but size to actual load.

Sanitation: One flush type and/or chemical toilet per 50 to 70 occupants plus normal facilities in adjacent, lighter shelter; see source of Table 4 and design example, next page.

TABLE 4-FACTORS FOR SHELTER CAPACITY PLANNING

Activity	Floor space required sq ft	Remarks
Sleeping in cots	30	Includes aisle space
Sleeping in double bunks	15	Includes aisle space
Sleeping in triple bunks	10	Includes aisle space
Sitting	8	Includes aisle space
Storage	2	Includes space for
Fixed equipment	As required	food, bunks, etc.

From OCD publications, NP-10-2, Fallout Shelter Surveys: Guide for Architects and Engineers

DESIGN FOR SHELTER IN A TYPICAL OFFICE BUILDING

Excerpts from a 54-page report on the planning and engineering phases of shelter construction in New York State Office Building No. 5, Campus Site, Albany, New York, prepared by Consoer, White & Hersey, Defense Engineering Consultants, Washington, D. C., for New York State Authorities¹

Early in 1959, the New York State Architects Office issued a report which pointed out that the architecture characteristic of the State's new buildings offered very little protection against fallout or other effects of nuclear weapons. A subsequent directive from the Governor's office was to include fallout shelter facilities in future state buildings. This was based in part on the premise that as a national average 77 per cent of the total population would be threatened by fallout and only 23 per cent by blast.

At this time preliminary plans for Building 5 were officially completed. The structure is 385 ft 5 in. by 86 ft 11 in. in plan with 6 stories, plus a ground floor and penthouse. It has exterior glazed walls, except for vertical brick and tile panels at the ends. The frame is structural steel with steel deck and concrete floor construction. The ground floor is exposed on the south elevation, whereas the grade line is at the first floor on the north elevation.

The two prime considerations in selecting the general shelter areas were (1) spaces with inherent protection, and (2) spaces with normal functional usage that would not decrease in efficiency when shelter requirements were satisfied.

The ground floor would not be adaptable as a shelter area. First, it was only partially below ground. Second, it did not lend itself to dual use as both work space and shelter because it had been set apart for machinery, mail, and stock rooms.

Despite the predominance of glass windows and structural glass spandrels, it was felt that a shelter could be built behind the solid end walls to extend the full height of the building. The initial design for the core shelter in Building 5 resulted from this premise. The architect placed a conference room, lavatories, toilets, rest rooms, and stairways at the far ends of each floor. The area so allocated comprised 28 ft by 72 ft, or 2016 sq ft at each end of each floor.

The principal source of guidance at the inception of the shelter design project was a directive from the President to heads of all federal departments on the incorporation of fallout shelters in future federal buildings. The minimum protection factor indicated in that directive was 1000, and general requirements included extraordinary plumbing and decontamination facilities. Ventilation was tantamount to air conditioning. Minimum thicknesses of 20 in. of concrete overhead and 26 in. on walls were prescribed. Also all openings were to be closed by blocking to provide the same effective mass thicknesses as the walls themselves.

These requirements contributed appreciably to the high cost of the initial shelter design. Now, OCD policies have changed as have those of New York State. The most significant recommendation in a New York report was a minimum protection factor of 100. Subsequent design for Building 5 took full advantage of the cost reductions made possible by this lower minimum.

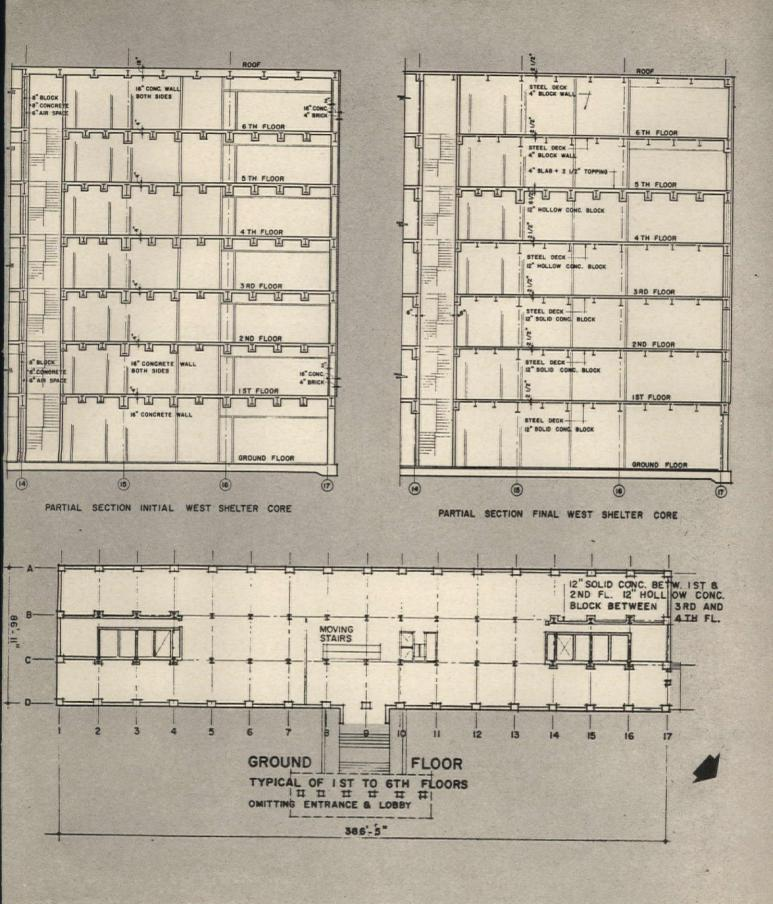
Stay-time was analyzed with respect to the expected decay characteristics of average fallout fission products. As a result, a 2-day continuous occupancy was established as the stay-time design criterion at maximum shelter, rather than the 2 weeks previously considered. Thus a number of problems were greatly simplified. It should be kept in mind, however, that after two days it would be safe for the occupants to leave the shelter but not the building. Hence, design criteria relating to food, water, and fuel were projected for a two-week period. It was further assumed that the people in the building who were within one hour's walking distance of their homes, half the people normally occupying Building 5, would be able to reach home, and the design guidance policy should be for 1400 people, 50 per cent of the normal occupancy of the building.

In the pre-shelter design the area eventually utilized for shelter purposes was partially enclosed by light 4 in. hollow block interior partitions and the heavy exterior end wall of 4 in. brick and two thicknesses of 8 in. hollow block.

In the initial shelter designs based on criteria of the pre-1959 federal directive, the roof slab was increased to an 18 in. concrete slab while the floor slabs were 4 in. concrete slabs. The interior walls were designed as 1 ft 4 in. thicknesses of concrete with tile or plaster facing in certain areas on each side. The exterior walls were designed as 1 ft 4 in. of concrete with $4\frac{1}{2}$ in. brick or tile facing on the outside and with tile on the inside.

Sliding doors of 5 in. concrete for the entrance into the core shelter were set in the interior end wall between 8 in. concrete walls and 8 in. concrete block walls. The protection factor in the initial shelter design at the various floor levels was in the range of 200 to 300. The structural elements of the beam and girder framing system within the shelter core had to be increased several inches in depth and about 20 per cent in weight to carry the heavier shield walls. Weight of columns was increased approximately 33 per cent in the core areas, with corresponding increases in footings and foundations. Added cost was estimated at \$245,000, about \$142 per occupant.

¹Acknowledgement is made to Frank W. Farrell, N. Y. director of civil defense; Carl W. Larson, state architect; Charles S. Kawecki, chief architect; Eugene L. Halsey Jr., and Albert S. Toma of the New York State Architects Office, and Werner Weber of the New York State Civil Defense Office for their assistance and support toward accomplishment of the project. The building is now under construction

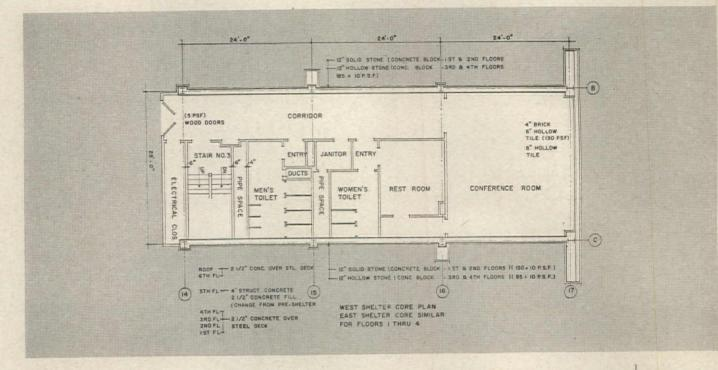


PLANNING ASSUMPTIONS AND DESIGN CRITERIA

- Protection factor, 100
- Number of occupants, 1400 inactive
- Continuous duration in shelter, 2 days
- Continuous duration in building, 2 weeks
- Space per occupant, 9 sq ft
- Food intake daily per occupant, 2,000 calories of dry-type rations
- Food storage space per occupant for 2 week period, 2 cu ft
- Sleeping accommodations, 3-tiered bunks for 50 per cent of shelter

occupants

- Minimum egress per shelter, 2 separate openings
- Lighting intensity in shelter, 2 foot candles
- Ventilation, 3 cfm fresh air per occupant
- Pressurization inside shelter, slight positive
- Filtration effectivness, ability to trap dust
- Water storage per occupant, 7 gallons
- Number of occupants per emergency portable toilet, 50



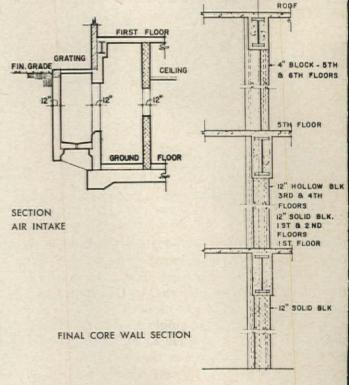
In the final shelter design, twelve-inch hollow stone concrete block walls were used to provide barrier protection for the shelters on the third and fourth floors. Twelve inch solid stone concrete block walls were used to provide the protection on the ground floor, where concrete foundation walls did not occur, and on the first and second floors. No shelters were provided on the fifth and sixth floors. The fifth floor was made heavier by using a 4-in. concrete slab under the $2\frac{1}{2}$ -in. concrete topping. This increased the thicknesses above the fourth story ceiling to a total of $11\frac{1}{2}$ in. of concrete as roof protection.

Considerable attention was devoted to designing for higher live loads than would be required in normal space occupancy. These changes in walls and floors made the weight of the floor framing essentially the same as the pre-shelter plans, except as additional strength became necessary under the block walls on the first to fourth floors, and for support of the thicker slab on the fifth floor. The increase in weight of the columns occurs only below the fifth floor and is of the order of 20 per cent over the pre-shelter design. The final shelter design provided a protection factor of at least 100 within general shelter areas. Total added cost was \$42,000, about \$30 per occupant.

SHELTER EQUIPMENT AND PROVISIONS

One 40 kw diesel generator and a two-week supply of fuel were placed in each end of the building. A storage room 20 ft by 18 ft was provided on the ground floor for bunks, food, radio equipment, medical supplies, etc. For emergency use one marine-type toilet per 50 occupants was provided.

The principal source of water is the city's water supply. Should water from this source become contaminated, the large capacity elevated water tank on the Campus Site would be used.



The ventilation system for conventional day-to-day use would be available for use during shelter occupancy with provision for transferring to emergency power. A horizontal grated opening at ground level at each end of the north side of the building was provided for air intake. It was assumed that any heavy fallout particles would drop to the bottom of the pit at this point. Air would then move through two right angle turns, and a filter would remove the smaller particles with the air moving at normal flow.

Architect Speaks to Manufacturer



By Philip Will, Jr., F.A.I.A. President, American Institute of Architects

PRODUCTS FOR THE BUILDING INDUSTRY

Any resemblance between the author and an expert on product design and marketing is purely coincidental. What I have to say, therefore, is without expertise, is *not* an official statement of the American Institute of Architects and is supported by no other authority than the experience of the speaker himself. This experience is perforce limited, on the one hand, to the selling of a professional service; and on the other to observation, from the receiving end, of the marketing efforts of others.

In the past 25 years the following developments have occurred: splitting of the atom, commercial television, regular trans-ocean air service, helicopter flight, modern shopping centers, plastics, nylon, dacron and other synthetic fibers, streptomycin, aureomycin and other wonder drugs, Salk vaccine, heart surgery, tranquilizer drugs, anti-t.b. drugs, jet airplanes, electronic calculators, space vehicles and 50 megaton thermo-nuclear bombs. And I might add an event of almost equal destructive power: the blunt force of limited access highways now eviscerating our nicest cities.

How can anyone doubt that the future will be even more remarkable and that its wonders will occur at an even faster pace?

I am not impressed by the charge that we belong to a backward industry. True, we are diverse, fractionated; yet therein lies both our weakness and our strength. We have no single dominant economic powers in our industry such as we find in the automotive giants. This means that few producers or builders (and no architects) can devote massive sums to research and to scientific and economic break-throughs. The many small units of which we are composed, however, are a strength in that each is an independent thinking and creative organism, each making its own experiments, each trying, each failing, each frequently succeeding and each making its contribution to progress.

What I would suggest to you is that we conserve our strengths and meet our weaknesses by collaboration. Creative partnership between architects and producers is natural, necessary, and to date unexploited for the mutual benefit of ourselves and the public.

I can recall on my first job after graduation from

college some 31 years ago that it was necessary to detail nearly every part of the building. Foundries, job shops, and small operators generally were glad to make about anything the architect wanted provided that it was properly full sized. This is no longer true. What we now practice can be described as "architecture of the catalog." Our detail consists of a catalog number either on the drawing or in the specifications. Our time is spent thumbing through Sweet's and the folders in the AIA file and examining the samples and models which producers bring to us. This is a new trend which will inevitably continue and increase. You producers are now members of our design team and must be regarded as a creative force in the building industry. This must be so; for the architect can only use that which someone is willing to produce. Furthermore, much that has been invented by the producers has stimulated new building design, has been a source of inspiration and creation of new and basic architectural forms, much as we architects might rather not admit it.

This, I hope, leads to mutual regard and understanding. In fact, I frequently feel that you producers deserve more sympathy than you receive. You really live dangerously. With the best intentions in the world, you are the occasional victims of product failure, product misuse, improper workmanship and methods, featherbedding craft rules and restrictions. The brightest stars in your line can be dimmed by other and new competitive methods or products, by building codes and the whims of fashion. You sell your product to a variety of people, many irresponsible, unskilled and with low credit ratings. The product is used or installed in all climates, frequently under exposed and uncontrolled conditions.

Naturally, I can speak for the architect only, of the conditions which we believe must be met by your products.

In spite of the many attempts that are periodically made to manufacture complete buildings, I think we will have little trouble in agreeing that the opportunity for mass production in our industry is limited to parts and sub-assemblies. More and more our buildings are becoming single, specialized use inventions, designed to meet ever rising standards of performance. The cost of human time has been rising so sharply that buildings inefficient to purpose simply cannot be economically tolerated. Furthermore, we believe as an article of faith that a building is a work of art, a creative statement. Therefore, to design this specialized invention and to make of it a work of esthetic satisfaction, the architect has of the producer and his product certain specific needs if the demands of his client and society are to be met. For convenience, these can be divided into five general categories: (1) performance; (2) cost; (3) producer responsibility; (4) choice and (5) design.

1. Producer Performance

Risking his professional reputation with every decision he makes, it is the architect's first need that the products he specifies perform as advertised and with no unhappy surprises. Quality must be tested and demonstrated. Frequently, we are asked what tests and demonstrations we will accept. For this, there is no ultimate definitive answer except an order of preference, starting with actual use in buildings over a period of years, followed by accelerated tests conducted by independent laboratories, followed by the manufacturer's own tests. Naturally, our faith in accelerated tests is limited; for time itself cannot be compressed, and many failures are intimately related to the passage of time. As we mature, all of us become increasingly conservative. We hesitate to risk new dangers and failures while we are still struggling with those that are old and known.

Of obvious importance to any product is the control of quality. Above all, this should be uniform even if it is uniformly bad. It is even possible for a product that fails uniformly to find its economic use.

We would hope that the manufacturer's eagerness to sell would not lead him to expand his product claims beyond their reasonable use. Would that all literature stated what *not* to do with a product as well as listing its infinite virtues.

2. Cost

It is the evident and irritating fact that all architects would like to know exactly how much a given material will cost per unit in place, in a particular building, in a particular place and at a particular time. It is equally evident that few manufacturers or distributors are able or (if able) willing to tell him. As long as this condition exists, no architect can control costs and provide the kind of service to which his client is entitled. This discredits not only the architect but all building, and is a major depressant in the economic growth of our industry. This is one of the major reasons people would rather

buy automobiles than houses, or buy old rather than new buildings. It would seem to me high time an answer to this problem be found. As a starter, I would suggest that quoted prices could be geared to a national index. Even if such prices were given as a range, they could then be translated through an index conversion factor to local costs. While this method may not bring precision, it may at least be the beginning of an orderly method. Certainly the architect could design more intelligently, and, with proper information on quality, could approach in his design the ideal of the one-hoss shay.

3. Producer Responsibility

Here we come to a problem area that is probably of deeper concern to all of us than any other I shall have discussed today: the responsibility for product performance. Let's face it. We architects stick our necks way out. If the producers of building components fail to assume full responsibility for their wares, and if anything goes wrong, the neck that is farthest out is chopped off first. Owners indiscriminately sue everybody in sight. The architect is always the first victim he sees.

The courts are getting rougher on architects than ever before. We are held legally responsible not just for design and supervision, but apparently for the performance of all materials and products which go into our buildings. There have been several court cases in which the responsibility and liability pinned on the architect border on the absurd. And where is the producer? Bent over his sales charts. He only makes and sells the stuff.

Liability insurance is small solace. We must have better cooperation and better guarantees on the part of the builders. Built-in obsolescence and shoddy goods may, as Vance Packard points out in his book *The Wastemakers*, temporarily keep high production going, but in the long run they will not only ruin the reputation of the manufacturers and the people who specify buying these goods, but our national economy and our moral fiber as well.

And in the case of building products, poorly made goods can endanger not only the architect's reputation and pocketbook, but human life.

I speak for all architects, I believe, if I tell you it is time that your legal agents show the same enthusiasm for the quality of your products as your advertising agents.

If I may coin a phrase, the prime ingredient of any product is the integrity of its maker. It doesn't take the architect long to discover which manufacturers do and which do not provide service and make good on their product failures. I venture to say that we actually place more faith in reputation than performance guarantees, important though the latter be.

Architect Speaks to Manufacturer

Any management consultant will tell you that the first responsibility of any enterprise is to stay in business. With this we must agree, if for no other reason than that we wish to be assured of the continuing availability of service and replacement parts. Equipment in particular is now far too complex to be repaired by the village blacksmith, and there is nothing so frustrating as to be stuck with broken down mechanical equipment that has been orphaned by the death of its parent company.

Also, under the heading of Producer Responsibility, I would like to suggest that you must control the uses to which your products are placed. Granted this is not easy, effort must nevertheless be made, even at considerable pain to the sales department. There are examples of products that have been nearly destroyed through uncontrolled sales and improper use. It has, for example, taken years for the porcelain enamel industry to recover from its initial association with gaudy gas stations and cheap hamburger stands.

4. Choice

As you know, it is motor car history that Henry Ford very nearly lost his market for cars by insisting that his customers could have any color they wanted so long as it be black. The same danger threatens products for building. If you accept the thesis that buildings are (or should be) complex, single purpose inventions, individual works of art, then variety is a must. Depending on the product, we need choice in dimension or capacity, color, texture, methods of installation or application. Of course, we realize that this means increased cost, but it is nevertheless worth it and, in fact, essential if the product is to be sold.

5. Good Design

Contrary to the apparent opinion of many of my engineering friends, good design is not solely the ultimate of utility or efficiency. Good design is by its nature a compromise involving (in addition to utility), cost, appearance, and many other factors having to do with distribution and relation to other building components.

In seeking good design, we would like to suggest certain criteria:

Modular Dimensions: Modular measure has now been an industry objective long enough for us to regard it as basic in the design development of any building component. Except in rare instances, it is difficult to understand why any new product should not be related to the 4 in. increment. Perhaps someone will explain to me why, for example, asphalt tile is still made in 9 in. squares instead of 8 in. by 8 in. Three years ago I started a small storm in the ceramic tile industry by asking why wall tile is still made $4\frac{1}{4}$ in. by $4\frac{1}{4}$ in. instead of 4 in. by 4 in. including joint. Most of the answers I got were pretty silly. The only honest one was that it would cost the manufacturers money to buy new dies. This broke my heart.

Coordination with Other Building Components: Not only are we concerned here with dimension but with methods of attachment, so that the product can fit naturally with the many conditions it will be called upon to meet in building construction. It would be helpful here if all product literature made clear what aspects of the product are basic and fixed and what parts may be varied to suit design requirements.

Of increasing importance is chemical affinity. Probably all of us have learned to be respectful of electrolysis. What with all the new products coming on the market, whose beginnings are lost in the chemical laboratory, the task of the designer is becoming increasingly difficult and demanding. He needs to be warned of the possible chemical interaction of the adjacent materials, and of that complex and increasingly lethal gas which we city dwellers breathe and which attacks our buildings as well as our lungs every hour of the day and night. This gas is commonly known as "air."

Integration of Components: Of increasing significance in construction is the integration of components under single producer responsibility. If we were not accustomed to it, the manner in which we still build many doors and their openings would seem insane. The frame comes from manufacturer A, the door from B, the hardware from C, the glass from D, the erection is accomplished by Mr. F. and finished by Mr. G. All this after templets have been shipped back and forth and shop drawings checked at infinite pain.

A further example is the curtain wall. Fortunately, a number of forward-looking companies are offering an integrated service taking full labor and material responsibility for the entire exterior skin including mullions, panels, insulation, glass, doors, hardware, etc. In our own practice, we make centralized responsibility for this part of the building mandatory regardless of the number of "subs" that must be assembled by the curtain wall prime contractor.

Full Exploitation of the Inherent Qualities of the Constituent Materials: Perhaps no greater crime against good design has been committed than by those who ruin the appearance of a good material by trying to make it look like something else. Happily, this trend is dying and we find more and more honest attempts on the part of producers to take maximum advantage of the basic nature of the materials that make up their product. There is less an attempt to make linoleum look like marble, wall paper look like wood. Even those chameleon materials, the plastics, are beginning to take on character of their own.

I have said earlier that producers and architects need each other. We need your products; you need our design. May I suggest, therefore, that you use the architectural profession.

As manufacturers, you already employ an imposing list of consultants and not just as salaried employes. You have lawyers on retainer, you hire real estate advisors, tax consultants. You seek professional counsel on practically everything *except* on the design of the basic product you make and sell. Judging by the inquiries we receive and the calls by salesmen, I am beginning to believe that many building products are designed by your advertising agencies or at best by market analysts. I submit that this is a little like going to the mortician for medical services.

I have suggested earlier that practicing architects are available and will be pleased to act as consultants to industry on designing of building products. Note that I used the word "consultant." The counsel available from an independent architect in practice and daily meeting the tough problems of building is far different from that of the security-minded draftsman employe. It has, in fact, been my personal privilege to have provided such consulting service to several major manufacturers. One in particular has seen fit to place not one but five nationally known architects on an annual retainer to act as a consulting panel. They review the work of the product development department and advise generally on the needs of building and the best ways in which to exploit the qualities of the materials and the manufacturing techniques of the producer. To the best of my knowledge this manufacturer has felt that this consultation has been a profitable investment.

Nor in considering the design of building products are we concerned solely with utility—basic though it be.

The sum total of our industrial products constitutes the environment of an industrial society. If our environment has esthetic shortcomings—to put it mildly—it is largely because, as Kenneth Galbraith has put it, industry has excluded and alienated the artist.

The consequences are many and I have already mentioned a few. One of them, in Galbraith's words, "of particular importance to the architect, is (industry's) tendency to deny (the artist) control of the aesthetic environment." We depend on your products. If your products are poorly designed, so will be our buildings, at least in their details.

Another consequence of this exclusion of the artist or designer from industry, Galbraith points out,

is the effect on our balance of payments and your profits. He says:

"In no small measure it is a matter of design: Our goods have fallen below both European standards and our own tastes. It would seem that the American people can afford everything but beauty. But, in fact, they have been searching for it with no small diligence, and they have been finding it in Italian, French, German and Swedish products far more often than in our own. The automobile is the most important and also the most publicized example. But in a host of other products—furniture, glass, ceramics, leather, metalware—Americans have turned to foreign designs in the same way as foreigners have turned away from American products."

The architect is available to you as technician and artist.

Need I hammer the point further?

From just the facts that we already know, much of the nature of our future can be inferred. You have all read the demographic predictions and are aware that in the next 40 years we can expect a doubling of the present population. Just by itself and not taking into account such vital factors as population make-up and movement toward increasing urbanization, we have a tremendous fact, a tremendous market. Now place this enormous population in the developing technological climate with new, better and faster means of transportation and communication, automation and new sources of energy which multiply our productivity beyond believing and we have a "Brave New World" beyond the imagining of even an Aldous Huxley.

Here are markets of fantastic ability to consume for quantity as well as quality, for products of all kinds. How can one doubt that it is now worthwhile as never before, through research and design to prepare for the future.

Exciting though this prospect of production and sales be, the realm of betterment is even more so

More and more we are learning that as a nation we have been far better at designing and producing things than the providing of services. We are better at designing and producing automobiles than in knowing what to do with them after we get them We build better houses than communities in which to place them. We build splendid plumbing systems and foul our streams with the waste. Some of us believe that the schools we build are frequently bet ter than the teaching they are designed to house

And herein lies our greatest opportunity: that of comprehensive planning and design. We face no just the expansion but the replacement for better living of nearly our entire urban environment in ways that will give real meaning to the verb "living."

Our opportunities are vast and our responsibility heavy that, in the golden age of building which lies ahead, we exercise our responsibilities wisely in the public interest.



A BI-NUCLEAR HILLSIDE HOUSE



ARCHITECT AND OWNER: Jack Robbins LOCATION: Oakland, California CONTRACTOR: Herbert Wimmer LANDSCAPE ARCHITECT: Richard Haag

The Robbins House

This hilltop house offers very good flexibility and sense of space for a relatively small home. The binuclear plan separates living and sleeping quarters by a good-sized gallery and deck, which offers space that can be used with living areas for entertaining, or to supplement the children's play space every day.

The house was recently given an Award of Merit in the 1961-1962 Western Home Awards Program, at the California Council, A.I.A. Convention. It was cited by the jury as a "beautifully executed house."

The living room (photo below), deck (photo top center), and master bedroom, all overlook the forested site and beyond to San Francisco Bay. Other rooms (note kitchen, photo center) overlook more intimate garden areas.

Morley Baer



The entire house is quite simple in its plan and design. Redwood siding, with natural finish, is used on the exterior; interiors have surfaces of more finished wood paneling, and white paint. The floors of main living areas are carpeted.

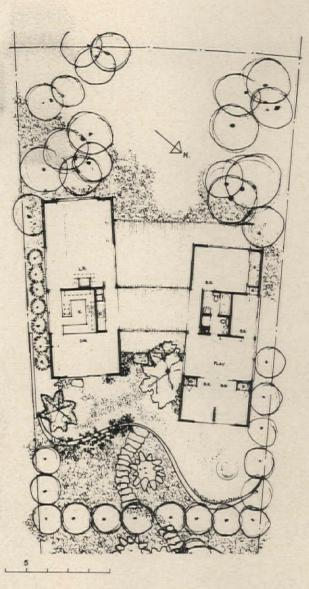
The bedroom wing is also divided into two parts; one is the master bedroom, deck, and an adjoining bath, while the three children's bedrooms cluster around a large playroom. Folding walls add the areas of the children's bedrooms to the play space during the day.


The sense of space in the house is augmented by the use of floor-to-ceiling sliding windows in all rooms, and by using only a counter to separate the kitchen from the dining space.














The Robbins House

The master bedroom (photo above) has its own deck area and view towards the bay. Furnishings are kept simple, in keeping with the overall design of the house

The entrance gallery (photo top right) can be used to supplement either the living room or the children's play room

The playroom (bottom photo) has sliding walls opening on the children's bedrooms. Two of the bedrooms, in turn, are divided by a folding accordion wall. Thus rainy day play activities have more than generous space



Architectural Engineering

Who Makes Solar Equipment? Utilization of solar energy has not made much impact in buildings because of the cost involved in collecting and storing heat. In Florida, however, solar water heaters are not uncommon. In fact, a list of manufacturers of solar equipment issued by the Solar Energy Technical Research Service Center of the Association for Applied Solar Energy, Arizona State University, Tempe, Arizona shows 13 solar water heater companies in Florida and one in Tucson, Arizona.

More on School Fire Safety Should schools install automatic sprinklers to provide life safety from fire? How much protection does fire detection equipment give? How does acoustic tile on school ceilings behave during a fire? Information on these and other school fire safety problems is given by a new series of tests carried out by the Los Angeles Fire Department. The results of this research are reported in a new publication, *Operation School Burning No. 2*, issued by the National Fire Protection Association. Aimed to discover improved ways of protecting the school population from fire in open-stairway, multi-storied school buildings, the tests covered automatic sprinkler and fire detection equipment performance, the behavior of acoustic ceiling materials under fire conditions, and the effects of plastic diffusers on lighting fixtures and plastic-glazed windows. *Operation School Burning No. 2* is available (\$5.75 per copy) from the National Fire Protection Association, 60 Batterymarch St., Boston 10, Mass.

A New Method Rates Lighting Glare The Illuminating Engineering Society of Great Britain has a new lighting code which devotes special attention to evaluation of direct glare; to texture, relief and modeling; and to the matter of combining daylight and artificial light. Writing about the code in the *International Lighting Review*, R. G. Hopkinson of the Building Research Station (England) points out that a lighting installation can be designed with the greatest care from the standpoint of distribution of luminance in the visual field, relief and modeling, color rendering, necessary level of illumination on the work—and yet be completely ruined by excessive glare from windows or luminaires.


For this reason, a new feature of the British code pertains to permissible glare. Recommendations of different degrees of glare for different environments are listed in terms of a "Glare Index." Indices for environments from foundries to hospital operating theaters were determined partly from detailed experimental work done by the Building Research Station and partly from subjective judgments made by a team of observers which visited approximately 150 installations.

Wind Load a Complex Factor


To illustrate one of the problems involved in preparing realistic performance specifications for curtain wall constructions, Jack M. Roehm, President of the National Association of Architectural Metal Manufacturers, cited the following factors involved in determining wind loads in a speech before the Southern Conference of the Construction Specifications Institute: A relationship commonly used in converting wind velocity to force is $Q = .00256V^2$. But to take care of wind gusts we multiply the velocity by 1.3. If we consider the shape factor of a building, we must multiply this by 1.3 again to give total wind load.

It has been more or less common to use 0.8 of this total wind load for inward pressure exerted on the windward side of a building and 0.5 of the wind load as the suction exerted on the leeward side. However, there are data which indicate that the walls parallel to the direction of wind flow can have a suction force equal to 0.8 of the total.

This Month's AE Section MORE STRENGTH, LESS WEIGHT IN PRESTRESSED STEEL, p. 144. CUT-TING SCHOOL ELECTRICAL COSTS, p. 148. PREFAB MOBILE CHURCH, p. 149. TIME-SAVER STANDARDS: Floor Framing, p. 150. BUILDING COM-PONENTS: Light-Gage Steel for Residential Building, p. 157, Products, p. 159, Literature, p. 160.



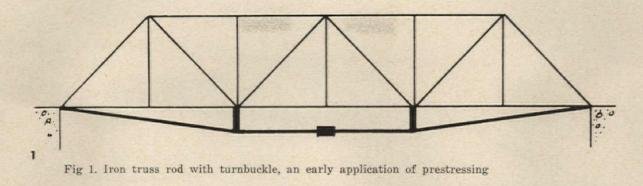
MORE STRENGTH, LESS WEIGHT IN PRESTRESSED STEEL



Increased parking at Port of New York Authority Bus Terminal is made possible by 200-ft Warren trusses. Bottom chords are prestressed to minimize their depth. Photos at top show cables before and after prestressing (See also Fig. 8)

Use of new, high strength, stressing members can make steel work harder per pound of weight and per dollar of cost

by T. R. Higgins Director of Engineering and Research American Institute of Steel Construction *






Fig. 2. High strength strand in beam web has effect similar to that of truss rod

Prestressed steel usually consists of high-tensile steel tensioned against an ordinary carbon steel beam, girder, or truss to develop a stronger and more efficient structure. Since steel requires less bracing in tension than in compression, a few highly tensioned bars or cables can be made to take much of the weight, and thus increase load capacity and improve rigidity.

Prestressing was applied to steel long before the availability of today's high strength steels made prestressed concrete possible. Bridges such as Fig. 1 were in common use around the turn of the century. A wrought iron truss rod installed beneath the beam applies tension to the assembly.

While the term prestress had not yet come into engineering parlance, this was in fact prestressing even if the stress analysis was sketchy, or even non-existent. The truss rod, when tightened by means of the turnbuckle, not only induced negative moment in the beam to relieve its dead load, it also participated directly in the live load stress by acting as the bottom chord of a truss. But wrought iron or at best mild steel was the only material available for the truss rod. Thus the amount of stress that could be safely applied was limited. Also, as deeper and heavier beams were manufactured, the use of trussed beams declined.

There are several reasons for our current interest in prestressing. The cost of steel, like everything else, has increased. Any method that enables us to get more work out of the same or less steel deserves consideration.

Then, too, the engineer is often called upon to strengthen an existing structure so that it will carry a greater load. In such cases, space limitations often preclude the introduction of additional framing members. Prestressing may offer a solution.

Finally, we are interested in prestressing because the availability of high strength steel rods, wire tendons, and now plates makes the idea of prestressing steel in conventional design an economically intriguing one.

The form in which prestressing has been most often proposed is basically an adaptation of the old trussed beam idea in which the high-strength prestressing strands are installed within the depth of the web as in Fig. 2. They are anchored to the underside of the top flange at the ends of the beam, and pass through saddles in the mid-section. This serves to conceal the cable and to keep the over-all depth of the beam or girder to minimum.

Since steel is equally strong in tension and compression, and it is high in shear strength, there is actually no need to deflect or drape the prestressing strands between top and bottom flanges.

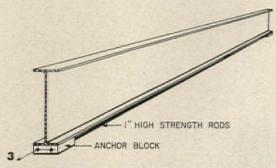
Recently the Iowa Bridge Commission designed a steel I-beam bridge on which the high-strength prestressing rods are installed just below and in contact with the bottom flange, as in Fig. 3. These rods pass through saddles at 10-ft intervals, and are anchored at each end in steel blocks welded to the bottom flange. The rods are initially anchored at one end and stressed by jacking at the other end, where they are anchored with a conical wedge when the desired level of tension is reached.

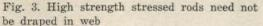
This type of construction does not adapt well to continuous beam spans. But for simple spans from 50 ft up and in buildings where exceptional loading occurs and headroom or between-floor space is limited, this application of prestressing offers a logical solution and considerable economy. For example, a 27 WF 94 prestressed in this way, with two 1in. diameter high strength steel rods would have about the same carrying capacity as a 30 WF 108 with a 1 by 8 in. cover plate on the bottom, such as might be used in composite design on a fairly long, heavily loaded floor span.

We can make our cover plate of high strength steel and prestress the beam by bending it with jacks before welding the cover plate to the flange as shown in Fig. 4. When the jack is released, a negative moment is induced in the beam, maintained by the tension in the plate. To be fully effective, stress should be greater in the cover plate than in the beam. High strength steel is a prerequisite.

Naturally this requires heavy jigs and fixed anchorages capable of taking large jack reactions. Thus the economies of prestressing in the field are dubious except on a volume basis. Where possible, cover plates should be installed in the shop. A bridge using this method is under

^{*} This article is based on a talk before the the Industrial Building Congress, New York, September, 1961.





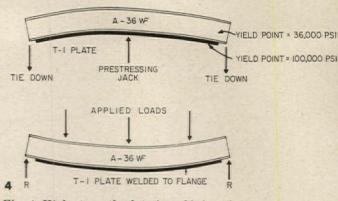
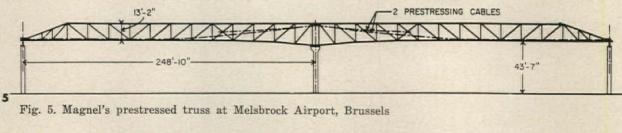


Fig. 4. High strength plate is welded to the beam prestressed by jacking



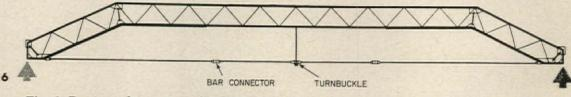


Fig. 6. Prestressed truss at a Harlow, England, plant

construction in Iowa right now.

Prestressing can be applied not only to beams and girders but also to trusses. Actually, the use of prestressed steel was pioneered by the late Professor Gustave Magnel of Belgium, who began his investigations on steel trusses about a dozen years ago. He concluded that "savings in weight up to 33 per cent are available and, assuming the cost of materials and labor for high strength wire units to be three times that of structural steel, a 13 per cent saving in cost is obtainable."

Professor Magnel designed a 47-ft truss for testing. Its bottom chord was pre-compressed by means of eight pairs of high strength wires having a yield strength of 218,000 psi. Based on computations and test measurements, Professor Magnel concluded that stresses in a prestressed steel structure can be calculated with the same accuracy as for conventional steel design. He predicted that prestressed steel trusses 15 ft deep could economically span 500 ft.

Four years later (in 1954) he had his opportunity to put theory into practice. The result is the Melsbrock Airport building in Brussels, which covers an area 502 by 215 ft using only one centrally located interior column (Fig. 5).

The main truss is prestressed. Its depth at mid-span is 13 ft 9 in., or about one-eighteenth of the span. Four cables, each of which contains 64 wires, accomplish the prestressing. The stresses in these wires vary from 93,000 to 105,000 psi, depending upon wind uplift, snow load, etc. Eight tons of prestressing wires replaced 26 tons of structural steel. The saving in weight as compared with conventional steel design was 12 per cent, and the cost saving was four per cent. Had the wires been prestressed to 130,000 psi, an acceptable figure, the savings would have been about six per cent. A longer span would also result in greater economies. For a span of 300 ft, the weight saved would be about 25 per cent and the money saved about 18 per cent.

Two other significant uses of prestressed steel in buildings took place at about the same time, both of them in England.

In a factory roof at Harlow, the ends of 60-ft trusses were deflected downward as in Fig. 6, and high tensile bars tightened by turnbuckles were stretched like bowstrings between the truss ends. Although these bars resemble simple tie rods in this application they are pre-tensioned and the truss is prestressed.

The other British example is found at Wigan. Here a space frame roof spans a 90-ft square workshop without internal columns. What would correspond to rafter joists in conventional roofing are here miniature trusses in which the bottom chord is a high strength wire in tension. The resulting roof structure is one of the lightest possible for its span, weighing only 3.72 pounds per square foot.

A recent U. S. example is the United Air Lines hangar at Chicago's O'Hare International Airport where prestressing is used on a 140ft cantilevered truss as shown in Fig. 7. There are nine such trusses spaced 40 ft on center. Engineer Paul Rogers calculates the saving at \$35,000, as compared with conventional cantilever truss design. By using prestressing rods along the upper chord of the truss, Mr. Rogers reduced structural weight from 6.35 to 5.29 pounds per sq ft. In other

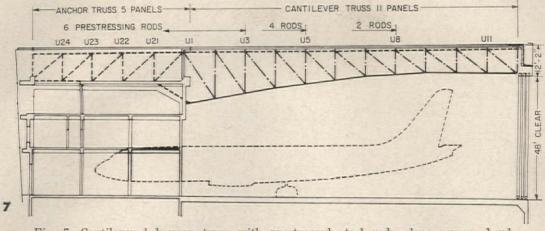


Fig. 7. Cantilevered hangar truss with prestressed steel rods along upper chord

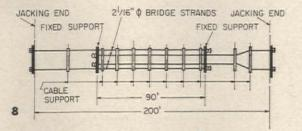


Fig. 8. Arrangement of strands for lower chord of trusses at New York bus terminal. See also photo page 144

words, the conventional truss construction requires approximately 20 per cent more steel than the prestressed space-truss system.

Each truss was prestressed with six $1\frac{1}{8}$ -in. diameter high strength rods whose minimum yield strength is 130,000 psi. Each rod is anchored in a heavy plate and stiffener assembly welded to the web and inner flange of the 14 in. wide-flange beam comprising the top chord of each truss.

The rods were anchored in pairs at the second, third, and fourth panel points of the anchor trusses. The other ends of the three pairs of rods are anchored at the second, fourth, and seventh panel points of the cantilever trusses.

At a total prestress of 80,000 lbs, per rod, design stresses were reduced 480,000 lbs in the upper chord of panels 5 and 8. These reductions due to prestressing ranged from 25 to 50 per cent of maximum design stresses.

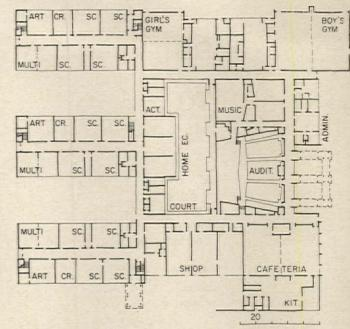
Another airport application of prestressed steel is the Pan American passenger terminal at Idlewild Airport (AR:9/61) in which thirty-two cantilever girders radiate from a central core. Attached to each girder are six $2\frac{1}{2}$ in. cables pretensioned to 600,000 lbs.

In the Port Authority Bus Terminal on New York's west side, expansion plans called for converting the existing roof to parking operations on three new levels. The engineers, Ammann & Whitney, agreed on the construction of fifteen 200-ft Warren trusses, spaced 50 ft on centers. These are carried on new columns and footings outside the existing wall. Because the existing interior columns of the building could not take the increased load of more floors, the new trusses had to span the entire 200 ft. With the heavy traffic planned, the maximum tensile stress in the lower chord came to 5412 kips. A conventional box-section chord would have been very deep and required heavy plates, even with high strength low alloy A-242 steel. A minimum chord depth was important in order that pitch of the ramps within the building be kept to a minimum. Therefore, the engineers decided to prestress the lower chord. The result was a shallower depth and a substantial cost reduction.

After a truss was in place, stressing crews mounted a jacking device at each end of the bottom chord. Four $2\frac{1}{16}$ -in. diameter steel cables run along both top and bottom of the chord. Pairs of cables are attached to jacking heads, top and bottom at the outer ends of trusses and to welded fixed supports 145 ft from each end. Hence cables overlap 90 ft in the center as shown in Fig. 8. This same scheme occurs on both upper and lower sides of the chord.

There is a total of eight cables at the centers of chords, counting top and bottom cables. Two 300-ton jacks at each truss end were controlled from a single portable console on the roof. These jacks stressed the cables simultaneously to 240,000 lbs each. In addition to meeting space limitations successfully, prestressing also reduced the required steel in each truss from 300 to 240 tons, a 900ton saving in the building.

Although prestressing has been thought of primarily as a means of renovating a structure so that it will carry increased load, the economies of prestressed steel also warrant its consideration in the design stage on large-span, open buildings.



High Voltage and Underground Wiring Cut School **Electrical System Costs**

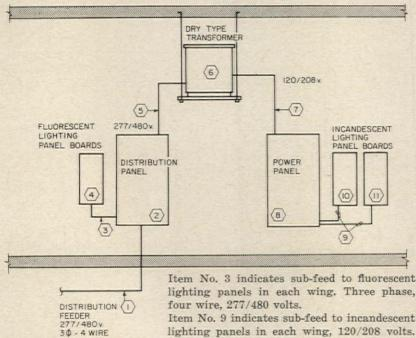
Harry B. Thompson Junior High School Syosset, Long Island

Architects: Eggers & Higgins Mechanical and Electrical Engineers: Cosentini Associates

Electrical costs in the Harry B. Thompson Junior High School were cut through the use of high voltage (277/480) service and by running main distribution wiring in shallow trenches below the concrete grade slabs rather than overhead. While high voltage is not brand new in schools, this school is the first one to use it on Long Island, and the two techniques employed combined by the electrical department of Cosentini resulted in an attractive 20 per cent savings in overall electrical costs.

The electrical system was designed

for nominal 277/480-volt secondary service (255/440 actual) offered by the utility. This service voltage is fed directly to fluorescent lighting and heavy motors. It is transformed down to individual 120/208-volt systems in each wing of the school, so that 120 volts will be available for plug-in receptacles, small appliances and incandescent lighting. The 208 volts, rather than full 440, is used for equipment in the industrial arts shop since the equipment is handled directly by students. Not only were the costs less for wiring and conduit, but



Item No. 9 indicates sub-feed to incandescent lighting panels in each wing, 120/208 volts.

for the main switchboard as well because of the lower amperage handled.

Since all general use wire and cable may not be manufactured with less than 600 volts insulation rating, it becomes relatively easy to understand why economies are often available when the greatest use is made of this rating. With higher voltages, less amperage is required, and thus savings could then be achieved by calling for smaller wire, and in turn smaller raceway, conduit, etc. to serve equipment having the same power consumption requirements.

Another advantage of the higher voltage system is better functioning of equipment due to lower voltage drop. For example, if a motor is rated for 208-volt service and there is a line loss of 20 volts, the voltage drop is almost 10 per cent of the motor's rating, and might very well cause it to operate improperly or inefficiently.

A high-voltage system is most advantageous in large spread-out schools where current must be carried long distances. The cost of providing transformers in order to lower voltages, reduces the economy for small jobs.

By running main distribution wiring in shallow trenches in the leveling fill below the concrete grade slabs the conduit could be laid out "as the crow flies," and not be limited by shapes and locations of walls, rooms, etc. Pipe hangers and other supporting devices are lessened, and there is less conflict with ducts, piping and other items.

PREFAB MISSION HOUSE DESIGNED TO BE MOBILE

A prefabricated "mobile" mission house designed for the Episcopal Diocese of Massachusetts provides a temporary place of worship until a new parish can erect a permanent church of its own.

The mission house is designed to be erected, dismounted, and relocated with a minimum of labor and waste material.

Three of the peripheral sections of the mission house are trucked to the site as completely assembled structures ready to be set onto foundations. The walls and roof portions of the remaining low sections, fabricated into large components, are then attached. Finally, the sweeping roof panels and translucent walls of the clerestory are placed on top. The clerestory structure is supported at three points by a steel frame which also carries the perimeter roof.

Exterior walls of the building are plywood faced, stressed-skin panels with fiber glass insulation. Interior walls are plywood faced honeycomb cored sandwich panels. The roof portions are plywood faced honeycomb sandwich panels with medium density plastic overlay on top.


Two 100,000 Btu gas unit heaters heat the 1,760 sq ft building. Each heater is equipped with a mechanical vent exhauster to enable direct venting through the side walls, while outside combustion air inducers and a plenum arrangement supply combustion air. This system meets requirements of Massachusetts that heating units in places of public assembly draw combustion air from outside rather than from the space being heated.

A perimeter trunk duct system runs along the rear walls atop the floor slab to distribute heat to the nave.

Supply ducts for the study, kitchen, kindergarten, and rest rooms at the rear of the building run along the top of the inside walls. Returns are located on the walls of the nave near the utility rooms. Designed by Geometrics, Inc. Cambridge, Mass.

Fabricated by Acorn Structures, Inc. Concord, Mass.





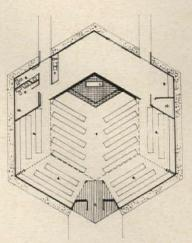
Photos: Alessandro Macone, Inc.




Plywood-faced, honeycomb panels form roof

Exterior as it looks when completed





Church has 1760 square feet



Stressed skin wall panels are added



Clerestory is supported by steel frame

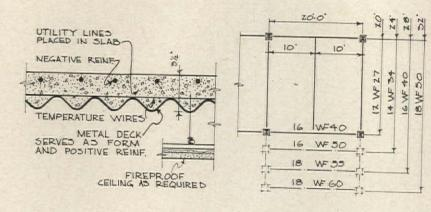
Built-in pew at back conceals ductwork



R

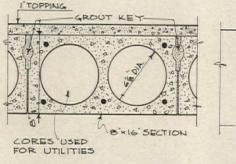
FLOOR FRAMING SYSTEMS: 3

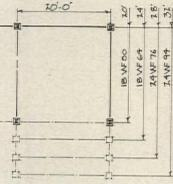
by JOHN MASCIONI, Assistant Professor, Pratt Institute, Structural Engineer



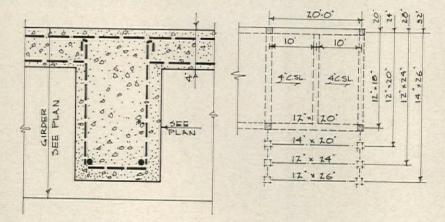
6) Composite Metal Decking

This floor system features an extremely efficient use of structural materials. The metal deck serves as positive steel reinforcement and as a form for the structural concrete slab. Like cellular metal decking, principal advantages of this system are light weight and fast erection. Decking may be either corrugated or of the rib type. On long spans temporary shoring may be required. Connections to the supporting steel are made by welding. Utilities are embedded in the concrete slab and do not affect the strength of the slab.





7) Long-Span Concrete Plank This floor system may be used with reinforced concrete and masonry structures as well as with steel frames. The cores may serve as the passage of utility lines and can also be utilized for warm air heating systems. The slab used in this design employs prestressing only to control deflections that would be developed by the small depths of slab. The smooth undersurface of the slab may be caulked and painted directly. Other products commercially available use concrete block, clay tile and may be either partially or fully prestressed.



8) One-Way Solid Slab

The conventional one-way solid slab with beams and girders is usually limited to smaller bays than those considered here. It is effective for supporting heavy and concentrated loads. Because of its dead weight, this floor system is most suitable for spans less than 16 ft. The principal disadvantages of this system are the depth of construction and the formwork required for the beams and girders.

(Conclusion. Sheets 1 and 2 appeared in December)

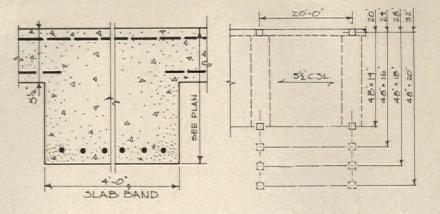
FLOOR FRAMING SYSTEMS: 4

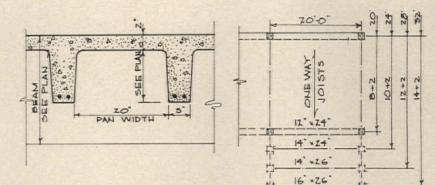
by JOHN MASCIONI, Assistant Professor, Pratt Institute, Structural Engineer

9) Slab Band

This system is basically a oneway solid slab system with wide and shallow beams, called slab bands. It has been used for apartment buildings by Fred N. Severud, Consulting Engineer. The desirable reduction in beam depth increases the amount of reinforcement; however, this is compensated by a saving in slab reinforcement due to the slab haunches. Slab bands do not have to be centered on columns and exterior and interior columns may be placed independently of each other.

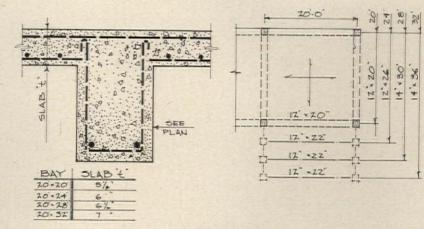
10) One-Way Concrete Joist The elimination of concrete that provides little or no moment resistance reduces the dead weight and permits this floor system to support light loads for fairly long spans. Re-usable metal or plastic pans are used for this purpose. Shear and moment capacity may be increased by the use of tapered forms at supports. Other methods of reducing the dead weight are the use of filler block and the placing of paper tubes in the slab. Both of the latter methods have the advantage of providing a flat under-surface that may be easily treated.





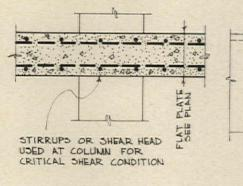
11) Two-Way Solid Slab

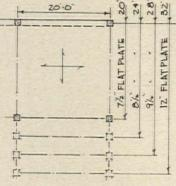
The reinforcement and support of a slab in two directions makes this system very efficient structurally, particularly for heavy and concentrated loads, up to 30-ft spans. A practical limit for two way action is a ratio of long span to short span of approximately 1.7. All two-way systems should be used with fairly square bays for maximum efficiency. A modification of this system is a two-way joist or rib system in which unnecessary concrete is replaced by dome pans or filler blocks.



FLOOR FRAMING SYSTEMS: 5

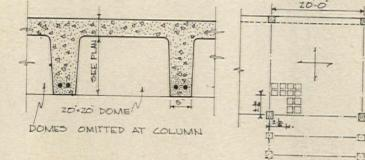
by JOHN MASCIONI, Assistant Professor, Pratt Institute, Structural Engineer





12) Flat Plate

Flat plate is a special type of flat slab construction in which column capitals and drop panels, as well as beams, are eliminated. It is used primarily for relatively light loads and modest spans. Shear at the columns is often the governing factor but may be controlled by special shearhead reinforcement. The increased amount of reinforcement due to shallow depth is usually offset by advantages of the flat plate system. These include minimum depth of construction, and simple and economical formwork which increases the speed of construction. Flat plate also permits flexibility in the location of columns.



20 228 Z TOPPING PRESTRESSED 814:0' TEE BEAM 8:4:0' 10:4:0' 10. ×4.01 AN PRESTRESSED SEF 16-18 16-18 16-20 DOUBLE TEE BEARD ON BEAM IEDAE 16 = 20

13) Waffle Slab

10+2%

6+2% 8+2

51

2+21

TEE

A waffle slab is a solid flat plate with dome forms placed in the slab to produce ribs or joists in two directions. The elimination of the dead weight of concrete not needed to resist moment increases the spans for which this system may be used. For the critical moments and shears that occur at the columns a solid area of concrete is required approximately equal to one third the span in each direction. Filler blocks, instead of dome forms, may also be used to replace concrete.

14) Prestressed Concrete

The use of manufactured precast and prestressed concrete elements permits a wide variety of framing solutions. In addition to the double tee shown here. prestressed channels, joists, tee's and planks could be used. The feasibility of using prestressed elements will often depend upon the accessibility of a manufacturing plant. Prestressed concrete elements are used to advantage with large spans and with all types of construction. Prestressing may also be used effectively to increase the spans and capacity of cast-inplace concrete systems.



acousta-pane*

up to 66%!

new

reduces noise intensity level

acousta pane* combines sound privacy and maximum visibility... creates unprecedented design freedom with architectural glass

Amerada's new Acousta-Pane represents a revolutionary advancement in architectural glass: reduction of up to 66% of sound penetration. Independent laboratory tests prove Acousta-Pane's superiority over other types of insulating glass in efficiently choking off distracting, everyday noise. The din of street traffic and construction. Aircraft. Plant machinery, and office equipment. And human voices

As a basic structural element providing acoustical privacy and unlimited visibility, Acousta-Pane opens avenues of creative visual design formerly barred to architectural glass. Now, wherever sound control is a requisite, new Acousta-Pane offers an alternative to sightless walls and partitions—vision, spaciousness, a new "lease on light."

Acousta-Pane is shatter proof, installs as easily as conventional glass. Available in clear, opaque and in grey or blue tint.

Send for our free brochure on this dramatic new concept of sound control.



Beauty and function ... tomorrow's glass today!

Other Unique Amerada Products Available at Leading Glass Distributor Outlets



Greved laminated safety glass reduces solar energy 30-40% more efficiently than clear glass, eliminates need for costly shad-ing devices.

Twi-Lite*



Comfor-Lite*

Hundreds of minute louvers between 2 hermetically-sealed glass panes screen out heat and glare without obstructing visibility.

* TRADE MARK

amerada GLASS CORPORATION

3301 S. Prairie Avenue - Chicago 16, Illinois - DAnube 6-4432 Gentlemen:

Please send me your free color brochure on new Acousta-Pane at no obligation.

NAME FIRM

ADDRESS

CITY & STATE

Include information on 🗌 Twi-Lite 🔲 Comfor-Lite

"In the next 15 years our population will rise to 235 million, with most of the increase in and around urban areas. We must act now to assure the kind of improved environment we need and want for the future."

Dr. Robert C. Weaver, Administrator, Housing and Finance Agency

The RUBEROID Co. The 4th Annual \$25,000 DESIGN

"Improved Human Environment

One of the great challenges of the times is the vital and pressing need to restore social and economic well-being to the blighted parts of our cities. A vast national effort to meet this challenge is now in progress and it can be assumed this effort will continue and increase in importance in the years ahead. The Fourth Annual Ruberoid Matico Competition is designed to stimulate the interest of architects in urban renewal and to inspire solutions conceived with a high order of imagination, realism and architectural skill. A total of sixteen awards is available, nine open to all contestants, with a grand prize of \$10,000 and seven awards for students only with a first prize of \$2,000.

Edmund N. Bacon, Chairman Executive Director.

Professor Vernon DeMars

Chairman, Dept. of Architecture, University of California

Philadelphia City Planning Commission

William L. Slayton, Commissioner, Urban Renewal Administration,

U.S. Housing and Home Finance Agency

JURY:





announces Ruberoid/Matico COMPETITION

Through Urban Renewal"



James H. Scheuer, President, Citizens Housing and Planning Committee of City of New York

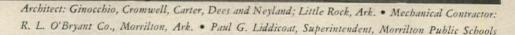
Minoru Yamasaki Minoru Yamasaki Associates, Birmingham, Michigan

B. Sumner Gruzen, Professional Advisor For a prospectus containing full details, send the coupon.

The RUBEROID Co., P. O. E I intend to enter the Fourth A Please send me a copy of the p	Annual Design Co rogram.		
Name Firm or School		C. M. S. C. C. States	
Address			
City	Zone	State	
	ition closes June 29		

" The RUBEROID Co., Manufacturers of Ruberoid/Matico Floor Tile and Ruberoid Building Products

AASA CITED SCHOOL SELECTS NORMAN



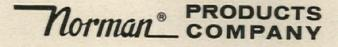
85C Per Sq. Ft. Total Installation Cost For Individual Classroom Heating and Ventilating Systems

Nationally honored by the American Association of School Administrators, the Northside Elementary School Addition in Morrilton, Arkansas is also an example of the way Norman Systems permit flexibility in design and economy in construction.

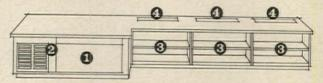
Every classroom in this all-modern addition has its own gas-fired warm air Norman System to assure room-wide comfort and a healthful pupil environment for maximum study and learning. No revamping of the existing heating method was needed. No tunnels, trenches of interconnecting network of ducts or pipes. The construction savings are obvious.

Norman automatically mixes fresh outside air with recir-

For facts and figures, send for comprehensive Manual on Norman HVS Horizontal or Inn-A-Wal Counter Flow models.



culated room air and uniformly distributes this conditioned air during occupied periods. Automatically conserves fuel nights and weekends. The operation and maintenance economies have been proved year after year in thousands of classrooms where Norman Schoolroom Heating and Ventilating Systems are already installed.



NORMAN HVS Model illustrating

1. Furnace Enclosure. 2. Return Air Grille. 3. Util-i-Duct® Bookshelf. 4. Air Diffuser. Also available in Inn -A-Wal Counter Flo Model for use in separate heater room.

1152 Chesapeake Ave., Columbus 12, Ohio

Application and Specification of Materials and Equipment

LIGHT-GAGE STEEL SYSTEMS DEVELOPED FOR HOUSING

Charged with developing practical, economical uses for steel in residential buildings which could be used in combination with other materials and structural systems, architects Carl Koch & Associates came up with a combination roof-ceiling system, a floor system which serves as both concrete formwork and air ducts, window framing, wall panels and movable sun screens

Five new building component and system concepts developed jointly by Carl Koch & Associates, Architects and Armco Steel Corporation will be demonstrated in a garden apartment project under construction in Middletown, Ohio. These include a roof-ceiling system, a combination floor and air distribution system, new steel wall panels, a window-wall system and movable sunshade screens.

Roof-Ceiling System

The roof-ceiling, estimated to cost less than \$2.00 a square foot, consists of new box-type ribbed steel panels which extend from eave to ridge without joints. They are made of 24-gage aluminum-coated steel.

Panels are supported by steel purlins that span between party walls. These C-shaped, light-gage steel, purlins support a finished ceiling of flat-web steel panels. Ceiling panels are painted on the job.

Foor System

Main feature of the floor system is the integrated duct work. Cost is estimated at less than \$2.00 a square foot.

Basically, the floor is an 8-in. deep reinforced concrete slab with Tbeam cross section. It is formed by pouring concrete over half-round metal-pan arches laid on a deck of standard interlocking steel panels.

The floor slab distributes air throughout first and second floor levels by acting as a plenum.

Window System

Key to the new window-wall system

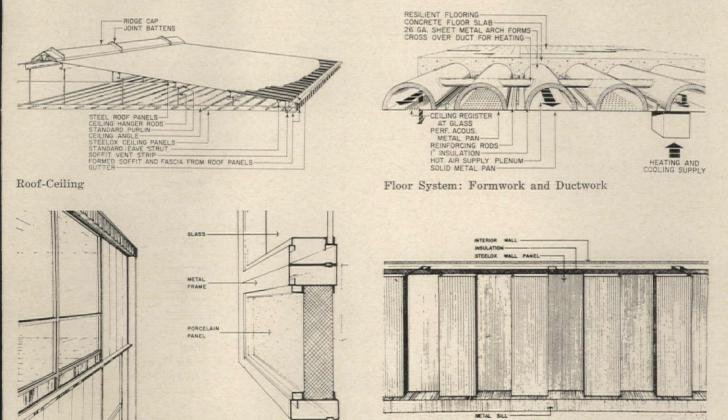


is a basic roll-formed steel section that can "frame-in" a variety of wall and window materials. By modifying it with adapters and fasteners, this light-gage, C-shaped piece can accommodate fixed and sliding glass and almost any shape wall panel.

Panel Wall System

Three new steel-panel curtain wall designs developed by Koch will be demonstrated in the Middletown project. Styled to create wall textures of residential character, the 16-in. wide panels are roll-formed with vertical ribs in three distinct patterns.

The $1\frac{1}{2}$ -in. prefinished panels will be backed with 1 by 3 in. wood furring and a 2-in. insulating blanket with integral vapor barrier and $\frac{3}{8}$ -in. gypsum wallboard.



Wall Panels

SOUND SYSTEMS

by Robert B. Newman and William J. Cavanaugh Bolt Beranek and Newman Inc., Consultants in Acoustics

Central Systems

(Continued)

In the large arena or sports building, the central cluster of loudspeakers is usually suspended without any attempt at concealment, and some central position can usually be found giving everyone clear line of sight on the unit.

In some situations, line-source loudspeakers are preferable to radial or multicellular horns (see Fig. 8). These units, made up of a series of cone-type loudspeakers, also take space, and this must be carefully considered.

Distributed Systems

In this type of sound amplifying system it is extremely important to have an adequate number of loudspeaker units. They are generally placed in the ceiling facing down and sounding through appropriate grillage. Each loudspeaker unit is considered to cover between 60° and 90°, depending on the type of loudspeaker selected. Even the highest quality units with the most suitable grille do not cover more than 90° adequately. (Fig. 9.) Unfortunately, many loudspeakers employed in such systems beam high frequency energy rather sharply. Care should be taken in system design so that speakers do not have to be operated at an uncomfortable high level to permit listeners between loudspeakers to hear properly.

In order to prevent feedback, a flexible system is usually provided with switching arrangements so that certain loudspeakers can be shut off when a source of sound is to be placed immediately under one of the units in a space for flexible use. This is necessary to prevent feedback, unless highly directional microphones are employed and the space is very "dead."

As mentioned earlier, these loudspeakers should never be placed along the side walls of a room, cross firing. With cross firing, the listener always hears from many loudspeakers at the same time, with multiple time delays reducing speech intelligibility. In a church, the loudspeakers might be located in the bottoms of chandeliers over the heads of the worshippers-there are many ways in which loudspeakers can be located properly for such assistance.

Sometimes in a large conference room the loudspeakers can be located either in the edge of the conference table or in small units placed on the table itself, each loudspeaker serving only one, two or three listeners. Sometimes, when a central loudspeaker system is used for an auditorium where people are seated on



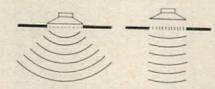


Fig. 9. Choice of grill materials markedly affects the sound distribution from a loudspeaker

Fig. 10. Supplementary loudspeaker coverage is sometimes required

the platform with the speaker, participating perhaps in a panel or merely serving as background, a few loudspeakers operated at low level can be placed for the convenience of these listeners so that they hear more than merely the reverberant sound from the hall itself. (See Fig. 10).

In any event, good quality, distributed sound systems require no less care in the selection and placement of components than do high quality auditorium or church central systems. And, again, proper integration with the room acoustics design is just as important. "Artificial" reverberation and echo effects due to conflict between the natural sound reflected from the walls or ceilings and the amplified sound must be avoided by proper room acoustics and sound system design.

Time Delay

In distributed systems in particular, artificial echo is often a problem. Consider a listener at the rear of a long auditorium which may have used a distributed loudspeaker system for any of the reasons discussed earlier. This listener will hear amplified sound almost instantaneously from the loudspeaker overhead while the natural sound will arrive at some later time, depending on the distance to the platform. This delay in the arrival of the natural sound may be sufficient to cause a discrete echo if the delay is in the order of 65 milliseconds or more; or if the delay is somewhat less than this, the echo can appear as simply a muddying effect on the sound heard by the listener. To resolve this problem requires the introduction of a delay device in the electrical circuit which. in effect, delays the loudspeaker sound so that it arrives at approximately the same time as natural sound. For a very long room, two or more delay circuits may be required, serving several zones along the length of the room. These devices have been used most successfully where distributed loudspeaker systems supplement a central system (e.g., under a deep balcony overhang). Time delay is usually a last resort and may not ever be required if the sound system design is considered in the early design stages of the space.

> (Conclusion Part I appeared in December)



Fig. 8. A line-source or column loud-

PLAN

speaker and its coverage characteristics


WINDOWS WITH BUILT-IN BLINDS CONTROL HEAT, LIGHT

Better control of heat, light and sound is promised with *Amelco* windows of anodized aluminum with two panes of glass separated by a twoinch air space. Between the panes is a built-in venetian blind that is completely hidden when raised.

Because there is no "through" metal in either frame or vent, condensation is kept to a minimum. The double glazing and venetian blind between keep hot and cold air from entering the room. The air trapped between the panes cushions some of the outside noise.

Designed specially for industrial and high-rise air conditioned buildings, the windows pivot completely to allow cleaning from inside the room. The windows can be opened to clean the insides of the panes or change the venetian blind. They are available in sizes up to 7 ft high and 10 ft wide.

Originally made in Sweden, the windows have been used in Europe for 18 years, but are just now available in the U.S. American Elumin Co., 1676 Commerce Dr., Stow, Ohio.



AUTOMATIC CONTROLS CHECK BUILDING SYSTEMS

Recent developments in centralized control concepts and devices for automatically monitoring building systems are being presented to architects and engineers throughout the country by a touring exhibit from Minneapolis-Honneywell.

Among the devices is the Scanalarm (right picture, below) which can keep a continuous watch over 100 remote points, checking any condition which can be indicated by an on-off switch. It can be installed separately or as an integral part of a central control center.

When any check point goes into an off-normal condition, lights indicating the location turn on and a warning buzzer sounds. The buzzer can be turned off, but the lights stay on until the trouble is corrected. Automatic scanning of all points starts when one trouble point is reported and continues until trouble ends. The first wisp of smoke is reported by Honneywell's *Smoke Sentry* (left picture, below). On the left is a light projector which aims a beam of light at a sensor (right). When the beam dims, an alarm sounds at the central control board, while lights pinpoint the location. *Minneapolis-Honneywell, Commercial Div., 2753 Fourth Ave. South, Minneapolis 8, Minn.*

more products on page 172







Institutional Showers

(A.I.A. 35-H-6) Fiat's Wonderwall Commander shower for dormitories and other heavy-duty installations is introduced in a 12-page "plan book" which also gives details and installation layouts of shower cabinets and related products. The Commander is factory fabricated in three sections, plus headrail, designed to be erected on precast terrazzo floor. Fiat Metal Manufacturing Co., Inc., 9301 Belmont Ave., Franklin Park, Ill.*

Aluminum and Alloys

Properties of aluminum and its alloys, wrought and cast, are described in the 1961 edition of "The Aluminum Data Book." The 194-page, hard-bound handbook has 207 tables of data as guides to engineers and designers working with aluminum. Requests must be on letterhead stationery. *Reynolds Metals Co.*, *Dept. PDR-62, Richmond 18, Va.*

Unit Heaters

Gas-fired unit heaters with propeller fans are illustrated in an 8-page bulletin which gives construction and application data. Bulletin A-817. American-Standard, Industrial Div., Detroit 32, Mich.*

Concrete and Lift Slabs

Two booklets are available concerning *Pozzolith* concrete. No. P-36C (A.I.A. 3-B-2) is an analysis of the factors governing high quality concrete production. No. P-61-9 is a four-page study of construction techniques used in building the Huron Towers in Ann Arbor, Mich.—the largest Youtz-Slick lift-slab project to date. The Master Builders Co., Cleveland 18, Ohio.*

Law for Architects

A 26-page booklet discusses problems of liability in design profession, reviews recent changes in A.I.A. contract documentation and points up areas of possible liability. The document is based on a report developed by the E.J.C.-A.I.A. Liaison Committee. Cost: \$1. Engineers Joint Council, 345 E. 47th St., New York 17, N.Y.

Douglas Fir

A revised and expanded edition of the "Douglas Fir Use Book" is now available. This 1961 edition has 326 pages, with new chapters on hyperbolic-paraboloid shells and wood tanks and pipe. New books costs \$5 prepaid, while owners of the 1958 edition can receive the new chapters on request. West Coast Lumbermen's Assoc., 1410 S. W. Morrison St., Portland 5, Ore.*

Electrical Accessories

Emerson Electric's builder products are collected in one 156-page book which includes 267 products introduced during the last year. Lights, fans, heaters, door chimes and intercom systems are some of the products listed. *Emerson Electric*, 8100 *Florissant*, St. Louis 36, Mo.*

Danish Furniture

Original designs by Danish designers are illustrated in a 41-page catalog containing 116 photographs. John Stuart Inc., Dept. DS, Park Ave. at 32nd St., New York 16, N.Y.

Weatherproof Industrial Lighting

A condensed catalog illustrates a variety of weatherproof aluminum fixtures, floodlights and luminaires designed specifically for exposed industrial applications. Catalog B-62. Stonco Electric Products Co., 333 Monroe Ave., Kenilworth, N.J.*

Problem-Solving With Computers

The role of electronic computers in solving complex engineering problems is described in a 134-page manual, "Introduction to Engineering Analysis for Computers" covering the rapid growth of computers, and how engineers can communicate problems to the computer. Technical Publications, IBM, Data Processing Division, 112 East Post Road, White Plains, N.Y.

Adhesive for Old Concrete

How to obtain a sound bond between old concrete surfaces and other materials including metal and glass is discussed in a five-page technical paper describing *Concrete Adhesive* #44-178. The adhesive can be used for all concrete construction. *Better Finishes & Coatings Co., Broad St. and Hepburn Rd., Clifton, N.J.*

Electric Heating and Lighting

Heating of hospital rooms by radiant electric heater panels and details on lighting for industrial uses are covered in a series of booklets. *Litecontrol Corp.*, *Watertown 72*, *Mass.**

Porcelain Enamel Veneer

(A.I.A. 17-A) A four-page brochure describes twelve curtain wall porcelain enamel sandwich panel designs using steel or aluminum. A 2-hour fire-rate panel is included. *Ingram-Richardson Mfg. Co., Beaver Falls, Pa.**

Make-Up Air Heating

Details on direct-fired make-up air heating to replace air exhausted in industrial plants are given in an 8-page bulletin, No. AS-62. Included are suggested layouts, technical and effect on relative humidity. *Maxon Premix Burner Co., Muncie, Ind.*

* Additional product information in Sweet's Architectural File


more literature on page 206

Two-way concrete joists formed by Ceco Steeldomes, create a striking "waffle" pattern overhead in recently completed 22-story Merchandise Mart Building, Atlanta, Georgia.

Edwards & Portman, architects Jack Wilborn, engineer Consolidated Realty Investments, Inc., contractor



You can achieve long spans, heavier loads, unusual ceiling decor, when your designs call for...



Ceco Steeldome 2-way concrete joist construction

There's a trend to two-way dome slab construction. From coast to coast you see "waffle-type" exposed ceilings — in commercial buildings, banks, apartments, hospitals, schools, churches, parking garages — in new buildings of every description. Why? Two reasons: (1) two-way dome slab construction permits economical long spans and heavier loads, and (2) the Ceco Steeldome way of forming this construction offers opportunities for unusual interior styling.

You can create special ceiling effects at low

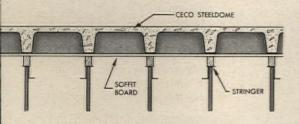
cost by painting the smooth concrete surfaces, or spraying on acoustical material. You can apply acoustical tile-or design for "open" treatment. There are many possibilities awaiting your skill.

For additional information about Ceco Steeldome construction, as well as one-way construction with flangeforms, adjustables, and longforms, ask for your copy of 72-page manual 4002-C, "Monolithic Reinforced Concrete Construction with Ceco Service."

Ceco Steel Products Corporation | 5601 W. 26th Street, Chicago 50, Illinois Sales offices and warehouses in principal cities

steelforms • concrete reinforcing • steel joists • curtainwalls, windows, screens, doors • steel buildings • roofing products • metal lath

In construction products Ceco engineering makes the big difference



You can design for uniform ceiling heights with Ceco Steeldome two-way concrete joist construction.


Dramatic effect is created with "open-grid" used for patio area of North Central High School, Miami, Florida.

Polevitzky, Johnson & Associates, architects H. J. Ross Associates, engineers

H. J. Ross Associates, engineers Thompson & Polizzi Construction Co., contractor



1961 CONCRETE INDUSTRIES* HORIZON IS THE SUCCESS



NATIONAL DESIGN AWARD WINNER—The house chosen by a distinguished panel of architects and builders for its many excellent design features. Prize to architect: trip for two to any place in the world. South Plainfield, New Jersey. Architect: Kuhn & Drake. Builder: R & S Builders

REGIONAL DESIGN AWARDS (\$500.00 cash awards)

EASTERN REGION: Mashpee, Massachusetts Architect: Robert Damora Builder: Emil Hanslin Associates, Inc.

SOUTHEASTERN REGION: Winston-Salem, North Carolina Architect: Don Hines, Stinson-Hall Assoc. Builder: William T. Wilson, Wilson Bros. Lumber Co. MIDWESTERN REGION: Rockford, Illinois Architect: C. Edward Ware, AIA Builder: Wojcik Construction Co.

WEST CENTRAL REGION: Hutchinson, Kansas Architect: Miller, Hiett, Hockett, Dronberger & Arbuckle Builder: Warren Schmitt Construction Co. SOUTH CENTRAL REGION: Odessa, Texas Architect: Peters and Fields Builder: Tadlock Homes, Inc.

ROCKY MOUNTAIN REGION: Lehi, Utah Architect: Dixon and Long Builder: Leland J. Wells

WESTERN REGION: Lynnwood, Washington Architect: Dan F. Miller, AIA & Assoc. Builder: Stewart & Potter

HOMES PROGRAM STORY OF THE YEAR!

Two million people during National Home Week visited 82 model Horizon Homes and got a new idea of the beauty and livability of modern concrete. 16 architects and builders won special awards in design and merchandising competition.

The nation's first Horizon Homes program was an outstanding success! Ask the architects and builders who participated—built homes to their own designs. Before the first weekend was over, nearly all the model homes had been sold.

Across the country, more than 500 reproductions of Horizon Homes have been purchased. One architect-builder team reports it will spend the next year just filling orders for the house displayed. Another team is planning a 130-acre community of modern concrete houses, thanks to the tremendous buyer interest that has been generated.

Everywhere, architects and builders report the effectiveness of the wide publicity and promotional support—the enthusiastic response accorded Horizon Homes.

Again in 1962 architects and builders are offered a big opportunity to team up and share in nationwide programs developed expressly to showcase the freshest ideas in concrete and *help sell more homes*.

For details, contact any office of the Portland Cement Association.



NATIONAL MERCHANDISING AWARD WINNER—The house that received the most effective selling support in the opinion of the special awards jury. Prize to builder: trip for two to any place in the world. Avon, Connecticut. Builder: The Beckenstein Brothers, Green Acres, Inc. Architect: Kane & Fairchild.

REGIONAL MERCHANDISING AWARDS (\$500.00 cash awards)

EASTERN REGION: Erie, Pennsylvania Builder: Pastore Brothers

SOUTHEASTERN REGION: Columbus, Georgia Builder: Ray M. Wright, Inc.

MIDWESTERN REGION: Columbus, Indiana Builder: Charles Gelfius WEST CENTRAL REGION: Springfield, Missouri Builder: Ralph K. Manley SOUTH CENTRAL REGION:

El Paso, Texas Builder: Willis Construction Co. ROCKY MOUNTAIN REGION: Albuquerque, New Mexico Builder: Frank Marberry WESTERN REGION: Lewiston, Idaho Builder: Walter Parr

*Concrete Industries Horizon Homes Program, sponsored by the Portland Cement Association in cooperation with the National Ready Mixed Concrete Association and the National Concrete Masonry Association.

Again WATERLOO

leads in product development with the FIRST ALL EXTRUDED ALUMINUM TYPE D DIRECTIONAL DIFFUSER....

to complement and further enlarge a complete line of registers, grilles and other air diffusion equipment. Waterloo, pioneer in the development of air diffusion equipment in extruded aluminum, now offers the Type D Directional Diffuser, which is easy to install, 1/3 the usual weight and long lasting. These units are shown in the left panel below. Waterloo also makes a wide variety of extruded aluminum units which are illustrated in the right panel below. All Waterloo equipment is performance-proved by Anemostat in the finest laboratories in the air conditioning industry. Catalog 7-61 available on request.



WR 125

When ANEMOSTAT is in sight the system is RIGHT

Anemostat offers a complete range of air diffusion equipment for every engineering and architectural need. You can specify exactly the unit you need for conventional or high-velocity systems. In fact, when Anemostat air diffusers are in sight, you can be sure the system is right.

As a result of scientific research and development — plus experience gained in tens of thousands of installations—we have consistently improved the quality and performance of Anemostat products. There is still no "or equal" for ANEMOSTAT.



ANEMOSTAT CORPORATION OF AMERICA A Subsidiary of DYNAMICS CORPORATION OF AMERICA

Factory and General Offices: 888 North Keyser Avenue, Scranton, Pa. National Sales Office: 25 West 43rd Street, New York 36, N. Y. Representatives in Principal Cities

GLASS DOORS FROM PPG fit any architectural need... beauty, utility, cost

WHETHER you are designing a new building or remodeling an old one, Pittsburgh Plate Glass Company has the widest selection of dependable glass doors for you to work with. Three basic types are available—HERCULITE®, WEST and TUBELITE®.

The clean, simple lines of glass doors from PPG provide a modern look that fits in with today's variety of architectural styles. The distinctive, open quality appearance of these glass doors is friendly and inviting. And their extrastrong construction makes them long lasting and virtually maintenance-free.

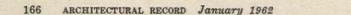
To complete your doorway design plans, PPG offers the widest selection of door frames and door hardware, and the PITTOMATIC[®] Hinge, the automatic door operator that makes it easy for people to walk through doorways. For further details, consult your Pittsburgh Plate Glass Architectural Representative, or look through our catalogs in Sweet's Architectural File.

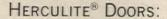
TUBELITE® DOORS:

Exclusive interlocking feature insures the rigidity of these aluminum-framed doors. Exposed seams and fastenings are eliminated by dovetailed, hollow construction. When required a reinforcing structural steel channel is available.

JJJ

J. C. Penney Company, Inc., Columbus, Ohio Architect: C. Melvin Frank, Columbus, Ohio Contractor: W. B. Gibson Co., Warren, Ohio





-

Heavy-duty, all-glass doors of tempered polished plate are four times stronger than ordinary glass of the same thickness. Wide variety of sizes, in thicknesses of $\frac{1}{2}$ in. and $\frac{3}{4}$ in. adapt to any structural requirement.

Chemical

ANK

· · ·

0

Bay City Bank, Bay City, Michigan Architect: Daniels Associates, Ann Arbor, Michigan Contractor: Charles C. Engelhardt Construction Co., Bay City, Mich.

WEST DOORS: Slender metal frames of aluminum, bronze or

stainless steel provide a clean, modern look of quality. The ½-in. thick glass is suspended under pressure within the frame. Result: a solid unit that does not sag.

The Chemical Bank & Trust Co., South Charleston, W. Va. Architect: G. Cameron Hunter, Charleston, West Va. Contractor: R. N. Hewitt Construction Co. South Charleston, West Va.

R

PITTSBURGH PLATE GLASS COMPANY

Paints • Glass • Chemicals • Fiber Glass In Canada: Canadian Pittsburgh Industries Limited

TRUS

1

CQ.



Now you can specify

FASERIT-IT

Revolutionary interior wall surfacing material sprayed on in one fast operation...can replace both painting and plastering at impressive savings of time and money.

Internationally patented mixture of chemical fibres and liquid formula, developed in Europe. Now widely used abroad in homes, schools, theatres, banks, churches, government buildings, hospitals, restaurants, hotels, apartment houses, factories—even ocean liners. Improved U.S. spray system of application cuts costs, adds speed.

All colors. "Plaster-like" textures. Great beauty, incomparable durability. Bonds to all surfaces. Cannot chip, crack, peel, stain, mold or mildew. Fire resistant, nonflammable. Long life—no maintenance—minimum oxidation—abrasion resistant—non toxic—odorless high accoustical qualities. Reduces gamma radiation fall out 60% as much as 3,000 lb. concrete.

ALSO


FASERIT-XT Spray-on exterior wall coating. Bonds to concrete, cinder and concrete block, brick, wood siding, stucco, etc. All colors, decorative textures. Water repellent withstands heavy rains. Can't mold or mildew. Frost proof. Low oxidation. Fills cracks. Resists soot and dust.

-FASERIT-PT

Waterproof spray-on interior-exterior plastic coating. Hard, high-gloss—durable, long-lasting. Replaces "secondary tile" at lower cost in bathrooms, rest rooms, wash rooms and corridors in factories, low-cost housing, etc. All colors—no fading. Impervious to grease, stains, salt water, chlorine, mold, mildew. Bonds to all surfaces —no sand blasting necessary.

FASERIT is available in the U.S. through trained, licensed, franchised applicators, and is setting new standards here in beauty, durability, low cost and speed of application.

> Please write for samples, information, list of applicators



Installation in Phillipsburg Parochial High School, Phillipsburg, N. J. Specifications prepared by Alfred Clauss, Architect, 114 West 8th Street, Trenton, New Jersey.


Bally pre-fab walk-ins all-metal coolers and freezers

Sectional construction! Expandable any time! Costs less than built-ins!*

Newest concept in refrigeration storage makes construction of "built-ins" on the job obsolete. Precision made pre-fab sections permit installation anywhere, any size, any shape. Easy to increase in size or disassemble for relocation. Aluminum or galvanized steel are standard finishes. Stainless Steel and acid-resistant Porcelain also available. All finishes remain sanitary ... odor-free ... rodent and vermin proof.

Free architect's fact file ...

Includes guide for specification writers . . . 16-page Walk-In book . . . portfolio of 48 installation drawings and specifications. Also included is a Walk-In description form to request plans and specifications from Bally engineers for individual installations. Write on your company letterhead.



See Sweet's File section 26a/Ba.

*Based on cost scales in Metropolitan areas.



Bally Case and Cooler, Inc. Bally, Pennsylvania

NOW AVAILABLE!

Standard Specifications and Load Tables OPEN WEB STEEL JOISTS

1962

Edition

OIT

STEEL JOIST INSTITUTE

ATA FRE US

NEW, COMPLETE STANDARD SPECIFICATIONS, and LOAD TABLES

FOR HIGH-STRENGTH OPEN WEB STEEL JOISTS

This 52-page reference manual, reflecting the recently adopted changes in specifications and load tables for three series of high-strength joists, *replaces all previous standards*. The new specifications and load tables cover three series of joists:

J-Series (replacing the old S-Series), based on a design stress in tension of 22,000 psi

LA-Series (replacing the old L-Series), longspan joists compatible with the new J-Series

H-Series (completely new), high-strength joists made from 50,000 psi minimum yield strength steel

This single edition contains all the information needed for the easy, accurate specification of joists to carry uniform loads on spans of up to 96 feet.

Complimentary copies are available on request.




STEEL JOIST INSTITU DuPont Circle Building	
	nplimentary copy of the 1962 edition of the ons and Load Tables.
Name	
Address	
Firm	
City	ZoneState

IN A CLASS BY ITSELF...


TUTTLE & BAILEY AIR DISTRIBUTION EQUIPMENT IS THE MARK OF A MODERN SCHOOL

The broad range of T&B air distribution devices and accessory equipment for heating, cooling and ventilating answers every requirement of the architect, engineer and client. As the largest full-line manufacturer, T&B offers the precise piece of equipment for each job . . . setting the highest standards of appearance and performance.

Write for the name and address of the Factory Office or Sales Representative nearest you.







		Ū	IJ		Г				1	Ľ		Π	
ł					t	H				ł			
F													
F													
				-				119			-		





TUTTLE & BAILEY

Division of Allied Thermal Corporation New Britain, Connecticut Tuttle & Bailey Pacific, Inc., City of Industry, Calif.

Product Reports


continued from page 159

Outdoor Lighting Units

Lighting units engineered for recessing in concrete are built to withstand any weather damage. Square, surface square and recess round units are available. Cast wiring boxes are included. Edwin F. Guth Co., 2615 Washington Blvd., St. Louis 3, Mo.

Metal Sculpture

Sculptor William Bowie uses an oxyacetalene torch to weld different metals into a variety of abstract sculptures, both wall and free standing pieces. Custom designs as well as standard works are available. The picture shows a work of brass plates



mounted on a steel grid composed of steel cut nails brazed together. It is finished with gold and silver aluminum leaf. The Sculpture Studio, 342 E. 56th St., New York, N.Y.

Stained Glass Windows

Stained glass sandwiched between two thin sheets of aluminum into which a design has been cut allows an increase in the practical size of the panel and more dramatic use of color. Metal Art Glass Panels can be made in sections up to 50 sq ft because of the inherent strength of the aluminum sheets. Multiple light planes and degrees of color density can be achieved with canting of the individual pieces of glass. Glass areas appear dark and aluminum has a sheen, making the designs visible regardless of light conditions. Baut Studios. Inc., 1031 Wyoming Avenue, Forty Fort, Pa.

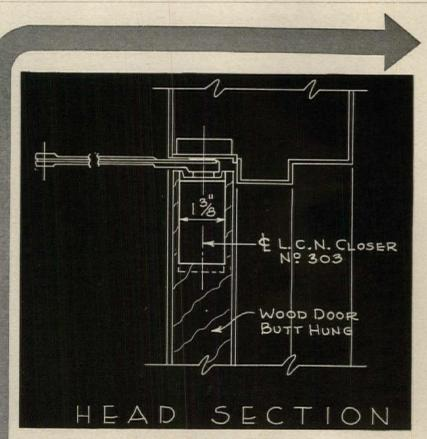
Wall-Hung Furniture-with Walls

System Cado, a line of wall-hung furniture, supplies its own walls by means of matched wood floor-to-ceiling panels which are secured to an existing wall or erected back-to-back to form a partition. The support for the units is provided by vertical rows of holes that border the panels. The oblique holes slant downward 40° . No other securing is needed. Teak and pine panels are currently available. *Royal System*, 1130 Third Ave.,



New York 21, N.Y.

more products on page 180



INSTALLATION DETAILS For LCN Closer Concealed-in-Door Shown on Opposite Page

The LCN Series 302-303 Closer's Main Points:

- 1. An ideal closer for many interior doors
- 2. Mechanism concealed within door; flat arm not prominent, and provides high closing power
- 3. Door is hung on regular butts
- 4. Closer is simple to install and to adjust
- 5. Hydraulic back-check protects walls, etc., on opening
- 6. Available with regular arm, H-90 arm or H-180 arm
- 7. Practically concealed control at little more than exposed closer cost

Complete Catalog on Request—No Obligation or See Sweet's 1962, Sec. 19e/Lc

LCN CLOSERS, PRINCETON, ILLINOIS A DIVISION OF SCHLAGE LOCK COMPANY

Canada: LCN Closers of Canada, Ltd., P. O. Box 100, Port Credit, Ontario



WESTERN AND SOUTHERN LIFE INSURANCE BUILDING, CINCINNATI, OHIO Harry Hake & Harry Hake, Jr., Architects

LCN CLOSERS, PRINCETON, ILLINOIS A DIVISION OF SCHLAGE LOCK COMPANY Installation Details on Opposite Page

There are 27 buildings in the A. Fowler Homes, Memphis, Tennessee. One is an adminis-tration building: the rest residential buildings containing 320 apartments. Walls are of brick veneer concrete block with Keywall in alternate courses,

used to control thermal movement and to serve as a brick tie. Interior walls are of rock lath plaster utilizing Keycorner and Keystrip as reinforcement.


ARCHITECT: Charles S. Peete & Associates, Memphis GENERAL CONTRACTOR: McDonough Construction Co. of Atlanta, Georgia

MASONRY CONTRACTOR: Memphis Masonry Company, Memphis PLASTERING CONTRACTOR: F. M. Gravier Plastering Co., Atlanta

HOLDS THE WALLS OF THE **JOSEPH A. FOWLER** HOMES **TOGETHER?**

WHAT

KEYSTONE STEEL & WIRE COMPANY · Peoria, Illinois



and Keywall

(what else?)

mortar It's a coincidence you should ask about the advantages of Keywall. You can see from the tight pattern that it gives you more mortar locks with block (and/or brick). Which in turn controls shrinkage and thermal movement better,

resulting in greater crack resistance.

And because Keywall comes in rolls, masons lay Keywall in place more easily and quickly.

You might think that you would have to pay more for a masonry reinforcement with such advantages. Not so.



MORE LOCKS TO THE BLOCK with Keywall ... because of the tight-woven pattern, it is impossible for any one strand of Keywall to be subject to the strain of more than two square inches of a block's thermal movement or shrinkage. By dividing the strain into such small segments, Keywall provides greater crack resistance.



PC Pleasing Contour Model

Harmonize your Davidson low-profile ventilation units with the color and design of your building . . .

Your choice of 12 sealed-in colors (special colors to order)!

Strong, durable, fire-resistant housings are maintenance-free . . . deaden sound and with-stand all elements.

Enjoy all these features plus the advantages of a Hyduty Fan under the Housing:

- Famous Davidson rugged construction
- NEMA Standard Motors
 Vibration-isolated
- construction
- Ratings conforming to Standard Test Code

Complete Data Available! Please include name of your engineer so we can send you both the necessary information.





Aiji Tashiro, Architect . Hickory, No. Carolina

For Enduring Charm Specify

Since 1858, Architects have relied upon Fiske for the widest choice of artistic designs, materials, craftsmanship and dependability. Now, more than ever, Architectural Metal Work by Fiske . . . in Aluminum, Bronze, Stainless Steel and Iron . . . represents the finest obtainable.

Architectural METAL WORK by Fiske Aluminum, Bronze

Stainless Steel

and Iron

Write for our complete catalog of designs or send blueprints for quotations.

J. W. Fiske ARCHITECTURAL METALS, Inc. 113-115 Pennsylvania Avenue, Paterson 3, New Jersey EST ABLISHED 1858



NEW 1962 MARLITE CATALOG RIGHT NOW? WRITE NOW!

Room illustrations in full color. Accurate color and pattern reproductions. Complete specs and details on 4' x 8' Deluxe Hi-Gloss Panels, Woodpanels, Marble Patterns, Celestial Patterns, Peg-Board, Fleece and Lace; $16'' \times 8'$ Planks and Random Planks; 16'' square Blocks; $2' \times 8'$ Korelock. They're all in this catalog—write for yours

right now to Marlite Division of Masonite Corporation, Dept. 105, Dover, Ohio.




MARLITE IS ANOTHER QUALITY PRODUCT OF MASONITE® RESEARCH




New Mosaic Medley

in 2'' equilateral triangles of ceramic mosaic gives special vitality to either floors or walls.

Particularly attractive in combination with other simpler patterns.



S90 BLUE-GREEN Triangle Mosaic Medley



S90 PEACH Triangle Mosaic Medley


1" x 1" Medley 3015-VCEA

And the now-famous Mosaic Medley Patterns in 1" x 1" ceramic mosaics, unglazed or glazed.




1" x 1" Medley 3015-VBCA


1" x 1" Medley 3015-VFDA



S90 PINK Triangle Mosaic Medley



S90 BLACK-WHITE Triangle Mosaic Medley



See the "Mosaic Workbook for Architects" in Sweets, call in your Mosaic Representative or write The Mosaic Tile Company, P.O. Box 112, Zanesville, Ohio.



THE MOSAIC TILE COMPANY

Member: Tile Council of America, Inc. and The Producers' Council, Inc.

OFFICES, SERVICE CENTERS: Atlanta, Baltimore, Beverly Hills, Boston, Buffalo, Chicago, Cincinnati, Cleveland, Corona, Dallas, Denver, Detroit, El Monte, El Segundo, Fresno, Greensboro, E. Hartford, Hempstead, Houston, Ironton, Jackson, Miss., Jacksonville, Kansas City, Little Rock, Matawan, Memphis, Miami, Milford, Milwaukee, Minneapolis, New Orleans, New York, Oklahoma City, Philadelphia, Portland, Salt Lake City, San Antonio, San Bernardino, San Diego, San Francisco, Santa Clara, Seattle, Sepulveda, Tampa, Washington, D.C., Zanesville, REPRESENTATIVES: Birmingham, Fair Haven, N.J., Pittsburgh, Spokane, St. Louis, DISTRIBUTORS: Albuquerque, Hato Rey, P.R., Honolulu, St. Louis, Quebec. PLANTS: Corona and El Segundo, Calif., Jackson, Miss., Little Rock, Ark., Matawan, N.J., Ironton and Zanesville, Ohio.

AMERICA IS ENTERING THE CERAMIC TILE AGE



ARCHITECT (500 SUMMER ST.): STERNBACH & RHEAUME, STRUCTURAL ENGINEERS – WEINBERGER, FRIEMAN, LEICHTMAN & QUINN.

ARCHITECT (777 SUMMER ST.): SHERWOOD, MILLS & SMITH, STRUCTURAL ENGINEERS - WERNER, JENSEN & KORST.

One good \$35,000 saving deserves another

.... So they did it again with STEEL

Steel STANDS for the future

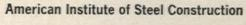
F. D. Rich Company specified STEEL in an attractive five-story office building they built and financed at 500 Summer Street in Stamford, Conn. They saved almost \$10,000 in construction costs alone.

But also the building was ready for tenants two months earlier than possible with other materials — providing earlier income for the owner than expected.


The Rich Company, with an annual volume of over \$20,000,000, promptly put up another with the Presidential Realty Corp. It is at 777 Summer Street. Naturally the new building is STEEL and the savings matched the savings down the block. Here's what using steel meant to the owner:

Savings in construction costs in the first office building	\$ 9,375
Two months earlier rental	
income	\$26,000
	\$35,375
Same savings repeated in the	
second office building	X 2
Total saving	\$70,750

It pays to build in STEEL — -for lower construction costs and earlier completion.



101 Park Avenue, New York 17, N. Y.



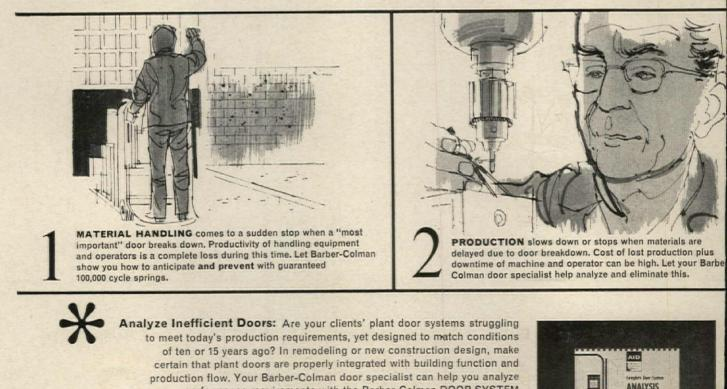
Analyze Inefficient Doors in the buildings you are designing, have you studied these 8 areas for reducing operating cost with increased door efficiency?

Plant doors will affect operating profit. They can make money or lose money for your client. They will substantially affect flow of material, productivity of people and machines, environmental control, and maintenance.

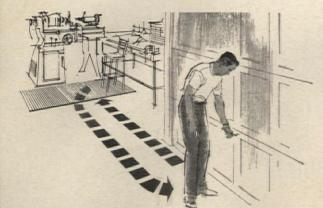
×

Barber-Colman's AID* Plan helps you provide your client a properly planned, highly efficient door system requiring minimum maintenand . . . helps keep production on the move, adds a extra measure of quality control to his operatio

An analysis of these 8 areas will help yo accurately identify product performance requir ments . . . provide maximum operating efficient and value for your clients.




Analyze memcrent Doors: Are your clients plant door systems strugging to meet today's production requirements, yet designed to match conditions of ten or 15 years ago? In remodeling or new construction design, make certain that plant doors are properly integrated with building function and production flow. Your Barber-Colman door specialist can help you analyze performance requirements with the Barber-Colman DOOR SYSTEM ANALYSIS—a detailed, 41-point check list. It will help you prevent door inefficiencies, reasons for excessive door repair and maintenance, bottlenecks in material handling, and possible unnecessary loss of productive manpower. *Anticipate* and *prevent* unnecessary plant-operating costs with Barber-Colman's AID* Plan. Call today (see yellow or white pages) or write us direct.



"WALKING LABOR" costs mount up fast. When a man leaves a production job or material-handling unit simply to open/close doors your client has another indirect cost. Barber-Colman strategically located switch controls and job-engineered electric operators provide the solution.



CONDITIONED AIR may be necessary to maintain accurate quality control for a product. Provide complete sealing protection with Barber-Colman Cam Action doors.



EMPLOYEE HEALTH, COMFORT are affected by the efficiency of a plant's doors. Barber-Colman AID* Plan assures employee protection and increased productivity for your client.



HEATED OR COOLED AIR is expensive to make, important to save. Do doors seal tightly, or are profits leaking out through "holes" you don't see? Seal the "holes" with Barber-Colman Cam Action doors and specially insulated sections.



MAINTENANCE costs go down ... drafts, contaminated air, dirt, dust, grit are sealed out with Barber-Colman controlled operation and tight sealing.

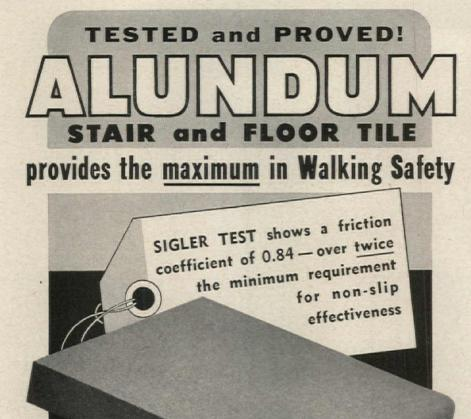


ACCIDENTAL DAMAGE, INJURIES are caused when doors are inefficiently planned or operated. Anticipate and prevent these dangerous occurrences and unnecessary costs with the Barber-Colman AID* Plan.



BARBER-COLMAN COMPANY, DEPT. P 21, ROCKFORD, ILLINOIS





Recent tests conducted by an

independent research laboratory show that ALUNDUM Stair and Floor Tile with 65% * aluminum oxide abrasive (minimum) has a Sigler Test coefficient of friction of 0.84 (leather heel, wet) — over twice the 0.40 figure required by the U. S. Government and industry for slip-resistant water emulsion floor wax.

The extremely hard, tough ALUNDUM (aluminum oxide) abrasive is a homogeneous part of the entire structure of each tile, making stair nosings, vital walkways and ramps permanently non-slip, extremely wear-resistant and with a surface free from grooves and corrugations that can catch heels and cause tripping accidents.



NORTON COMPANY WORCESTER 6, MASS. *Abrasive content of ALUNDUM Tile varies from 65% to 80% depending on the color.

Send for catalog on Norton products for WALKING SAFETY. Ask for form 1935 AR

ALUNDUM stair and floor tile is providing walking safety and durability on stairways in the subways of New York, Chicago and Toronto.



ALUNDUM AGGREGATE for Terrazzo and Cement
 ALUNDUM STAIR and FLOOR TILE
 ALUNDUM and CRYSTOLON Non-slip Abrasives


Product Reports continued from page 180

Polarizing Building Panel

A glass fiber reinforced, acrylic-modified polyester is the material used in a translucent, structural building panel designed for use in industrial and institutional installations where vision is important. Because the panel polarizes the light, it reduces both direct and reflected glare. Structoglas, Inc., Cleveland, Ohio.

Air Vent for Movable Walls

Air vents which permit air circulation while preventing sound passage are designed to fit over movable walls. The units fit into the space of



a standard 24 by 24 in. tile, and can be relocated whenever the wall is moved. *Industrial Acoustics Co.*, *Inc.*, 341 Jackson Avenue, New York 54, N.Y.

Lock Control

A full size pin tumbler lock mechanism which can be changed quickly from door to door answers the problem of former tenants of office buildings and apartments who retain keys. The cylinder is removed inserting a special control key. The locking mechanism can thus be moved to another lock within a building eliminating the need for rekeying. Yale & Towne, Chrysler Bldg., New York 17, N.Y.

Light and Air

One fixture combines an air diffuser by Anemostat Corp. and a fluorescent luminaire by Westinghouse. There is a double wall of metal with an air space between the diffuser and the luminaire, increasing lamp life and preventing discoloration and dirt. The fixture is offered in four foot lengths and one- or two-foot widths. Combined depth is 5½ in. Westinghouse Lighting Div., Edgewater Park, Cleveland, Ohio

more products on page 190



New, \$2,000,000 Harrelson Hall at N. Carolina State College, the country's only round classroom building. Architects: Holloway-Reeves and E. W. Waugh, Raleigh, N.C. General Contractors: T. A. Loving and Company, Goldsboro, N.C. Painting Contractor: Brewer Paint & Wallpaper Co., Rocky Mount, N.C.

Who's next for color-planning help from the Man from Devoe?

Everywhere you look at North Carolina State you see buildings beautified and protected with Devoe paints



Construction contracts for N.C. State's newest building, Harrelson Hall, were hardly begun when the local Devoe Architectural Representative made the

Boyce Thomas, Devoe Archi- complete Devoe tectural Representative. Mr. Library of Colors® tects in eastern North Carolina. available to the architects and to the Brewer Paint & Wallpaper Co., the painting contractors. Paints chosen for Harrelson Hall consisted of Devoe Vinyl Wonder-Tones, Velour Alkyd Flat (Odorless), and Velour Satin Eggshell.

Harrelson Hall is the eleventh campus


building to be color planned with the cooperation of a MAN FROM DEVOE. The firms responsible for these other painting contracts included the William A. Pahl Co., J. D. Starkey Painting Co., and A. B. Whitley, Inc., as well as Mr. Brewer's organization.

The Devoe Architectural Service offers you a storehouse of information. It includes the Devoe Library of Colors with over 1,000 modern colors, in both interior and exterior finishes . . . perfect matching and mixing . . . generous paint color samples, and much more.

Will you be next to call on the MAN FROM DEVOE? There's no cost or obligation whether your project is industrial, commercial, institutional, or residential. To reach the Devoe Architectural Representative in your area, write or phone: Devoe Architectural Service at your nearest Devoe office.

Please send me the free RAINBOW SELECTION of 300 "thought-starter" colors chosen from the Devoe complete Library of Colors®.
Name
Company
Address
CityZoneState





ECONOMY IN APARTMENT HOUSE CONSTRUCTION



Substantial savings in both cost and time were effected by combining Jones & Laughlin lightweight sections with reinforced concrete and structural steel frames in the construction of the 9-story 11 Slade Apartments for Mullan Contracting Company of Baltimore. Mr. Thomas F. Mullan, Jr., reported that the design enabled his firm to complete one floor every four days instead of the six usually required for a job of this size.

In the construction of the apartment, 2-story steel columns were set in place immediately followed with column ties and wind bracing. Girders were reinforced concrete members, formed between columns through the use of Junior Channel forms supported on removable column seat angles.

The 12" Junior Beams and 14" Light Beams used as secondary floor members were spaced on top of Junior Channel girder forms at 243/4" flange-to-flange, and extend 4" into each concrete girder. After aligning columns and placing intermediate supports under the girder forms, cast iron clips (known as "K-Clip") were hooked over the top flanges of the J&L Junior Beams on approximately 30" centers. Plywood forms supported on the protruding tails of the K-Clips form the concrete floor slab. With the K-Clip System, the concrete slab is in contact with the top and sides of the flanges of the floor beams, providing lateral bracing during construction and a rigid finished floor. Easy removal of the forms and re-use after cleaning provide real savings in form cost.

To complete the J&L Junior Channel girder forms, prior to placing of girder reinforcing and wire mesh in the floor slab, removable metal bulkheads were placed between the floor beams.

The ease of handling lightweight steel beams, the re-use of all forms and the time savings in forming and stripping the concrete slabs all combined to produce outstanding economy.

Another attractive Mullan apartment, 3900 North Charles in Baltimore, is now being constructed, utilizing the same cost-saving design features used in the 11 Slade Apartments.

Jones & Laughlin Steel Corporation

INCOME DELET

3 Gateway Center, Pittsburgh 30, Pennsylvania



Architect—Joseph Foutz Structural Engineer—Edward S. Klausner Associate Engineer—Wallace & Gutberlet



THE CLIENT IS PLEASED





Moore-McCormack Lines Inc. Brooklyn Terminal, New York Arch./Engr.-Miles A. Gordon Contr.-Nadel-Baxendale, Inc.

Since 1958 this modern pier has helped Moore-McCormack increase the speed and efficiency of its cargo service to all points of the world. The Balfour Rolling Steel Doors installed in cargo openings in the pier shed have stood up under the rigorous conditions of pier operation.



Catalog in Sweet's or write: WALTER BALFOUR & CO. INC. doc-port[®] doors steel service doors automatic fire doors pygmee[®] counter doors steel grilles

Brooklyn 22, N.Y.

5

Product Reports

continued from page 186

Rubber Stamps for Drawings

Rubber stamps for use on drawings and presentations include trees, shrubs, cars, people, etc. of various sizes. Soren Stamps, 510 Park Blvd., Merchantville 10, N.J.

Vinyl Wall Coverings

Co-ordinated schemes are included in the new series of 17 vinyl wall covering designs which "range from the formal to the whimsical with patterns for every room in the house."



The covering, made of Monsanto Chemical Company's Ultron vinyl plastic, resists fading and is washable. Fabritate Inc., 515 Madison Ave., New York, N.Y.

Concrete and Masonry Coating

A liquid, water-resistant coating designed to seal honeycombed concrete and porous masonry block surfaces can be brushed over old coatings or paints. It fills all pores and cracks and levels itself into a smooth finish coat, even on vertical surfaces. Drying time is 10 minutes. *Plas-Chem Corporation, 6177 Maple Street, St. Louis 30, Mo.*

Plastering Made Easy

Now available throughout the country is *Pinholath*, a lath base designed for machine application of gypsum plaster. Tiny pinholes permit the lath to absorb water rapidly to improve the plaster bond. Lath provides a one-hour fire resistance rating, and may also be used in hand applications. *Bestwall Gypsum Co.*, 120 *E. Lancaster Ave., Ardmore, Pa. more products on page 194*

IF THE NEW GYM FLOOR BECOMES SLIPPERY.

WHOSE REPUTATION WILL SUFFER?

Stop floor problems before they begin by specifying a floor maintenance program!

Only a year old, but the gym floor looks as if it has been around for at least ten years. Why? Maintenance products that weren't quite right couldn't save the new look. But try and prove to others that poor maintenance is at fault. Other possibilities are usually mulled over first. The wood floor was incorrectly installed. And so on ... ad infinitum!

This is why Huntington suggests that you specify a complete floor maintenance program for all the floors in the new building. And specify this complete program before the building is constructed; before people who are not experts ruin the floors. Our representative, the Man Behind the Huntington Drum, will be happy to assist you at no obligation. He has had much experience solving (and preventing) floor maintenance problems. And the wide range of Huntington maintenance products for all types of floors has been tested by both time and highly-skilled laboratory technicians. Look for our representative's name, address and telephone number on the back of our insert in Sweet's Catalog, or write us.



Please send the following:

- ☐ Your folder with complete floor maintenance specifications and descriptions of Huntington floor care products
- The new Huntington Gym Floor Manual
- Have your representative contact me.

NAME

Tear out this coupon and attach it to your firm letterhead for more information.

Where research leads to better products... HUNTINGTON


HUNTINGTON 🚍 LABORATORIES • HUNTINGTON, INDIANA • Philadelphia 35, Pennsylvania • In Canada: Toronto 2, Ontario

In school construction—glass meets the challenge of bright young minds

This attractive Illinois high school is another example of the creative scope glass gives in designing distinctive and functional school buildings.

The abundance of light that comes through the Pittsburgh Polished Plate and PENNVERNON[®] Window Glass makes classrooms invitingly bright . . . makes them feel more spacious. In the corridors, tough, impact-resistant HERCULITE[®] Tempered Plate Glass provides safety and withstands day-inday-out traffic.


For the complete story about PPG products especially suitable for schools, see your Pittsburgh Architectural Representative—or consult our catalogs in Sweet's Architectural File.



A look through this PENNVERNON Window Glass provides an unusually clear and precise view of the school courtyard.

Interesting design pattern is achieved with a combination of Pittsburgh Polished Plate Glass.





Walls of Pittsburgh Plate Glass and HERCULITE Tempered Plate Glass provide protection against everyday use and make for lively and bright surroundings. Proviso West High School, Hillside, Illinois. Architect: Perkins & Will, Chicago, Illinois. Contractor: Power Construction, Oak Park, Illinois.

These dependable glass products from Pittsburgh Plate Glass Company give you the freedom of expression you seek in designing schools for beauty, function and durability:

SOLEX®

green tint, heatabsorbing, glare-reducing glass

PENNVERNON® WINDOW GLASS window glass at its best

SOLARGRAY®

neutral gray, heatabsorbing, glare-reducing plate glass

PENNVERNON GRAYLITE™ tinted, glare-reducing

window glass

SPANDRELITE® heat-strengthened glass with ceramic color fused to the back

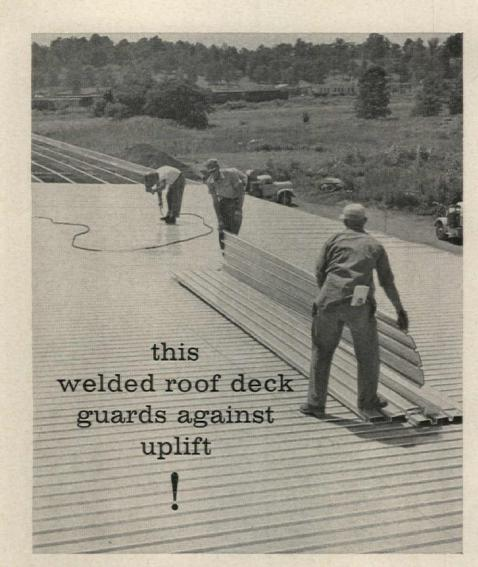
HERCULITE® shock-resisting tempered plate glass TWINDOW[®] world's finest all-weather insulating glass

POLISHED PLATE GLASS for clear, undistorted vision



PITTSBURGH PLATE GLASS COMPANY

Paints • Glass • Chemicals • Fiber Glass In Canada: Canadian Pittsburgh Industries Limited



STEEL makes the difference

Steel roof deck has the inherent strength of steel. And it is also anchored by welding to the supporting framework.

Welding patterns provide a gross wind uplift resistance of 45 pounds per square foot for eave overhang; 30 pounds per square foot for all other roof areas.

The uplift resistance is sufficient to withstand hurricane forces. This has been proven on actual jobs in coastal regions. Steel deck provides a lateral diaphragm that distributes the horizontal forces of wind and seismic thrust. It also provides lateral restraint to top chords of supporting steel structural members.

Resisting uplift and lateral loads is just one advantage of steel roof deck. Others are detailed in specific product catalogs available upon request to any member company of the Metal Roof Deck Technical Institute.



METAL ROOF DECK TECHNICAL INSTITUTE 53 W. Jackson Blvd., Chicago 4, Illinois

Airtherm Manufacturing Co., St. Louis 10, Mo. • Bowman Steel Corporation, Pittsburgh 30, Pa. Ceco Steel Products Corporation, Chicago 50, III. • Fenestra Incorporated, Detroit 11, Mich. Granco Steel Products Company, Granite City, III. • Inland Steel Products Company, Milwaukee 1, Wis. • Macomber Incorporated, Canton 1, Ohio • The R. C. Mahon Company, Detroit 34, Mich. Plasteel Products Corporation, Washington, Pa. • Republic Steel Corporation, Truscon Division, Youngstown 1, Ohio • H. H. Robertson Company, Pittsburgh 22, Pa. • Southwest Steel Products, Houston 7, Texas • United States Gypsum Company, Chicago 6, III. • Wheeling Corrugating Company, Wheeling, W. Va.

Product Reports

continued from page 190

Modular Lighting Fixture

A modular lighting fixture with twin prismatic lenses combines good light and pleasing appearance. The surface-mounted unit measures 4 by 2 ft, housing four fluorescent lamps in two acrylic plastic lenses. The fixtures can be joined mechanically and




electrically in a number of patterns. Prisms molded in the surfaces of the lenses bend most of the light downward into the work zone, avoiding glare by preventing light from shining directly into people's eyes. The prisms eliminate shadows and uneven lighting. Holophane Co., Inc., 342 Madison Ave., New York, N.Y.

Versatile Air Conditioner

A fan coil unit for air conditioning can be put almost anywhere—indoors, outdoors; vertically in either an upflow or downflow position, or horizontally from the ceiling or from a wall mount. Model 1456 is 57 in. high, 24 in. wide and 25 in. deep. Chrysler Corp., 1600 Webster St., Dayton 4, Ohio

Cork Wall Covering

A line of imported natural cork wall coverings consists of four styles, in dark and light finishes, smooth and



rough textures for a variety of decors with sound-softening qualities. *Maharam Fabric Corp.*, 130 W. 46th St., New York 36, N.Y.

more products on page 198

Sylvania Announces a Dramatic Breakthrough in the Field of Illumination with PolRized Light

Now you can *improve Visual Effectiveness* 100% through the use of Sylvania Lighting Fixtures with multi-layer PolRized Panels.

This new development reduces "veiling glare," sharpens contrast and improves vision. Write today for complete data.

SYLVANIA LIGHTING PRODUCTS A Division of SYLVANIA ELECTRIC PRODUCTS INC. One 48th Street, Wheeling, West Virginia



PROBLEM

Provide an air conditioning system that will give each occupant of Boston's Statler Hilton Hotel the exact climate he wants...even under part-load conditions.

SOLUTION the exclusive YORKAIRE that provides simultaneous

This major advance was pioneered by York; and York has furnished six times as many of these systems as all other companies combined. It is the first perimeter system that heats and cools at the same time—without complicated central plant zoning or extra ductwork. Every perimeter space is an independent zone.

This modern way to air condition solves the problems arising from varying occupancy and solar factors, when some occupants will require heating, others cooling—at the same time. The YORKAIRE Three Pipe Induction System* provides instant response to these varying needs in any season of the year.

Pioneered by York, the YORKAIRE Three Pipe System uses one pipe for chilled water supply, one for hot water supply, one for return. A special valve admits just the right amount of chilled or hot water—from full flow to trickle to no flow—to each room terminal. There is no mixing of the hot and cold water supply, no bucking heating with cooling. The results are improved comfort for occupants, lower heating and cooling costs for owners.

The system is flexible, may be applied in either induction or fan-coil installations. For induction systems, less primary air fan capacity is required and no







Three Pipe Air Conditioning System heating and cooling !

return ducts are needed . . . so there is considerable space-saving as well as reduced installation and fan power costs.

Plan ahead with York when you plan air conditioning for any type of building. For over 75 years, York has pioneered major advances in conditioning air for comfort and process. For complete facts on the YORKAIRE Three Pipe System—and a list of major buildings where it has been installed—see your York Representative; or write York Corporation, York, Pennsylvania. *Patents Pending



THE QUALITY NAME IN AIR CONDITIONING AND REFRIGERATION




A York SUNLINE Roof Top Air Conditioner solves the problem of heating, cooling, dehumidifying a singlestory commercial building. Installed on the roof, it takes no usable floor space!

Product Reports


continued from page 194

Electronic Light Dimming

Silicon controlled electronic dimming systems for fluorescent and incandescent lights are compact enough to fit in a standard light switchbox. A quiet toggle switch on the incandescent unit allows current to be turned on or off with the dimmer dial in any position. The fluorescent system has a separate on-off switch. *Thomas In*-



dustries Inc., 207 East Broadway, Louisville 2, Ky.



Both the No. 150S and No. 185S letter boxes have cast bronze doors and frames for durability and lasting good looks. Flush hinges make hinge pins inaccessible. Flush closing doors discourage tampering.

Corbin Horizontal-Type Letter Boxes approved by Post Office Department for apartment houses

According to POSTAL MANUAL 155.6 (9-25-61) the Corbin horizontal-type letter boxes are approved as mail receptacles by the Post Office Department. A copy of this manual, Post Office Services Transmittal Letter 100 is yours for the asking from Corbin Wood Products Division.

IMPORTANT ADVANTAGE OF HORIZONTAL TYPE

The 14¼" capacity required is in depth, rather than height, resulting in space saving of lobby wall which is most important in larger apartment houses. A maximum number may be installed in a limited area of wall space without sacrificing the over-all cubic measurements of the receptacle. Send for PLANNED MAIL HANDLING FILE, Department F1.





Combination Heating and Cooling

Fedder's Vectormatic combines both convector radiator and through-thewall air conditioner in a compact cabinet which fits under standard windows. Wide choices in convector section sizes, air conditioner chassis and cabinet sizes' with variations in cooling and heating capacities are available. Although the heating and cooling sections are incorporated in one cabinet, both operations are independent. Fedders Corp., 58-01 Grand Ave., Maspeth 78, N.Y.

Glass Fiber Doors

Lightweight, translucent glass fiber panels are used for residential garage and commercial doors. The



doors have aluminum frames, and panels come in several pastel colors. Raynor Mfg. Co., Dixon, Ill.

Safety Lighting

Electroluminescence is used in safety lighting devices by Westinghouse and Solar Sonic Devices, Inc. A steplight for use on stairways is less than $\frac{1}{2}''$ deep and can be mounted nearly flush on existing stair risers. A weatherproof unit can be built into stone or brickwork for identifying outdoor walks or stairs. Exit signs using the *Rayescent* panels can give better visibility under smoky conditions and use little power. Westinghouse Electric Corp., Lamp Div., Bloomfield, N.J.

Maintenance-Free Plywood Siding

Hypalon, a synthetic rubber by the DuPont Co., is permanently bonded to plywood siding to provide house exteriors in a variety of colors. The tough surface eliminates on-site painting expense. The product is sheathing and siding in one piece. *Georgia-Pacific, Equitable Bldg.*, *Portland 4, Ore.*



Architects: Diehl & Diehl, Inc., Detroit, Michigan Structural Engineer: R. H. McClurg Associates, Inc., Detroit, Michigan General Contractor: Walter L. Couse & Co., Detroit, Michigan

Creative architects use monolithic reinforced concrete for buildings of distinction. Offering dramatic proof of this material's greater flexibility, is the new St. Clements Church in Center Line, Michigan. Monolithic reinforced concrete permitted the architects to design this unique shell roof and achieve a structure projecting unusual warmth and beauty both inside and out.

On your next project, design with greater freedom — design for monolithic reinforced concrete construction.



Concrete Reinforcing Steel Institute 38 South Dearborn Street Chicago 3, Illinois





Carthage Junior-Senior High School, West Carthage, New York. Architect: Sargent, Webster, Crenshaw & Folley, Syracuse, New York. Contractor: John W. Rouse Construction Co., Gouverneur, New York. Photograph by: C. V. D. Hubbard.



St. Theresa Chinese Catholic Mission, Chicago, Illinois. Architect: Kefer and Cronin, Chicago, Illinois. Contractor: Ashland Construction Co., Chicago, Illinois. Photograph by: Hedrich-Blessing.

any curtain wall worth custom designing is worth Lupton undivided responsibility

Let your imagination go on custom aluminum curtain walls. LUPTON can follow through completely!

Our custom-produced units give functional versatility for any project, however large. You get wide latitude in expression, planning and form . . . as well as in colors, finishes and textures. Your ideas are creatively translated into facades precisely as you visualize them. And with one source of responsibility, from your final design to the final installation.

As you develop your designs, LUPTON project engineers are available to work closely with you, advising on or coordinating the manufacturing processes involved. Then LUPTON curtain wall craftsmen produce your designs exactly as conceived. Finally, skilled LUPTON field supervisors direct the installation with speed and efficiency for maximum savings to you and your client.

Financial responsibility is equally assured. LUPTON is a solidly established company that stands behind all jobs. Our reputation for reliability goes back 25 years.

Investigate all the advantages of LUPTON ability and total services as they apply to your current or future projects. See Sweet's Architectural File (sections 3 & 17) for the Michael Flynn Aluminum Curtain Wall and Window catalogs. A call to the nearest LUPTON representative (see Yellow Pages under "Windows— Metal") will bring fast action without obligation.

LUPTON

IICHAEL FLYNN MANUFACTURING COMPANY

Main Office and Plant: 700 East Godfrey Avenue, Philadelphia 24, Pa., West Coast Office and Plant: City of Industry (Los Angeles County), California. SALES OFFICES: Stockton, California; Chicago, Illinois; New York City; Cleveland, Ohio; Dallas, Texas. Representatives in other principal cities.




hospital people want

OF ALL THE MAGAZINES PUBLISHED for hospital administrators, their department heads and other hospital personnel, only THE MODERN HOSPITAL sells every subscription at the full published price without special inducements of any kind. This evidence of "wantedness", coupled with a long history of steadily increasing subscription sales, indicates that more and more hospital people want THE MODERN HOSPITAL—because they find it not only helpful in their work but interesting and exciting, alert and competent in its reporting of facts, ideas, opinions that make more competent the exacting, interesting and challenging business of running the nation's hospitals.



F. W. DODGE CORPORATION A McGraw-Hill Company


The Modern Hospital 919 N. MICHIGAN AVENUE, CHICAGO 11, ILLINOIS



Post-Tensioned Concrete Floors for new school

Floors were poured in sections. As concrete in each section reached 3500 psi, post-tensioning was applied. Thickness of floors varied from 6" to 12".

Architect's sketch of nearly completed structure. Note effect of overhang of haunched floors. Folded plate roof for the gymnasium was chosen for its economy and compatibility with the floor design. The plates, which have a 64' span and 24' width, were made with Lehigh Early Strength Cement.



• For both economy and looks, an ingenious floor and roof design was created for Colby, Kansas' new Junior High School. Lightweight post-tensioned haunched slabs made possible a savings in material costs and provided great flexibility in the allocation of floor area. A folded plate roof for the gymnasium adds to the fresh overall appearance of the finished job.

Lehigh Early Strength Cement speeds winter construction. To meet the fast winter construction schedule, the use of early strength cement in the slabs was, in the contractor's words, "The only answer consistent with economy." With Lehigh Early Strength Cement, the slabs reached tensioning strength in one half the usual time, keeping the job on schedule with multiple use of a single set of forms. In addition, the reduced curing time meant savings on *winter* protection costs.

This job is another example of how

modern concrete construction and Lehigh Early Strength Cement offer almost unlimited opportunities for design freedom, construction economy and attractive appearance. Lehigh Portland Cement Company, Allentown, Pa.

Architect: Mann and Company, Hutchinson, Kansas Contractor: L, R. Foy Construction Co.,







Concrete for first and second floor and roof was made with a lightweight aggregate and Lehigh Early Strength Cement. The haunched

design added to the overall architectural effect as well as contributed to the saving of materials. Lehigh Mortar Cement was used for all masonry.



Going up all over America? Sargent

Never before have function and beauty been so perfectly wed in four architectural lock lines. IntegraLock, a modern mortise lock. MagnaLock, the ultimate for those who prefer a heavy duty bored lock. SentryLock for reliable standard duty. And a full range of mortise locks

with new sectional trim — as up-to-date as tomorrow Sargent locksets are available with metal finishes o citing new Delrin[®] knobs and fired copper roses. Ch from the widest variety of functions and fashion des Mix 'em or match 'em, but choose Sargent — a si

Mortise lock

MagnaLock

natched line of newest fashion locksets

rce of quality and responsibility for almost 100 years. r more information see your Sargent supplier or write rgent & Company, New Haven 9, Connecticut. In nada write: Sargent Hardware of Canada Ltd., Peterrough, Ontario.





ADT Protection in the plans

Put

It makes sense for architects to specify ADT automatic protection systems before construction.

Devices and wiring can be installed more economically and with a minimum of exposure to public view.

Burglary, vandalism and fire will be minimized from the day of occupancy.

Under an ADT service contract, protective systems are fully maintained, tested and inspected freeing your client from these responsibilities.

Architects and engineers are invited to call the ADT office listed in the Yellow Pages for free consultation and catalog information. Or see Sweet's File, Section 34-a.

COMPLETE PROTECTION through AUTOMATIC DETECTION

ALARMS FOR:

Fire Burglary Sabotage Holdup Smoke Intrusion

SUPERVISION OF: Sprinkler Systems Industrial Processes Heating Systems Pumps and Power Watchmen and Guards

AMERICAN DISTRICT TELEGRAPH COMPANY 155 Sixth Avenue, New York 13, N. Y.

Office Literature

continued from page 160

Safety Washing Equipment

Emergency deluge showers, aerated eye and face wash fixtures, and water spray accessories for use where fire, acids, dust and similar hazards exist are described in a 28-page catalogue. Speakman Co., 30th & Spruce St., Wilmington 99, Del.*

Air Handling

Manual 96-387 gives mechanical specifications, capacity information and performance data on Acme air handling equipment. Tables, charts and graphs supplement the text. Acme Industries, Inc., 600 N. Mechanic St., Jackson, Mich.

All About Plywood

An eight-page guide to plywood describes the different kinds, and what type should be used for particular jobs. Single copies are free until April 1; after that they will be 15 cents each. Small Homes Council-Building Research Council, University of Illinois, Urbana, Ill.

Light Troffers

(A.I.A. 31-F-23) A brochure is available illustrating Litecraft's new Imperiale series of architectural troffers. Notes on speeding installation are included. Litecraft Mfg. Corp., 100 Dayton Ave., Passaic, N.J.*

Designing with Laminates

(A.I.A. 23-G & 35 C-12) Detailed drawings and special information are included in a 24-page booklet on *Micarta*, high pressure laminated plastic. Westinghouse, Micarta Div., Hampton, S. C.

Steel Joist Specs

(A.I.A. 13-6) Revised standard specifications and load tables for highstrength open web steel joists are available in a 52-page manual. Steel Joist Institute, Suite 715, DuPont Circle Bldg., Washington 6, D.C.*

Roofing and Siding Panels in Color

Two booklets describe Rigidur panels in aluminum and steel with baked-on vinyl enamels available in eight colors. Aluminum Products Co., Inc., 428 Race St., New Orleans 13, La.*

*Additional Product information in Sweet's Architectural File

more literature on page 214





easy mounting on wood, glass, steel or masonry with the **BOSTON** MOUNTING KIT



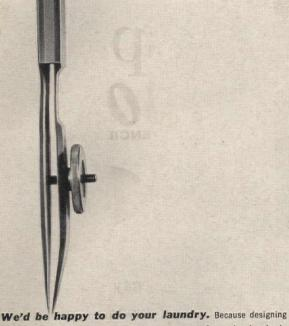
guaranteed quality

Boston Pencil Sharpeners are made to meet today's high standards for schools. There's a Boston model for every need.

Boston's strong, all-metal construction provides longer service with less maintenance. And all sharpener bases are guaranteed not to break.



Write today for information and prices. C. HOWARD HUNT PEN CO., CAMDEN 1, N. J.



laundries is a specialized activity at American. Our extensive background in planning and equipping laundries will guarantee your clients the most favorable economics in terms of investment, operating costs, production and quality of work. When your building project includes a laundry department . . . it's a job for American. Call one of our nearby offices or representatives (see the yellow pages), or write for complete information. (7)

You get more from merican American Laundry Machinery Industries, Cincinnati 12, Ohio See our catalog in Sweet's

We'd be happy to do your laundry.

Because helping architects plan laundries is a specialized activity at American. We provide you with a complete service that includes survey engineering, detailed plans and specifications, supervision of equipment installation, plus nationwide service facilities to guarantee your clients continuous fine performance of all laundry equipment.

When your building project includes a laundry department . . . it's a job for American, Call one of our nearby offices or representatives (see the yellow pages), or write for complete information.



1 dot 1 dat 1 dat



一次

We'd be happy to do your laundry.

Because designing laundries is our business at American. We are intimately familiar with the many important factors which determine size, layout, cost, personnel and type of equipment best suited for any proposed laundry facility. More important, we will furnish every bit of information you need to incorporate an efficient, space-saving laundry into your overall building design.

When your building project includes a laundry department . . . it's a job for American. Call one of our nearby offices or representatives (see the yellow pages), or write for complete information.




See our catalog in Sweet's



da """

American's service adds value to every dollar your clients invest in laundry equipment. Ours is a never-ending, personal service based on a staff of experienced, direct-from-the-factory representatives, working out of local offices throughout the country. These men are backed by a corps of survey engineers and field service engineers as well as nine strategically located parts depots. . We at American have specialized in planning, equipping and servicing laundries for over 93 years. With American you are secure in the knowledge that there will always be an experienced hand nearby, ready to assist you or your clients with any laundry problem that may arise. (2)

You get more from merican American Laundry Machinery Industries . Cincinnati 12, Ohio See our catalog in Sweet's "When we put in the Payroll Savings Plan...



"It fitted into our operation perfectly...

"I had an idea it might be a bit complicated to install the Payroll Savings Plan. Seeing all our people, explaining how it operates, pointing out its advantages. But the way it worked out it was simplicity itself.

"All we did was contact our State Savings Bonds Director. He outlined the campaign for us, working through the bond officer we appointed. A short, company-wide person-to-person canvass was set up—and the results were absolutely amazing. Some of our people told us later that since they found out how convenient it is to save *regularly* through the Payroll plan they have actually increased other investments, too!"

When your company has a flourishing Payroll Savings Plan for U.S. Savings Bonds, participating employees have the added satisfaction of helping to keep America strong. For prompt, friendly help in setting up a Payroll

For prompt, friendly help in setting up a Payroll Savings Plan in your organization, contact your State Savings Bonds Director. Or write Savings Bonds Division, U.S. Treasury Department, Washington, D.C.

ALL U.S. SAVINGS BONDS - OLD OR NEW - EARN 1/2% MORE THAN BEFORE







New from PPG ... low-cost, high-quality **SPEEDHIDE** paints!



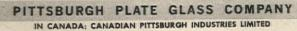
• Pittsburgh's huge Paint Research Center at Springdale, Pa., contains the most modern laboratories devoted exclusively to the creation and experimental production of new finishes. This is where the new SPEEDHIDE line was born.

FREE-expert color counselling service for all your building designs!

• Each color plan you receive will be keyed to the specific requirements of your building design. It will be based on the *proved* principles of COLOR DYNAMICS*, Pittsburgh's scientific system of painting that relates color and color psychology to today's architecture. Just phone us (or mail coupon) and we'll be glad to furnish you or your associates detailed color plans for your current jobs, with absolutely no cost or obligation on your part.



B PAINTS . GLASS . CHEMICALS . BRUSHES . PLASTICS . FIBER GLAS



• **Pittsburgh research technicians** were given this assignment: Develop a complete line of low-cost paints for professional application that will stand up with the best on the market.

• The result was SPEEDHIDE, a remarkable new line of interior and exterior finishes that combine easy application, high hiding, fast drying, excellent color retention and good durability with low cost.

• You can specify Pittsburgh SPEEDHIDE for all your buildings with complete confidence in the ability of these finishes to do the best job at lowest possible cost.



NOTE: Specifications for the new SPEEDHIDE line can be found in Section 15 Pi, Sweet's Architectural File.

MAIL COUPON NOW for free booklet containing complete details, including color charts, of these remarkable new SPEEDHIDE Paints—available at exceptionally low prices. Also, take advantage of Pittsburgh's free offer of a color survey and painting recommendations for any of your buildings. You won't be obligated in any way.

Pittsburgh Plate (Pittsburgh 22, Pa	lass Company, Paint Div., Dept. AR-1:
	booklet with full information on ne EEDHIDE line.
DYNAMICS Pa	discuss a <i>free</i> Pittsburgh COLO inting Survey for one of my building
Please have y tact me.	our Architectural Representative con
	our Architectural Representative con
tact me.	(Please Print)
tact me.	

MORRIS LAPIDUS 30-YEAR FRIENI

Senior Partner of Morris Lapidus, Harle & Liebman, architects of Ne York and Miami Beach, says: "In thirty years, I've formed close tie with Sweet's Files. Because I've learned that we can rely on the catalog in Sweet's for information we need to select building materials ar equipment, my associates and I regard our Sweet's Files as old friends always there, always ready to answer questions on a moment's notice

The real credit for the completeness and usefulness of the Sweet's File in your office belongs to the manufacturers who make their catalog instantly accessible in the File. They have earned your consideration



HOW TO SIMPLIFY INSTALLATION OF PIPE AND CONDUIT



for Strength ... Economy ... Versatility One of the many advantages of designing with Bethlehem open-web steel joists is the ease with which you can install pipe and conduit. As shown above, the open-webs make it so simple to pass through pipe, wires, heating lines—*in any direction*. And installation of recessed lighting fixtures, plus their wiring, is also simplified.

Steel joists are incombustible, and they can't warp or sag. Termites can't eat them. Bethlehem joists are completely fabricated in the shop, reach the job site ready for immediate placing.

Full details on steel joists, and Slabform, Bethlehem's solid steel centering that can save you money and material, are available at any Bethlehem sales office. We'll be glad to talk over your building plans with you.

STEEL

BETHLEHEM STEEL COMPANY, BETHLEHEM, PA. Export Sales: Bethlehem Steel Export Corporation





by poul cadovius to designing interiors write for catalog or see the first U.S. installation at

System Cado

1130 Third Avenue, New York other locations: Royal System, 9400 St. Lawrence Blvd., Montreal, Canada S. Christian of Copenhagen, Inc., Jackson & Sansome, San Francisco

THE TEST

Splen-door

OF TIM

Beautiful

BUILT TO STAND

Ð



NEW 1962 MARLITE CATALOG RIGHT NOW? WRITE NOW!

Room illustrations in full color. Accurate color and pattern reproductions. Complete specs and details on 4' x 8' Deluxe Hi-Gloss Panels, Woodpanels, Marble Patterns, Celestial Patterns, Peg-Board, Fleece and Lace; 16" x 8' Planks and Random Planks; 16" square Blocks; 2' x 8' Korelock. They're all in this catalog—write for yours

right now to Marlite Division of Masonite Corporation, Dept. 105, Dover, Ohio.



MARLITE IS ANOTHER QUALITY PRODUCT OF MASONITE® RESEARCH

COMPARE the superior sound retardent qualities of our new sound retardent door as tested by independent, approved acoustical laboratories. Write The Splendor Corporation for most current test data.

METAL I

FOLDING

THE

ŧ

PARTITIONS

ONLY Metal Splen-doors offer these extra features; Durable baked enamel, roll formed steel or anodized aluminum exterior finishes • Federal rating in flame resistance • Superior acoustical qualities • Sanitary, easy to clean • Won't wrinkle, tear, sag or fray like fabric or split or warp like wood • Folds in less space • Over 100 color combinations • Unrivaled in lasting beauty. The Splendor Corporation, 501 New York Avenue, New Castle, Indiana. We are considering using Splen-doors for______ Please send complete information NAME

CITY		STATE
STREET		Callen.
NAME	A second and a second as	
Flease send	complete information	

Interlocks for fast assembly



MARMET GRIDWALL

with *automatically sealing* mating mullions

Look at this special split mullion joint developed by MARMET engineers. It helps save on labor costs in the assembly of MARMET gridwall sections. Integral vinyl weatherstripping, contained in the extrusions, automatically seal as each section is assembled into the wall . . . saving a separate sealing operation. Like other MARMET curtain wall, horizontals in the 6000 series have peined joints, internally sealed at the factory under 600 lbs. pressure. Result, positive sealing against the weather even though assembled amazingly fast with minimum costs.

Frames for operating sash and doors are also factory installed in the grid section . . . providing additional savings on erection. Notice the variety of projected operating sash below, available in this series. For versatile curtain wall treatment on a tight budget, choose from any one of five basic MARMET systems . . . engineered to save costs, keep owners satisfied long after the job is complete.

For additional information on the complete line of MARMET products consult Sweet's Catalog File No. <u>3a</u> or write to MARMET MAR

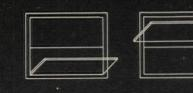


CORPORATION 300-X Bellis St., Wausau, Wis.



Choice of Operating Lites





CASEMENTS

PIVOT TYPE

HOPPER

PROJECTED

for the executive office



HARTER - W modern touch at a modest price



for lounge or reception areas

The successful, up-to-date look with beauty and comfort that's wonderful for office morale. Vinyl-covered foam cushioning over heavy-gauge wire mesh. Seven models. \$51.00 and up.

Clip this coupon for full information on Harter-W. Attach to your letterhead, sign your name and mail to:



Canada:

Harter Metal Furniture, Ltd., 139 Cardigan, Guelph, Ont. Mexico:

Briones-Harter, S.A., Lago Iseo 96, Mexico 17, D.F.

New Zealand—Australia: Morrison Industries, Hastings, New Zealand

Office Literature continued from page 206

Residential Lighting Fixtures

Catalog M-166 has 72 pages introducing Moe Light's new line of decorative residential lighting fixtures. Included is a pulldown fixture with the cord reel recessed in the ceiling. *Thomas Industries Inc., Moe Light Div., 207 E. Broadway, Louisville 2, Kentucky.**

Closet Seal

The Hudee water closet seal is quickly installed and provides a permanent seal. Neoprene washers protect against building movement and vibrations. Walter E. Selck & Co., 7125 W. Gunnison St., Chicago 31, Ill.

Plastic Skylights

(A.I.A. 12-J) Specification drawings accompany illustrations of 20 Wasco *Skydomes*, ranging from the selfflashing *Twin Dome* to the *Pyrodome*, which combines skylighting with fire venting. All are made of shatterproof acrylic plastic. *Wasco Products Dept. American Cyanamid Co.*, 5 Bay State Road, Cambridge 38, Mass.*

Steel Framing for Houses

Pictures of houses across the country illustrate a 32-page booklet on the advantages of using light-steel framing in dwellings. Booklet 1802. Publications Dept., Bethlehem Steel Co., Bethlehem, Pa.*

Lighting Installations

Interchangeable lighting installation units feature rust-proof metal mounting rings that snap into place. Details are given in a four-page booklet. *Century Lighting*, Inc., 521 West 43rd St., New York 36, N.Y.*

Perforated Metal

Stock sizes and patterns of perforated metal for ventilation, concealment and ornament are shown in a twocolor, 12-page brochure. Bulletin DC-501. Dept. RDT, National-Standard Co., Niles, Mich.

Space Heaters

Space heaters with increased Btu capacities are described in Winter Equipment, Bulletin WE-1. Aeroil Products Co., Inc., 69 Wesley St., South Hackensack, N.J.

*Additional product information in Sweet's Architectural File

more literature on page 220



Sound Systems



available for every requirement



designed and built so you can SPECIFY WITH CONFIDENCE

Engineered and built by pioneers in communications, RAULAND Sound Systems are available for unlimited applications. There is a complete choice of program facilities and features, including multiple microphone use, emergency or evacuation announce, remote control, etc.

Also available are RAULAND'S famous Amplicall intercom systems in a wide choice of models for every desired function.

School, Industrial and Institutional systems can be designed to your exact requirements from standard panels, to RAULAND's traditional high engineering standards.

RAULAND distributors are located everywhere.

ENGINEERING HELP

Our new Manual of School System Specifications is available to consulting engineers. Includes general and typical specs; covers classroom speaker assemblies, call switches, microphones, auditorium systems, etc.




Rouland Ask on your letterhead for this unique engineering help.

RAULAND-BORG CORPORATION 3535-R Addison St., Chicago 18, III.



In nature and in the new Forecast Series by Mills the combination of simple elements creates unlimited design possibilities. Forecast frees the designer to develop a unique movable wall system for every client. Write for details. THE NEW FORECAST SERIES BY MILLS

SHRUGS OFF SHOCKS that wreck ordinary doors



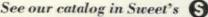


THE BUMPER TAKES THE SHOCK NOT THE DOOR

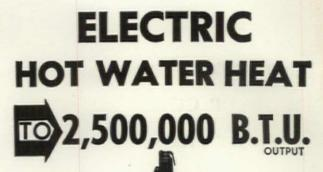
The SHOCK ABSORBER DOOR keeps your client's traffic moving.

Flexibly suspended, it rides with the blow. Can't rip, warp or come off the fastenings. Opens freely at a touch, yet withstands constant pounding by heavy fork trucks. Impact is absorbed by exclusive Urethane-Filled Bumpers. Spring Retriever returns the door to accurate closure. Flexible Neoprene Sealing assures draft-free temperature control.

Rigid, yet lightweight, the SHOCK ABSORBER DOOR is aluminum-covered with honeycomb core. Available in one complete easy-to-apply unit. All standard and custom sizes. Also made as a Post Office Mailing Vestibule Door. Write today for Architects' drawings and specifications.









PRECISION ELECTRIC HOT WATER HEATING BOILER

COMPLETE UNIT READY FOR INSTALLATION

with circulation hot water system and water chiller for year-round air conditioning.

CONVERSION EASILY ACCOMPLISHED

where other type fuels now used. Suited for home, churches, motels, apartments, hotels, hospitals, commercial buildings, swimming pools, snow melting and domestic hot water for large users. Temperature range — 60 to 250 degrees. Equipped with Sequence and Proportional Controls when desired.

 Every unit tested and inspected 40,948 to 2,500,000 B.T.U. Output.

 All Boilers meet the requirements of the ASME Boiler and Pressure Vessel Code. Natl. Board approved.

No chimney! No odors! No flame! No ducts! No noise!



The key to school air conditioning is in your hands... Changing educational patterns demand flexible schools with learning spaces equipped for year-round air conditioning under unitary control as an economic necessity based upon educational productivity for the life of the building.

New schools need air conditioning.

To produce the quality and quantity of education required in the future, school buildings must be free of the excess heat that shackles learning in many of the nation's classrooms from early spring to late fall. School people know this; but some of them are inhibited by public opinion or by the notion that an air-conditioned school must be an inartistic box. It is largely up to you to correct these impressions . . . by explaining how air conditioning eliminates the greatest physical threat to learning, and by showing how it frees school architecture from old clichés and permits you to meet the educational specifications with originality and economy. As you know, a renaissance in school design is already under way, stimulated by the need for controlled environment schools— and Nesbitt *Year-Round* Unit Ventilators are being widely employed as the preferred equipment for all-season thermal comfort in every learning space. Nesbitt can help you to explain the importance of school air conditioning with slide films, case studies, cost data, publications, and other services.

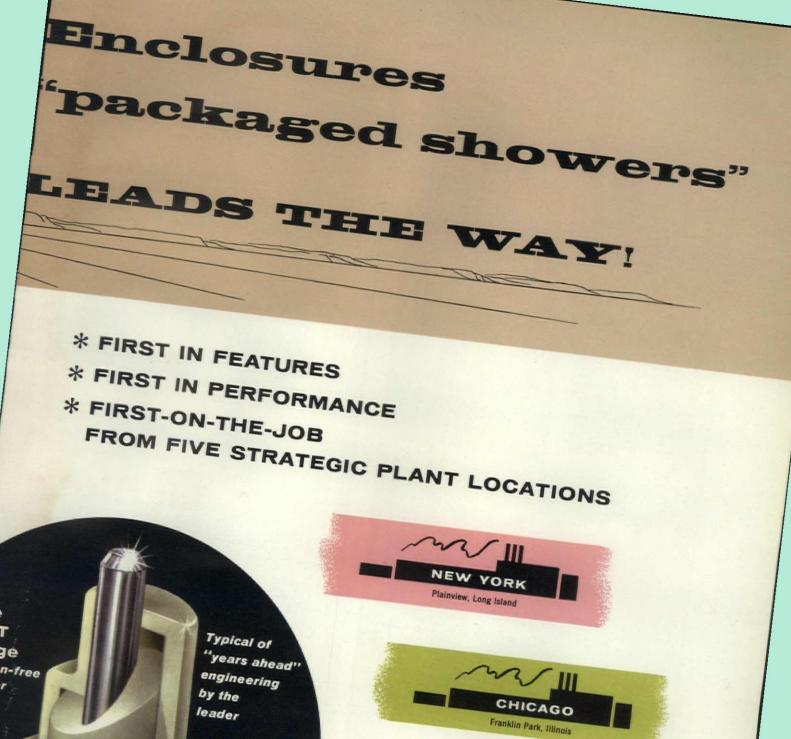
MORE LEARNING PER SCHOOL DOLLAR

Neshitt air conditioning for schools

Excellence Heating Ventilating Air Conditioning

aund Unit Ventilator and Storage Cabinets • Made and sold by John J. Nesbitt, Inc., Philadelphia 36, Pa.





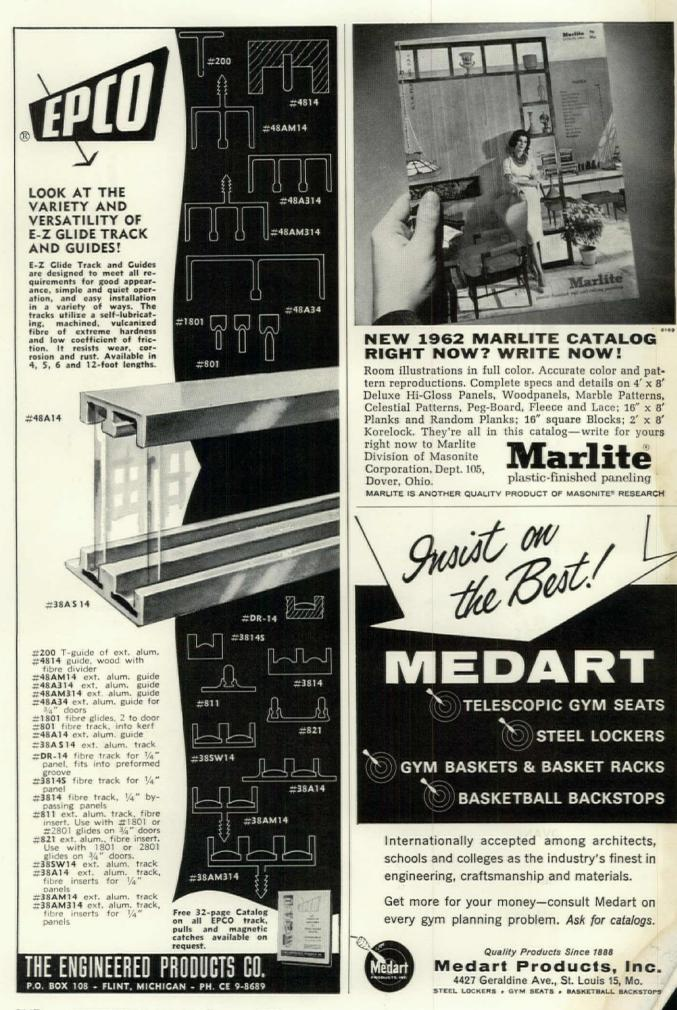
Patent No. 2,904,824 Made of Zytel Nylon

Ш SOUTHEAST Albany, Georgia

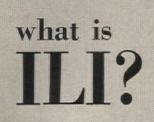
2/11

LOS ANGELES City of Industry, Calif.





ADVANCE In-warranty Labor Insurance compensates for normal ballast replacement labor cost



The ADVANCE TRANSFORMER CO. ILI (In-warranty Labor Insurance) Program is designed to reimburse the Electrical Contractor for normal labor costs incurred in replacing ADVANCE In-warranty High Power Factor Fluorescent Lamp

In-warranty High Power Factor Fluorescent Lamp Ballasts. ILI permits the Contractor to guarantee both labor and ballasts in fluorescent lighting installations. It gives fast and more efficient service for lighting equipment manufacturers' products if an ADVANCE Ballast becomes inoperative within the two-year warranty period.

Here's how ILI works

The Electrical Contractor contacts his ADVANCE Representative when he experiences an ADVANCE in-warranty ballast failure. The ADVANCE Representative will qualify the job and issue an (In-warranty Labor Insurance) ILI number.





The Electrical Contractor takes the inoperative ballast together with the (Inwarranty Labor Insurance) ILI number to any ADVANCE Service-Stocking Distributor. The Distributor supplies the Contractor with new ADVANCE Ballasts at no charge and gives the Electrical Contractor an ILI form.

The Contractor completes and sends the form to ADVANCE TRANSFORMER CO., 2950 N. Western Avenue, Chicago 18, Ill. He receives a non-negotiable check for replacement labor cost which will be redeemable in merchandise at any ADVANCE Service-Stocking Distributor.

WRITE FOR COMPLETE ILI BROCHURE

"The Heart of the Lighting Industry"

HISTORY IN PRANT



ESCENT LAMP BALLASTS

2950 NO. WESTERN AVE. CHICAGO

18



WHERE THERE'S BUSINESS ACTION THERE'S A BUSINESSPAPER

Inside information—when it's genuine—is invaluable when it comes to picking a winner. It's also invaluable when it comes to doing a better job in business.

Men on top and men on the way up in business know this. They're constantly on the alert for information complete information, sound information, timely information. They get that information most consistently by habitual reading of the businesspaper they subscribe to in their particular field.

They read for profit, not pleasure. They read carefully, thoroughly-looking not only for information, but for

fresh ideas, new methods, new products they can put to work. And they find so much that's worthwhile in the advertising that they read it with the same searching concentration they devote to the editorial pages.

You can profit by emulating the reading habits of key men at every level. Subscribe to your businesspaper. Read every issue. Carefully. Thoroughly. Searchingly.

RUBBER OF VINYL SEALS and GASKETS

for PRECAST CONCRETE PANELS

Williams Panel Seals (Pats. Pend.) were developed especially for use in vertical and horizontal joints of precast concrete wall panels... they are extrusions of expanded, closed-cell Neoprene Rubber. This closed-cell material, and the hollow-core design, provide the properties which assure a positive pressure-contact seal in panel joints under all conditions—each type of seal readily compensates for variations in joint width, irregular joint surfaces and erection adjustments.

PERFECT-SEAL

MORTAR

BUILDING PAPER



Williams "Perfect-Seal" (Pat. Pend.)

is a specially designed seal for use in Mortar-Keyed Control Joints . . . it

provides continuous four-point pressure-contact sealing which keeps

moisture out of joints and prevents

air passage. The T-Section is a high-

grade rubber compound; the cross-

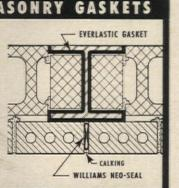
sealing member at the base of the "T" is a strip of readily compressible, non-absorbent, expanded closedcell Neoprene Rubber—it provides

an effective pressure-contact seal directly behind the calking.


PERFECT-SEAL for CONTROL JOINTS

CALKING

VERLAS C MASONRY Everlastic Masonry Gaskets are a readily compressible, nonabsorbent Elastomer which is impervious to water and inert to heat, cold and acids. In masonry joints, they permit linear expansion, and seal the joints against moisture penetration which causes frost damage. Everlastic Gaskets should be used between sill and coping stones, stone or prefab metal wall panels, and to isolate and cushion all steel or concrete columns to permit normal movement without damage to masonry walls.



UBBER or VINYL WATERSTOPS



Williams Waterstops are made from Natural Rubber Stock and designed for maximum effectiveness in any type of cast-in-place construction joint. They will bend around corners, and will not crack or tear from shear action. Tensile Test: 3990 Ibs., Elongation Test: 650%. Available in rolls up to 80 feet in length. Molded union and junction fittings available. Williams Waterstops can be furnished in Vinyl or Neoprene for industrial uses where resistance to oil or other injurious wastes is desirable.

See Sweet's Files, or Write for Information.





PUNCH – Automatic



CENTURY Control Systems

Century offers the widest range of remote electronic and transformer control systems for theatre and school — the result of constant research and refinement of design in lighting control.

PUNCH — Fully automatic punched card system

CUE — Manually operated punched card system

C-CARD — Re-usable preset card system semi-automatic or manual

C-I BOARD — Multiscene preset system with individual manuals

THEATRON — T w o scene preset system (2 sets of manuals)

PACKAGE BOARD — Manual auto-transformer dimmers

Write for data









THEATRON - 2 Scene




PACKAGE – Manual Transformer

521 West 43 St., New York 36, N. Y. 1820 Berkeley St., Santa Monica, Cal. 1477 N.E. 129 St., North Miami, Fla. FREE

from BLONDER-TONGUE



an invaluable guide to selection of the proper system • 12 packaged systems covering 80% of all master TV installations • basic principles of master TV installations to increase your know-how•handy slide-rule for DB to voltage conversion; calculate distribution system losses.



An indispensable aid to consulting engineers, architects and to all who must write master TV specifications for the growing market among schools, motels, hotels and apartment buildings.

BLONDER-TONGUE 9 Alling Street, No	
Please send me: Planning Master \$1.00).	er TV Systems—FREE (normall
How to Write M	Master TV Specifications—FRE
Company	A start and a start of the
Name	
Address	the state of the state of the
City	ZoneState
Occupation-pleas	e check:
□ architect □ c	onsulting engineer 🔲 installe

Office Literature

continued from page 214

Nail-Base Fiberboard Sheathing New specifications for ½-inch nailbase fiberboard sheathing are in a bulletin which includes sections on testing, installation, and application of exterior finish. Technical Director, Insulations Board Institute, 111 W. Washington St., Chicago 2, Ill.

Plywood Paneling

(A.I.A. 19-F) Colors, classifications and installations of plywood paneling are shown in a 26- page catalog, which also includes veneer matching techniques and layouts. United States Plywood Corp., Dept. 2227, 55 W. 44th St., New York 36, N.Y.*

Weather Stripping

(A.I.A. 35-P-6) A 28-page catalog lists weather stripping equipment of aluminum, bronze, stainless steel and neoprene and shows suggested application details. Zero Weather Stripping Co., Inc., 451 E. 136 St., New York 54, N.Y.*

Decorative Light Fixtures

Five bulletins from Habitat describe Quadrus, Opal, Lumaform, Spheroids, Ecclesiastical and Domesphere glass and metal lighting fixtures. Habitat, Inc., 336 Third Ave., N.Y. 10, N.Y.

Precast Concrete Curtain Walls Full color pictures of modern buildings illustrate a 12-page brochure describing precast concrete curtain wall panels. Martin Marietta Corp., 101 E. Ontario St., Chicago 11, Ill.*


Doors of Laminated Plastic

Prefinished Formica doors for commercial and institutional interiors are described in an eight-page folder. Included are wood-core doors, fire doors and lead-lined X-ray doors. Formica Corp., 4614 Spring Grove Ave., Cincinnati 32, Ohio *

Stainless Steel Flashings

(A.I.A. 12-H) Detailed information on design, specifications, fabrication, and installation of nickel stainless steel flashings is given in a 24-page booklet. There are also pictures of recent buildings using the material. *Reader Service, The International Nickel Company, Inc., 67 Wall St., New York 5, N.Y.*

*Additional product information in Sweet's Architectural File. Give your homes more **sell-power** with radiant hydronic heating



NEW and budget-priced! BASMOR 100 SERIES packaged gas-fired boiler

Your customers want "Automatic Sunshine"-the clean, healthful, sunlike warmth of radiant hydronic heating with a Basmor Boiler, uniformly comfortable with positive temperature control. No drafts or hot spots!


Luxury heat at small cost. With the new Basmor 100 Series small and medium size homes can now afford the finest. Deluxe extended jacket and flush jacket models, factory assembled. Both available "packaged" with circulator, full wiring and complete assembly, ready for instant installation. Three sizes, 70,000 to 120,000 BTU input/hr. for all hot water systems.

Modern, compact-fits in anywhere. Less than a yard high. Beautiful turquoise and desert sand baked enamel finish. New tubular design cast iron sections and finest controls insure top efficiency. AGA approved for installation on combustible floor.

Write for complete information!



BASTIAN-MORLEY CO., INC. (Incorporating H. C. Little Burner Co., Inc.) LA PORTE, INDIANA Basmor-Little Boilers, Furnaces, Gas Heaters, Water Heaters, Incinerators.



MELAMINE LAMINATED PLASTIC vertical panels are available in an endless range of decorator colors and patterns featuring exclusive designs, such as deep tones, pastels, mosaics; marbles and wood grains.

Melamine Laminated Plastic resists scratching, denting, chipping, cracking, moisture, acid, burns and stains... never needs painting or finishing...and can be cleaned with a damp cloth. Applications include wall paneling, wainscoting, partitions, shower stalls, push and kick plates in homes, stores, hospitals, hotels, churches and banks. Not limited to flat surface use, decorative melamine laminates

c: be formed to simple and compound curves, concave or convex.

They are bonded to a substrate, such as plywood, or in unbonded form-bonding done on the job.

Monsanto supplies the resins used in these decorative laminates. Write for your copy of the "Melamine Laminate Plastic AIA File No. 23" and a list of leading laminate manufacturers.

MONSANTO CHEMICAL COMPANY, Plastics Division, Room 1062, Springfield 2, Mass, Please send me AtA File No. 23 on Melamine Laminated Plastic;

Title	
Company	
Address	
City	State



NOW! INDIVIDUAL BALLAST PROTECTION IN EVERY* FLUORESCENT LIGHTING FIXTURE

Exclusive with Day-Brite

... and it doesn't cost you a penny more!

Individual ballast protection in every Day-Brite fixture is designed to prevent undesirable conditions which sometimes result at end of ballast life:

- prevents ballast smoking
- prevents ballast leakage
- prevents violent failure

At the first sign that such unusual conditions are developing, the ballast inside the Day-Brite fixture is immediately de-energized either by a temperature-sensitive system of thermal protectors built into each ballast or by a current-sensitive fuse built into the fixture. These protection measures are not affected by the temporary voltage or current surges that occur during normal lamp operation, thus assuring that you will have no "nuisance" outages. De-energizing of the ballast takes place *only* when it has come to the end of its useful life and needs to be replaced.

Other advantages of Day-Brite individual ballast protection:

- Prevents unauthorized tampering because ballast control is located inside the fixture.
- Speeds up servicing by quickly identifying which fixture has the worn-out ballast.
- Other lighting fixtures on the branch circuit remain lighted during the ballast failure of one fixture because the ballast is de-energized before branch circuit fuse is affected.


For further information on individual ballast protection in Day-Brite fixtures, contact your Day-Brite representative listed in the Yellow Pages or write...

DAY-BRITE LIGHTING, INCORPORATED 6260 North Broadway, St. Louis, Missouri, and Santa Clara, California. In Canada: Amalgamated Electric Corporation, Ltd., Toronto 6, Ontario.

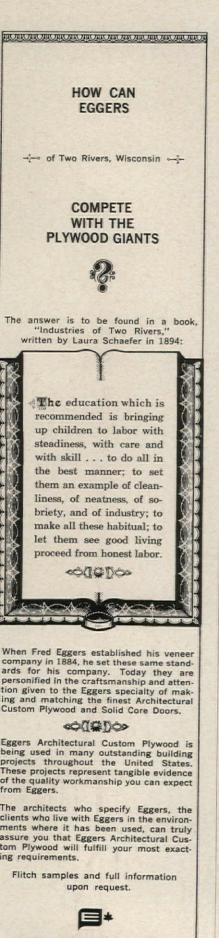
NATION'S LARGEST MANUFACTURER OF COMMERCIAL AND INDUSTRIAL LIGHTING EQUIPMENT

See our catalog in Sweet's

*Except EXIT SIGNS and NITE LIGHTS.







EGGERS PLYWOOD COMPANY Two Rivers, Wisconsin Phone 793-1351

Quality Manufacturers since 1884

The Record Reports

On the Calendar

January_

- 5-6 Meeting of committee chairmen, American Institute of Architects—The Octagon, Washington, D.C.
- 10-11 Reynolds Student Prize Jury Meeting—The Octagon, Washington, D.C.
- 15-19 Meeting of the Board of Directors, American Institute of Architects—The Octagon, Washington, D.C.
- 22-25 National Plant Engineering & Maintenance Show and Conference—Convention Hall, Philadelphia
- 22-26 National Fire Protection Association Technical Committee Meetings—Hotel Manhattan, New York City
- 25-27 Annual meeting, Society of Architectural Historians— Boston
- 29ff Semi-annual meeting, American Society of Heating, Refrigerating and Air-Conditioning Engineers, Inc.; through Feb. 1—Chase-Park Plaza Hotel, St. Louis, Mo.
- 29-30 17th Annual Short Course in Residential Construction, sponsored by the University of Illinois Small Homes Council-Building Research Council, in cooperation with the Division of University Extension; theme: "New Methods and Materials for Better Home Building" — Champaign-Urbana campus, University of Illinois
- 29-31 American Institute of Architects Honor Awards Jury Meeting — The Octagon, Washington, D.C.
- 30ff 18th Annual Technical Conference, sponsored by the Society of Plastics Engineers; through Feb. 2—Penn-Sheraton Hotel, Pittsburgh

February_

12-15 12th Exposition of the Air-Conditioning, Heating, and Refrigeration Industry, sponsored by the Air-Conditioning and Refrigeration Institute— Great Western Exhibit Center, Los Angeles



ble to nce in 176th your refer.

Time has brought decisive progress in the fight against cancer. Ten years ago one in four persons with cancer, was saved. Today

cancer was saved. Today it's one in three. But time alone will not conquer cancer. Time plus research will. And research needs your dollars. Send your contribution today to "Cancer," c/o your local post office.



AMERICAN CANCER SOCIETY

your clients can hear the difference...

Shure UNIDYNE III microphones in use. Each has off-on switch. Unidirectional . . . eliminates feedback and "boominess." (Model 545S)

he difference between a brilliant and a so-so sound system is often n the microphone. Not just the *kind* of microphone, but the number. oday's most popular form of meeting—the open discussion—simply n't be held in a single-microphone room. Shure Total Communiations sound system planning calls for the strategic placement of the correct number and kinds of microphones to do the job properly. eryone who should be heard CAN be heard without shouting, vithout confusion.

The time to plan Total Communications is early in the development stage . . . in fact, multiple microphones properly belong in the bid specifications. Leading sound consultants agree that not one in a hundred sound systems is geared to today's needs . . . and inadequate microphoning is most often to blame.

free literature

Shure has prepared a special 8 page booklet on Total Communications multiple microphone placement. Also, technical data sheets and catalogs on the world's finest family of public address system microphones are available for your own use. Ask your sound consultant or write on your letterhead to:

Shure Brothers, Inc., 222 Hartrey Ave., Evanston, Illinois, Dept. 18A.

MANUFACTURERS OF QUALITY MICROPHONES . WORLD FAMOUS WHEREVER SOUND QUALITY IS PARAMOUNT

PUBLIC ADDRESS

SYSTEM PLANNING

new studies preference for

Dince January 1961, eight more building product advertisers have tested the reading preferences of architects and engineers.

By telephone, by telegram, by postcard and by letter they have fired their widely diverse questions: "Which of the professional magazines that you read do you consider most helpful...?" "Which architectural magazines do you read with some degree of regularity?" "In which architectural magazine do you place greatest confidence ...?" etc., etc.

Significantly, despite the variety of research techniques employed, Architectural Record placed first in all eight studies!

Thus continues the clear pattern of preference for the Record which has now won 159 out of 175 studies sponsored by building product manufacturers and their advertising agencies. The evidence of all these studies is available you. But if you would have greater confident your own research, we urge you to make the study now. Ask architects and engineers in own way which architectural magazine they p

