



steel. the show.

Make a statement that has high drama and visual impact. That's precisely why we created our unique portfolio of MetalWorks™ and WoodWorks™ ceilings and Infusions™ accent canopies. All are available in an extensive array of innovative options designed to take a starring role in your next creation.

1-877-ARMSTRONG


armstrong.com/ceilings







The Custom Hardware Selections by Weather Shield®



FOCUS + ENGINEERING = MORE

MORE HARDWARE CHOICES = GREATER DESIGN POSSIBILITIES

With Weather Shield windows and doors, it's easy to get a handle on great design. You can inspire homeowners with options such as stylish entry door handlesets in three distinctive designs, sliding patio doors with new, elegantly curved handlesets or hinged patio doors offering two beautiful lever handleset choices. An array of eight popular hardware finishes beautifully complements the knobs and pulls used on fine cabinetry throughout the rest of the home. Plus, coordinating multi-point locks and hinges provide the highest level of performance and security. Never settle for anything less. Demand better. Compromise nothing. Want more. For complete hardware options, visit www.weathershield.com/AR or call 1-800-477-6808.

IF WE OFFERED YMOR YOU'D NEED T IMAGINATIONS.



ARCHITECTURAL R E C O R D

EDITOR IN CHIEF MANAGING EDITOR DESIGN DIRECTOR SENIOR EDITORS Robert Ivy, FAIA, rivy@mcgraw-hill.com Beth Broome, elisabeth_broome@mcgraw-hill.com Anna Egger-Schlesinger, schlesin@mcgraw-hill.com Charles Linn, FAIA, linnc@mcgraw-hill.com Clifford Pearson, pearsonc@mcgraw-hill.com Sarah Amelar, sarah_amelar@mcgraw-hill.com Sara Hart, sara_hart@mcgraw-hill.com

Deborah Snoonian, P.E., deborah_snoonian@mcgraw-hill.com William Weathersby, Jr., bill_weathersby@mcgraw-hill.com

Jane F. Kolleeny, jane_kolleeny@mcgraw-hill.com PRODUCTS EDITOR Rita F. Catinella, rita_catinella@mcgraw-hill.com NEWS EDITOR Sam Lubell, sam_lubell@mcgraw-hill.com

PRODUCTION MANAGER Juan Ramos, juan_ramos@mcgraw-hill.com DEPUTY ART DIRECTOR Kristofer E. Rabasca, kris_rabasca@mcgraw-hill.com ASSOCIATE ART DIRECTOR Clara Huang, clara_huang@mcgraw-hill.com WER EDITOR Randi Greenberg, randi_greenberg@mcgraw-hill.com

WEB DESIGN Susannah Shepherd, susannah_shepherd@mcgraw-hill.com Laurie Meisel, laurie_meisel@mcgraw-hill.com WEB PRODUCTION Linda Ransey, linda_ransey@mcgraw-hill.com EDITORIAL SUPPORT

John Wilson, john_wilson@mcgraw-hill.com Audrey Beaton, audrey_beaton@mcgraw-hill.com FDITORIAL ASSISTANT Nick Olsen, nick_olsen@mcgraw-hill.com

EDITOR AT LARGE

James S. Russell, AIA, jamesrussell_editor@earthlink.net SPECIAL CORRESPONDENT Suzanne Stephens, suzanne_stephens@mcgraw-hill.com COPY FOITOR Leslie Yudell

TITUSTRATORS I-Ni Chen, Sophia Murer CONTRIBUTING EDITORS Raul Barreneche, Robert Campbell, FAIA, Andrea Oppenheimer

Dean, David Dillon, Francis Duffy, Lisa Findley, Blair Kamin, Elizabeth Harrison Kubany, Nancy Levinson, Thomas Mellins, Robert Murray, Sheri Olson, FAIA, Nancy Solomon, AIA, Michael

Sorkin, Michael Speaks, Tom Vonier, FAIA SPECIAL INTERNATIONAL CORRESPONDENT

Naomi R. Pollock, AIA INTERNATIONAL CORRESPONDENTS David Cohn, Claire Downey, Tracy Metz

> GROUP PUBLISHER James H. McGraw IV, jay_mcgraw@mcgraw-hill.com VP, ASSOCIATE PUBLISHER Laura Viscusi, laura_viscusi@mcgraw-hill.com David Johnson, dave_johnson@mcgraw-hill.com

VP, MARKETING AND BUSINESS DEVELOPMENT VP, GROUP EDITORIAL DIRECTOR Robert Ivy, FAIA, rivy@mcgraw-hill.com GROUP DESIGN DIRECTOR Anna Egger-Schlesinger, schlesin@mcgraw-hill.com

MANAGER, RESEARCH Ellen Halfond, ellen_halfond@mcgraw-hill.com DIRECTOR, MARKETING COMMUNICATION Chris Meyer, chris_meyer@mcgraw-hill.com DIRECTOR, CIRCULATION Maurice Persiani, maurice_persiani@mcgraw-hill.com

Brian McGann, brian_mcgann@mcgraw-hill.com DIRECTOR. MULTIMEDIA DESIGN & PRODUCTION Susan Valentini, susan_valentini@mcgraw-hill.com MANAGER, ADVERTISING PRODUCTION Stephen R. Weiss, stephen_weiss@mcgraw-hill.com DIRECTOR, FINANCE

Ike Chong, ike_chong@mcgraw-hill.com **DIRECTOR, SPECIAL PROJECTS** Charles Pinyan, cpinyan@mcgraw-hill.com REPRINTS

Reprint Management Services, architecturalrecord@reprintbuyer.com

EDITORIAL OFFICES: 212/904-2594. Editorial fax: 212/904-4256. E-mail: rivy@mcgraw-hill.com. Two Penn Plaza, New York, N.Y. 10121-2298. WEB SITE: www.architecturalrecord.com. SUBSCRIBER SERVICE: 877/876-8093 (U.S. only). 609/426-7046 (outside the U.S.). Subscriber fax: 609/426-7087. E-mail: p64ords@mcgraw-hill.com. AIA members must contact the AIA for address changes on their subscriptions. 800/242-3837. E-mail: members@aia.org. INQUIRIES AND SUBMISSIONS: Letters, Robert Ivy; Practice, Charles Linn; Books, Clifford Pearson; Record Houses and Interiors, Sarah Amelar; Products, Rita Catinella; Lighting, William Weathersby, Jr.; Web Editorial, Randi Greenberg

McGraw_Hill CONSTRUCTION



THE AMERICAN INSTITUTE OF ARCHITECTS 2004 BOARD OF DIRECTORS • OFFICERS: Eugene C. Hopkins, FAIA, President; Douglas L. Steidl, FAIA, First Vice President; Paul Davis Boney, FAIA, Vice President; RK Stewart, FAIA, Vice President; David H. Watkins, FAIA, Vice President; Lawrence R. Livergood, AIA, Secretary; James A. Gatsch, FAIA, Treasurer; David Lancaster, Hon. AIA, CACE Representative to the Executive Committee; Norman L. Koonce, FAIA, Executive Vice President/CEO • REGIONAL DIRECTORS: Douglas E. Ashe, AIA; James A. Gatsch, FAIA, Thonas R. FAIA; Michael Broshar, AIA; Resecutive Vice President/CEO • REGIONAL DIRECTORS: Douglas E. Ashe, AIA; James A. Gatsch, FAIA; Michael Broshar, AIA; Restry Byers, AIA; Tommy PAIA; Gener In. Fellows, AIA; Robert D. Fincham, AIA; Betty Sue Flowers, PhD; A. James Gersich, AIA; Ana Guerra, Assoc. AIA; T. Gunny Harboe, AIA; The Hon. Jeremy Harris; John J. Hoffmann, FAIA; William E. Holloway, AIA; Michael M. Hricaki, F., FAIA; Ordon O. T. Maine, AIA; Thomas R. Mathison, AIA; Carl F. Meyer, AIA; Robert E. Middlebrooks, AIA; George H. Miller, FAIA; Wayne Mortensen; Hal P. Munger, AIA; Gordon N. Park, CDS, AIA; David Profitt, AIA; Marshall E. Purnell, FAIA; Bruce A. Race, FAIA; Miguel A. Rodriguez, AIA; Jerry K. Roller, AIA; Jeffrey Rosenblum, AIA; Martin G. Santini, AIA; Robert I. Selby, FAIA; Saundra Stevens, Hon. AIA; Norman Strong, FAIA; Stephen T. Swicegood, FAIA; M. Hunter UIf, AIA; J. Benjamin Vargas, AIA; Bryce A. Weigand, FAIA. * AIA MAMARGMENT COUNCIL: Norman L. Koonce, FAIA, Executive Vice President/CEO (poperating Officer; Richard J. James, CPA, Chief Financial Officer; Jay A. Stephens, Esq., General Counsel; Helen Combs Dreiling, FAIA, Team Vice President, AIA Community; Ronald A. Faucheux, Team Vice President, AIA Rowelege; Elizabeth Stewart, Esq., Team Vice President, AIA Public Advocacy; Elizabeth Casqueiro, AIA, Managing Director, AIA Almanging Director, AIA Almanging Director, AIA Almanging Director, AIA Almenies, CPA, Chief Financial Director, AIA Meenings, Caro Mad Director, AIA Meetings, Carol Madden, Managing Director, AIA Membership Services, Philip D. O'Neal, Managing Director, AIA Technology; C.D. Pangallo, EdD, Managing Director, AIA Continuing Education; Terence J. Poltrack, Managing Director, AIA Communications; Phil Simon, Managing Director, AIA Marketing and Promotion; Laura Viehmyer, SPHR, CEBS, Managing Director, AIA Human Resources.

FIRE-RATED. AND THEN SOME.

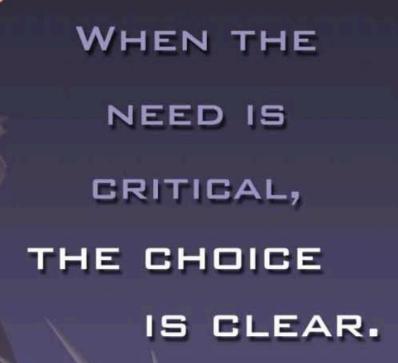
DOORS & FRAMING

- STAINLESS STEEL
- HARDWOOD
- CURTAINWALL
- HEAT BARRIER
- FULL LITE, 90 MINUTE DOORS
- 2-HOUR RATED GLASS FIRE WALLS

GLASS PRODUCTS

- RATED UP TO 3 HOURS
- CLEAR AND WIRELESS
- LARGE SIZES
- LEVEL III BULLET RESISTANCE AVAILABLE
- HIGH IMPACT SAFETY RATINGS
- INSULATED GLASS UNITS
- BEVELED, ETCHED OR SANDBLASTED

Visit www.fireglass.com for more complete information.



Technical Glass Products is the choice of architects nationwide for fire-rated glass and framing. Our products not only offer fire protection, but a wide range of additional capabilities as well.

Visit www.fireglass.com for more complete information.



Technical Glass Products

WWW.FIREBLASS.COM

1.888.397.FIRE

CIRCLE 3 ON READER SERVICE CARD
OR GO TO WWW.LEADNET.COM/PUBS/MHAR.HTML

Adding a School?

Calculate the Precast Advantages

COST + TIME + QUALITY

+ APPEARANCE + FUNCTIONALITY

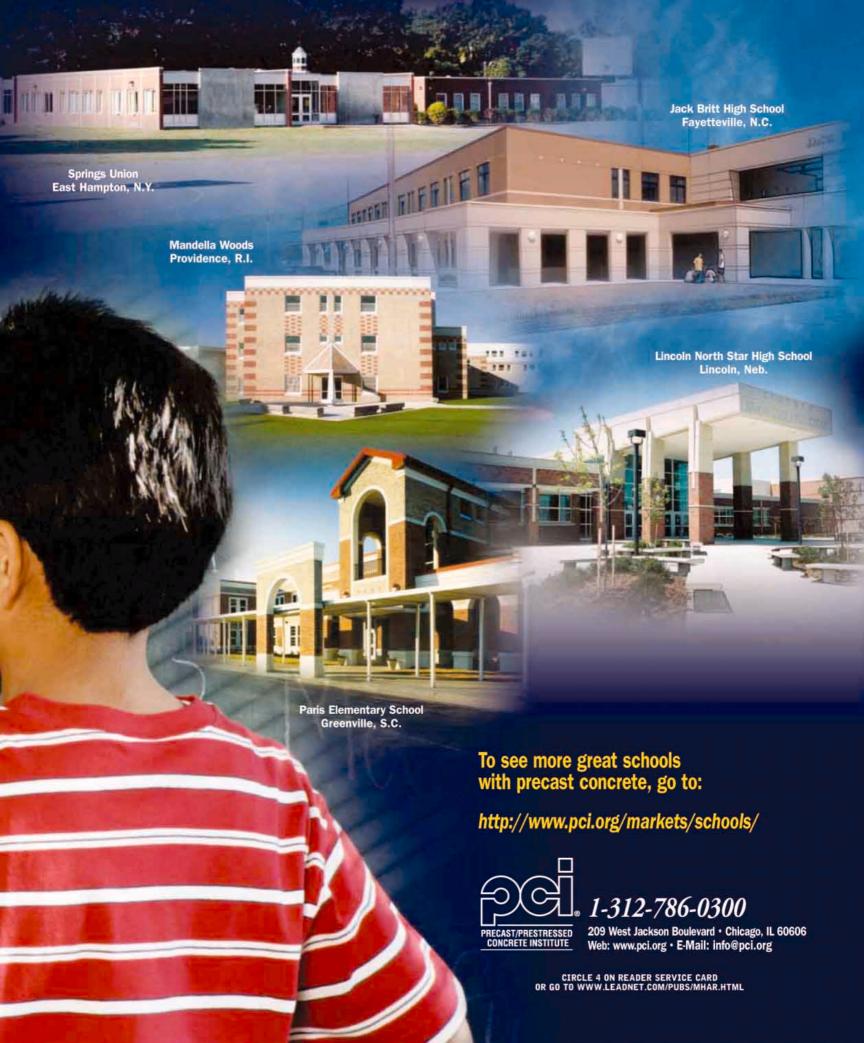
+ SAFETY & SECURITY


+ SUSTAINABILITY

WHEN YOU DO THE MATH, IT ALL ADDS UP!

REPORT CARD Fast Design, Fahrication & Erection Meetal Design Requirements eiety with Brick, Szone, Contemputary, Appearance Functionality Keeps Spaces Flexible & Cost Effective Safety & Security A+ Sustainability Environmentally Friendly, Built in Last

& Yer Expandable









crank it up




Continental terminal at Cleveland Hopkins International Airport. Architect: The Smith Group. Glass fabricated by Oldcastle Glass.

Way up! Because with Oldcastle Glass'® sound-resistant glazing it will stay nice and quiet inside. That's due to our **sound dampening interlayers that result in a 50% reduction in perceived noise levels.** That's great news for architects and designers faced with shielding a building's interior from increasing exterior noise. Think—airport terminals, building facades in hectic cities or any building adjacent bustling highways. And sound-resistant glazing is merely the beginning of **the most comprehensive collection of architectural glass products available anywhere.** Call **1-866-653-2278** for more information or to speak with an architectural glass specialist, or visit us at the new **www.oldcastleglass.com** and **do more with glass.**

According to the U.S. Department of Transportation, noise levels have risen at an unprecedented rate over the past 30 years. Our sound-resistant interlayers can reduce those levels up to 50%.



Oldcastle Glass[®] Where glass becomes architecture[™]



Pioneer. Explore new directions for your project with legendary wood veneers or exotic laminates. Blaze a trail with our growing product line, including our new stile and rail doors. And navigate your way to beauty by specifying our UV-cured factory finish system. VT Architectural Wood Doors. They're a move in the right direction.

Call our new Architectural Hotline at 1-800-827-1615 ext. 345 or visit www.vtindustries.com/doors.



ARCHITECTURAL RECORD

08.2004





News

- 23 Chicago's long-awaited Millennium Park opens
- 26 RMJM to design Beijing's Olympic convention center
- 32 RECORD curates Pavilion at Venice Biennale

Departments

- 17 Editorial: Beach Reading
- 21 Letters*
- 47 Dates & Events*
- 51 Archrecord2: For the emerging architect by Randi Greenberg*
- 55 Corrspondent's File: Detroit by Kate Stohr
- **67 Commentary: Museum of Tolerance debate** by Rabbi Marvin Hier
- 71 Commentary: Washington, D.C.'s WW II Memorial by Paula Deitz
- 63 Critique: Good architects, bad buildings by Michael Sorkin, FAIA
- 75 Books: Looking at the big picture of architecture
- 79 Snapshot: Son-O-House by Robert Such
- 260 Profile: Frances Daley Fergusson by John Peter Radulski

Features

86 Campus Planning by Nancy Levinson Colleges and universities react to and plan for emerging trends.

- 97 Introduction: Facing the Future by James S. Russell*
- 98 Stata Center, Massachusetts by James S. Russell* Gehry Partners

Curvy silos and angled towers house spaces that foster collaboration.

112 Smith College Campus Center, Massachusetts

by Clifford A. Pearson*

Weiss/Manfredi Architects

Creating a campus social hub that reconciles the old with the new.

120 Academic Resource Centre, Canada by Terri Whitehead* Brian MacKay-Lyons Architect

Clad in copper, the ARC makes its mark on a 1960s campus.

124 Sharp Centre, Canada by Sara Hart*

Alsop Architects

An intuitive "tabletop" design carries art school to new heights.

128 CCA Graduate Center, California by John A. Loomis

Jensen & Macy Architects

A cost-conscious warehouse conversion celebrates the everyday.

Building Types Study 836

- 135 Introduction: Hotels by Suzanne Stephens
- 140 Hard Rock Hotel, Chicago by William Weathersby, Jr. Lucien Lagrange Architects
- 144 James Hotel, Scottsdale by Ingrid Whitehead Deborah Berke & Partners Architects
- 148 Bulgari Hotel, Milan by William Weathersby, Jr. Antonio Citterio and Partners

For additional hotel projects, go to Building Types Study at architecturalrecord.com.

Building Science & Technology

179 Environmentally-Friendly Building Strategies

by Nancy B. Solomon, AIA* Slowly but surely, medical facilities are going "green."

191 Tech Briefs by Ted Smalley Bowen

Lighting

- 201 Introduction
- **203 Creative Uses**
- 204 CAD Center, Tokyo by Leanne B. French Satoshi Ohashi Architecture; Lightdesign
- 211 Discovery Headquarters, Maryland by Charles Linn, FAIA *SmithGroup*
- 214 Powder, New York City by Alice Liao Focus Lighting
- **221 Lighting Products**

Products

229 Glass & Glazing

238 Product Literature

233 Product Briefs

244 Reader Service*

244 AIA/CES Self-Report Form*

The AIA/ARCHITECTURAL RECORD Continuing-Education Opportunity is "Environmentally-Friendly Building Strategies" (page 155). To find out about other Continuing Education opportunities in this issue, go to the box on page 155.

* You can find these stories at www.architecturalrecord.com, including expanded coverage of Projects, Building Types Studies, and Webonly special features.

Visit us at

archrecord.construction.com



Project Portfolio

Architects are transforming student life and learning on college and university campuses. Renovations and expansions of these institutions are highlighted this month.

Products

Glass and glazing to maximize views, privacy, and energyefficiency is this month's focus. You'll also find the submission form for the 2004 Product Reports, updates to our Green Product Guide, and Product of the Month.

Daily Headlines

Get the latest scoop from the world of architecture.







Cambridge, Mass. Photography: © Roland Halbe.

James Hotel, Scottsdale, Arizona. Photography: © Eric Laignel.

Building Types Study: Hotels

We're checking into some of the best designed hotels around the world. No reservations? No problem.

New to our Web site this month, Special Correspondent, Suzanne Stephens, will lead you through a tour of the hotels including some that are not in the pages of our magazine.

Lighting

An office in Tokyo as well as a nightclub in New York benefit from dramatic uses in lighting. This month we also find that collaborations in lighting efforts can be just as important as the choice of fixtures.

Sponsored by





highlight the relationship between sustainable design and human health. Plus, the unique design dynamics of glass block.

Sponsored by



archrecord2

Can two architects with varying backgrounds agree on a certain type of architecture? XTEN Architects prove that it is entirely possible. Also, University of Texas students are doing constructive things with their time this summer.

Go to our Web site and sign

up for the Weblnsider, your


monthly guide to what's new

and engaging on Architectural

Weblnsider

Record's Web site.





Polyhouse. Venice, California.

Courtesy XTEN Architecture

This month: New guidelines

Sponsored by






CAD Center, Tokyo. Photography: © Toshio Kaneko

connecting people_projects_products





Adjustable Gantry System

Elegance, Simplicity and Total Flexibility

Just one of the many twin possibilities to satisfy multiple lighting tasks.

Single arm, twin arm and wall mount Full cutoff for Dark-Sky applications 100W to 400W Metal Halide

BEGA sets the standard

For a complete product brochure visit www.bega-us.com 805.684.0533

Circle No. 149


At one of the most prestigious golf resorts in the world, choosing Sunbrella® was just par for the course.





You don't build one of the most renowned hotels, at one of the most renowned golf resorts, without using the finest materials around. That's exactly why you'll find Sunbrella awning fabric at the Pinehurst Resort. Our solution-dyed acrylic fabric locks in the color, keeping it vibrant under all elements. Sunbrella fabric is woven, so it breathes and doesn't lock in the heat, keeping you cool in its shade. And since Sunbrella awning fabrics come in more than 125 styles and colors, you can bet we even have some exceptional greens. To find out more, contact your local awning dealer or Glen Raven Custom Fabrics, LLC, Glen Raven, NC 27217. Or visit our web site at www.sunbrella.com. Insist on Sunbrella, there is no substitute.





Beach Reading

Editorial

By Robert Ivy, FAIA

ying on the beach, the office fades. But as certain as the waves tumbling in, fall approaches on the heels of summer's ozone-laden days. Before you roll over and toss this issue aside, make a mental note: ARCHITECTURAL RECORD has plans for you, combining sights, socializing, and intellectual engagement into a cool season of hot activity. Mark these future dates down, if only in the sand.

September. The Adriatic remains warm enough–trust us–for a dip on September 12, offering a cleansing balm following the Architecture Biennale, themed "Metamorph" by its director, former Centre Canadien d'Architecture director Kurt Forster. In two days' time, attendees will gain an overview of what architects are thinking globally. This premiere architectural exhibition, which runs from September 12 through November 7, should attract more than 100,000 people to the Giardini, the Venetian public gardens. Stop by to chat, because we'll be there. In partnership with the U.S. Department of State's Bureau of Cultural Affairs and the Peggy Guggenheim Collection, ARCHITECTURAL RECORD is responsible for curating the U.S. pavilion.

RECORD editors have assembled an exhibition entitled "Transcending Type"—to be housed in the pavilion's Neoclassical quarters (a mini-Palladian homage designed by Delano and Aldrich in 1930)—in which six talented groups of architects rethink familiar American building categories, including shopping malls, parking garages, and sports arenas. Support for this effort came quickly from the enthusiastic teams themselves (enumerated in a News story in this issue), as well as from corporate sponsors, and, uniquely, from larger firms that are cheering the next generation along. Kudos to them all. You will see and meet them all there.

October. Enough tanning; time to pay the bills. On October 26–27, the magazine will host a five-star business-development conference. Held in conjunction with McGraw-Hill Construction's signatory "Outlook" conference in Washington, D.C., which gives industry leaders a preview of upcoming economic trends, this development conference has been tailored for your office's perpetual marketing needs. If you are like most, you always want

to learn better ways to find a project, meet a client, nail an interview, and get the job, get the job, get the job. At this conference, a distinguished group of experts will help you fatten up your bank accounts for winter.

November. The pace quickens. As a follow-up to last year's highly popular Innovation conference, we are convening a new version in New York on November 15-16. In 2003, we invited a spicy potpourri of Nobel Prize laureates, shipbuilders, material scientists, and architects to discuss advances in making and assembling projects. In 2004, we will address the subject of "Innovation in Tall Buildings" more directly. Certainly, we can hear your caveats: I don't make high-rises; I don't have those budgets, so why should they concern me? But tall buildings serve as vertical laboratories for architectural ideas, permitting urban density and energy efficiency all in one place, provoking creative design solutions, from walls to systems. The results of these concentrated design and engineering efforts spill over to buildings at a range of scales, including those you probably do make.

On November 16, join three superb teams and decide for yourself. Renzo Piano Studio, together with Fox & Fowle, will present their work on the forthcoming New York Times headquarters building; SOM, on the highly publicized "Freedom Tower" in Lower Manhattan. Finally, Chicago architect Helmut Jahn introduces his engineering partners, including facade engineer Matthias Shuler and structural engineer Werner Sobek, who will describe their shared work on the award-winning Deutsche Post headquarters, in Cologne.

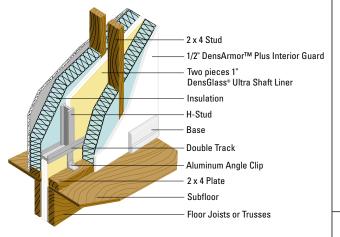
From Europe to your own backyard, fall promises to stimulate and provoke us. Slathered in suntan oil, you may resent being reminded of the real world. If so, flip over and rest for now. Shorter days arrive soon enough.

SILENT LIGHT.









When your worksite is left exposed to the elements, are you left wide open to potential problems? Not if you're using DensGlass* Ultra Shaft Liner — the area separation panel with a non-combustible gypsum core* to handle the heat plus a glass mat surface that helps protect against the growth of mold† and costly callbacks for remediation or delamination. Unlike paper-faced shaftliners, which are vulnerable to moisture damage, DensGlass Ultra Shaft Liner can be left exposed to the weather for up to six months — allowing your construction to continue without worry. So be sure to use DensGlass Ultra Shaft Liner. It's the area separation panel that has you covered like no other.





WWW.GPGYPSUM.COM

GP TECHNICAL HOTLINE: 1-800-225-6119

Letters

Cut the bias

Michael Sorkin's Critique in the June issue [page 117] might more accurately have been titled "Diatribe."

The author comments less on the contemplated Museum of Tolerance than on the policy flaws (as the author perceives them) of the country where the museum is to be located, Israel.

The author implies that Israel lacks moral justification for undertaking such a project, on the basis of its erection of a 30-foot-high security fence along sections of its border. Israel's security fence is intended to prevent infiltration by terrorists and is a measure of last resort. The fence can (and one day, hopefully, will) be removed.

The author writes, "It is not possible to build this project without an opinion on larger issues—real issues of tolerance—in the region." By that standard, Israel is to be lauded, rather than attacked, for its desire to advance, embrace, and commemorate tolerance. None of the regimes surrounding Israel has expressed even the slightest willingness to tolerate cultures other than their own, much less construct a tribute to tolerance as an ideal.

Architecture needs to be judged in a cultural and even political context. However, when the author is so biased that when he looks at Gehry's building he sees the "deconstruction of Yasser Arafat's headquarters in Ramallah," perhaps the article should have been labeled "Op Ed," or should not have been published at all. —Paul Millman Superstructures Engineers + Architects New York City

Memorial mortification

I am simply flabbergasted by the irrelevance of listing the names of the states and colonies on the pillars of the World War II Memorial [Editorial, June 2004, page 23]. If anything, the war pulled Americans together rather than slotting them into their home states. What do state names have to do with it?

Here are two suggestions as to how to fix this problem: 1) Remove the names of the states and replace them with the names of the countries that fought in the war. This at least would be educational, and even a relevant statement of the global nature of the war; 2) Leave the names of the states and. after each presidential election, paint the individual pillars either red or blue to indicate whether their state's electoral votes went to the Republicans or to the Democrats. It's not really any more relevant, but it would be interesting, lots of fun—and so Washington!

-Peter Harnik Arlington, Va.

Built work, then accolades

When Richard Meier received the Pritzker Prize in 1984, he commented that he thought he might receive this award some day but not that early in his career. Meier had, by that date, a substantial body of built work, but believed a significant range of successful built projects was necessary for an award of this stature. His understanding of architecture seems to agree with most critics and historians: The structure must be experienced in context to be understood and valued. By contrast, Zaha Hadid is just beginning her built work. According to some reviews, the results are mixed. I've read that the Vitra Fire Station, 1993, was so unusable that it is now a museum; that people interviewed at the Transit Station, Strasbourg, France, were in disbelief that the structure was finished. And these projects are in European countries more accustomed to avant-garde

architecture. I like the photographs of her Cincinnati building, but I have no idea if it works well for staff and viewers.

In the May Editorial [page 17], you expressed your distress that the popular press was reviewing Hadid on her gender and as a "well-oiled" spectacle at a Miami pool. You must consider that at this time Hadid has more drawings and potential than built work. Lacking architecture, the popular press falls back to what sells: Sex.

-Robert H. Kahn, AIA Brunswick, Maine

New building, same mistake

Consider the situation—a respected profession that promotes the enhancement of environmental values creates unfriendly environmental conditions in a neighborhood surrounding a major project. As a Los Angeles County architectural design reviewer for the Walt Disney Concert Hall [News, May 2004, page 44], I'd like to say that this should not have happened, but it did. The design team was fully aware of a similar situation. During construction of the Guggenheim Museum in Bilbao, a portion of the roof surface was found to be "scorched" by the sunlight reflected from the angled titanium cladding-system panel configurations on the roof. The problem was duly corrected.

Based on my Bilbao fieldobservation notes, my comments called for the Disney design to thoroughly study the reflection of the sun on the cladding system during critical periods of the year, and to verify that all highly polished cladding-system surface configurations be placed strategically to overcome hazardous conditions, including changes in summer temperature and glare and intense reflection on surrounding structures, including moving vehicles or aircraft. At that time, I was assured by the design team that all necessary actions would be taken.

I was not aware of the complaints until very recently, when I noticed the "screen" over the troubled cladding area. At a recent dinner. I casually asked Jack Burnell of Disney what had happened to the sun angle calculations. Always with a sense of humor, Jack's response was, "They forgot the Founder's room."

I believe architects take this "happening" as a serious lesson. When architects are insensitive to the environmental concerns, creating strong architectural design statements inappropriately conceived and not friendly to the environment, undesired conditions occur. In this case, there is no exception. A thorough study of the impacted mistakes must be exposed, analyzed, and appropriately corrected.

-R. MyoMyint Sein, AIA Retired architectural design reviewer of Walt Disney Concert Hall, Los Angeles County Department of Public Works

Corrections

In the June issue, on page 198, Elliott Kaufman should have been credited for the photo of Perry Lakes Park, Perry County, Ala., Rural Studio. Also in June [page 151], VCBO should have been listed as architect of record along with Moshe Safdie as design architect for the Salt Lake City Public Library. In the May issue, on page 148, credits for the Washington Convention Center should have noted the project was a joint venture of TVS-D&P-Mariani PLLC. In News [July, page 21], the photo listed as AIA College of Fellows honorees is actually of the former presidents of the AIA waiting for the College of Fellows ceremony to commence.

Write to rivy@mcgraw-hill.com.



nora® rubber flooring:

Inspired Design. Exceptional Performance.

PVC-free

Realize your vision—create a colorful, high performance, and sustainable environment with nora® rubber flooring. Bring your design to life with an unmatched portfolio of colors, patterns and textures in both sheet and tile.

Create extraordinary spaces with an innovative and affordable flooring solution that combines lower life-cycle and maintenance costs with higher functionality. Only from nora®—where inspired design meets exceptional performance.

nora® rubber flooring—leading worldwide 800-332-NORA www.norarubber.com 

Record News

Highlights Rebuilding Lower Manhattan p. 24 New Beijing Olympic Convention Center p. 26 Madrid's cultural axis getting remake p. 28 **RECORD curating American Pavilion exhibition** at Venice Architecture Biennale p. 32

Sunday in the park with architecture

Chicago's Millennium Park [May 2004, page 61] opened in mid-July, stunning the large local crowds and drawing worldwide attention to a city already known for its architecture.

Highlights of the 24-acre. \$450 million cultural and recreational space include a twisting, stainless-steel band shell by Frank Gehry, FAIA (who also designed a snaking pedestrian bridge); a highly reflective, teardrop-shaped sculpture by Anish Kapoor; an interactive sculptural fountain/video installation by Jaume Plensa; and a contemporary garden by Kathryn Gustafson. Other elements include a public theater, bicycle station, restaurant, promenade, and ice rink.

Located between Lake Michigan and Michigan Avenue, the site used to be an eyesore: a rail yard and parking lot extending from Grant Park. It now serves not only as a respite for locals, but as a tourist magnet and landmark for the city. Thousands attended its opening weekend celebration, beginning July 16.

The project was funded by the city, corporations, and local donors, who saw the price tag balloon to three times original estimates, with completion delayed by four years. Skidmore, Owings & Merrill's original Beaux-Arts scheme



Gehry's Jay Pritzker Pavilion dominates a surreal architectural landscape.

was mostly scrapped. And while Mayor Richard M. Daley has made the park a centerpiece of his vision to improve the city's built environment, some neighbors have complained that the park's cost has deprived other local projects of necessary funding. Sam Lubell



Hollywood Bowl is fine-tuned and reimagined

June 25 marked the opening night and unveiling of the transformed amphitheater shell and stage at Los Angeles's Hollywood Bowl, a beloved landmark.

L.A.-based Hodgetts + Fung Design and Architecture's reconception of the structure maintains its trademark arch while incorporating a more contemporary aesthetic and adding important acoustic features.

The shape of the interior, which has always been an acoustic challenge, has been altered and lined with thin baffles, while a floatThe bowl maintains its shape and location, but little else.

ing elliptical ring reflects sound waves to all parts of the stage. Programmable louvers adapt the canopy to various types of music performances, allowing for stage size to be increased by 30 percent. Flanking the arch are stepped wings that shield a new back-

stage area.

Funding for the \$25 million upgrades to the structure, originally built in 1929, was approved by voters in 1996. One of the largest natural amphitheaters in the world, with seating just under 18,000, the Hollywood Bowl has long been the summer home of the Los Angeles Philharmonic, and its design has evolved through the years with the contributions of architectural luminaries like Myron Hunt, and more recently, Frank Gehry. Allison Milionis

Modern condominium complex will go up next to Schindler House in Los Angeles

Prompting some raised eyebrows, a new condominium complex next to R.M. Schindler's famed studio-residence in West Hollywood received planning approval on June 25.

The 82-year-old Schindler House is widely recognized as an early Modernist landmark. For more than a year, officials at the MAK Center for Art + Architecture, which occupies the house, have fought the development, fearing it would diminish the building's historic presence. The center even held a design competition last year that reenvisioned the neighboring plot.

Developer Richard Loring and architect Lorcan O'Herlihy, AIA, insist that their project has been mindful of its well-known neighbor. The 33,912 square-foot complex, called "Habitat 825," houses 19 units in a wood, concrete, and glass structure. The building varies in height from one to two stories to

create a low north profile that avoids casting shadows onto the Schindler building. "Our goal is to draw inspiration from Schindler in developing new forms of contemporary lifestyle," says O'Herlihy.

Still, Kimberli Meyer, MAK Center director, expresses concern with the new site's shading impact and with what she sees as incomplete visual buffering. Construction on Habitat 825 will begin in September, with completion anticipated by early 2006. Tony Illia



Habitat 825's unorthodox design.

REBUILDING LOWER MANHATTAN

OFF THE RECORD

Mark Wigley has been named the dean of the Graduate School of Architecture, Planning and Preservation at Columbia University.

The founding partners of Hardy Holzman Pfeiffer Associates (HHPA), Hugh Hardy, FAIA, Malcolm Holzman, FAIA, and Norman Pfeiffer, FAIA, are disbanding effective August 1.

Washington, D.C., city officials voted to authorize \$40 million in tax increments to help finance a Frank Gehry–designed renovation and expansion of the Corcoran Gallery of Art.

Time magazine has reported that Richard Meier, FAIA, is designing a new Hard Rock hotel-casino tower in Las Vegas.

The National Trust for Historic

Preservation recently announced its
2004 list of America's 11 Most
Endangered Historic Places. For the list,
visit www.nationaltrust.org/11Most/.

Architect Jack Pringle, a partner in the London firm Pringle Brandon, has been elected the next president of the Royal Institute of British Architects (RIBA).

Edward Killingsworth, one of the last Case Study House architects, died of on July 6 at the age of 86.

Sasaki Associates has named Dennis Pieprz its new president.

Sir Nicholas Grimshaw has announced a succession plan that will lessen his role in the operational side of the business at Grimshaw Architects.

Robert Davidson has left his position as lead architect of the Port Authority of New York and New Jersey to join Manhattan architecture firm STV.

Amid uncertainty, Freedom Tower gets a cornerstone

In a ceremony on July 4, New York leaders laid the cornerstone for the 1,776-foot-tall World Trade Center Freedom Tower.

The stone, a 20-ton granite block, is inscribed with the words "To honor those who lost their lives on September 11, 2001, and as a tribute to the enduring spirit of freedom." It was placed in the northwest corner of the site, at bedrock, 70



The Freedom Tower cornerstone, a 20-ton granite rock, placed at the site.

feet below street level.

The tower itself, designed by Skidmore, Owings & Merrill, will be (if built) one of the world's tallest buildings, with over 72 floors, 2.6 million square feet of office space, and a massive latticework structure.

But it is not a sure thing.

Because of developer Larry

Silverstein's recent court loss over insurance settlements, funding for

the building remains in doubt, as does the demand for downtown office space. Meanwhile, as many continue to argue over the designs and feasibility of projects at Ground Zero, and as lawsuits between architects and developers (see below) begin to emerge, most agree that progress has come particularly quickly (some say too quickly) for a project of such magnitude. S.L.

New Jersey memorials evoke strong memories


New York-based architect Frederic Schwartz was selected last month to design the New Jersey 9/11 memorial in Jersey City. The design, which is called "Empty Sky," frames a view of the former Twin Towers from the Hudson River's banks in Jersey City.

Schwartz was the founding member of THINK, a group selected as a finalist for the Ground Zero master plan. He also won the commission to design Westchester County, New York's memorial, and was a finalist to design a Hoboken, New Jersey, memorial.

The New Jersey memorial will

be composed of two 30-foot-high, 200-foot-long steel walls, flanking a 16-foot-wide bluestone path. The walls will be inscribed with the names of New Jersey's nearly 700 victims and will be surrounded by a landscaped berm that forms a natural amphitheater facing Manhattan.

Just upriver, the Hoboken, New Jersey, 9/11 memorial commission was awarded to FLOW, which includes Jeanne Gang of Studio/Gang/Architects as well as artists, engineers, and lighting designers. The memorial, which the designers call "Hoboken Island,"




Schwartz's New Jersey memorial.

includes a "Narrative Wall" of firstperson accounts of the day that will lead to a small artificial island in the Hudson River. An illuminated glass "Tidal Well" in the center will list Hoboken's 57 victims. *Kevin Lerner*

Wasn't it inevitable? Libeskind sues Silverstein

On July 13, months of frustration over the development of Lower Manhattan seemed to boil over as World Trade Center master planner Daniel Libeskind sued developer Larry Silverstein for money he claims is owed him for his architectural services at Ground Zero. Libeskind's lawyer, Edward Hayes, says that Silverstein had originally promised to pay his client but has since reneged because of differences over the World Trade Center master plan, which he says Silverstein considers an economic impediment to his developments. The lawsuit was filed in New York Supreme Court in Manhattan. Libeskind is suing for \$843,750, an amount based, says Hayes, on a percentage of the Freedom Tower's total cost, a procedure rooted in industry practice. Hayes says Silverstein has offered to pay only \$200,000, but adds that no contract had been signed between Silverstein and Libeskind. "We made a mistake," he says. "We should have worked out a deal beforehand." In a written statement, Harold J. Rubenstein, Silverstein's spokesman, responded, "Daniel Libeskind has already been paid many millions of dollars for his work by the LMDC and the Port Authority and is unable to provide any industry standard time sheets or other documentation that would justify an additional payment of more than \$800,000." S.L.



When you rely on JELD-WEN for all the windows and doors your project requires, you can fully enjoy the peace of leaving phone lines behind for fishing lines. JELD-WEN is dedicated to providing all the designs, sizes and performance specs you need to work efficiently. JELD-WEN* windows and doors offer your customers both beauty and worry-free performance. Find out more about the windows and doors you can rely on. Visit www.jeld-wen.com/JW7 or call 1.800.877.9482, ext. JW7. We keep our promises, so you can keep yours.

RELIABILITY for real life"





Record News



RMJM to design key Beijing olympic venue

Chinese developer Beijing North Star has awarded U.K.-based RMJM the commission to design the Beijing Olympic Green Convention Center, one of the 2008 Olympic Games' key venues.

RMJM beat out competitors that included OMA, Philip Cox Architects, and KMD with a design that straddles several different sites of the games and includes elevated piazzas and pedestrian bridges. The convex design of the rectilinear building's front elevation allows for a road to flow underneath the convention center.

The biggest challenge of the project, says Gordon Affleck, an associate director for RMJM based in Hong Kong, is that the convention center is supposed to include historic themes from the Qin Dynasty because it sits midway on the games' main boulevard. The boulevard, master planned by Sasaki Associates and Tianjin Huahui Architecture and Design Company, is a symbolic time line of Chinese history from 3000 B.C. to the present day.

Since the Qin Dynasty, when a common Chinese language was established and seven

kingdoms were brought under one rule, was a period of unification in the 2nd-century B.C., RMJM came up with "a building that unifies everything with a busy public edge," says Affleck.

The convention center, just under 3 million square feet, will be located near many other key sites, including the main sports stadium, the swimming complex, and the Olympic Park. The convention center will house the main press center for the games and also host indoor Olympic events like fencing and pistol shooting. RMJM's commission also includes the master planning of a nearby 30-acre site for hotel, commercial, and retail space.

But while the convention center has been created for the Beijing 2008 Olympics, Affleck says that much consideration went into making the space a multifunctionary venue that will have a lifetime that stretches well beyond the four weeks that the Olympics will last. "We see the Olympics as the first tenant of the exhibition center," he says. The design also includes environmentally-friendly features like natural ventilation and solar panels for heating. Jen Lin-Liu

Probe says steel tubes, not columns, are likely trigger for Paris airport's concourse collapse

External tubular steel struts puncturing the shell-like concrete roof of Paris Charles de Gaulle Airport's newest concourse likely triggered the May 23 collapse [RECORD, July 2004, page 163], say preliminary findings of a French government probe released last week. But investigators have yet to explain why the structure's behavior changed suddenly on a Sunday morning, 30 months after its construction. The collapse killed four people.

The lower number of struts in play reduced the bending strength of part of the 2,133-foot-long shell, causing it to break in flexure, suspect investigators. However, a conclusive explanation is unlikely before the end of this year, says Jean-Armand Calgaro, one of four experts on the government commission. The commission, appointed two days after the collapse and led by senior civil engineer Jean Berthier, was not asked to assign blame. Berthier's team has ruled out a shearing failure of columns supporting the flat tube-shaped roof as the cause of the disaster. Subject to further surveys, the commission also eliminated foundation pile settlement and the legacy of known column construction problems as likely causes. Peter Reina



IWP* Aurora" composite doors from JELD-WEN just won't grow old. While we design doors with the visual intrigue of old-world, weathered wood doors, each one will consistently perform like it was installed just yesterday. In fact, IWP Aurora doors are engineered to withstand harsh weather and extreme temperatures for years. These benefits, as well as a host of designs and options, are sure to attract your customers. To learn more about reliable JELD-WEN* doors, visit www.jeld-wen.com/auroradoors.

Shown: IWP Aurora A1322; Inset, IWP Aurora Knotty Alder A1322.

RELIABILITY for real life™





Record News

Madrid's cultural axis seeing splendid improvements

The first of a series of improvements to the cultural facilities around Madrid's Prado Museum were unveiled this June with the inauguration of an addition to the Thyssen-Bornemisza Museum and the partial opening of Jean Nouvel's addition to the Reina Sofía Museum of Contemporary Art. Other work under way includes Rafael Moneo's addition to the Prado, which will open sometime next year; Herzog & de Meuron's Caixa Forum Madrid, a center for contemporary art run by the Caixa Foundation; and a restructuring of the surrounding streets into a pedestrian-friendly "Cultural Axis" by a team led by Alvaro Siza.

The 86,000-square-foot annex to the Thyssen occupies two buildings adjacent to the 18th-century palace rehabilitated by Moneo in 1992, and accommodates additions to the original collection. The project, by Barcelona architects Manuel Baquero, Robert Brufau, and BOPBAA (Josep Bohigas, Francesc Pla, and Iñaki Baquero), involved partially gutting an early-20th-century palace and apartment located behind the museum's entry garden and inserting new galleries matching the proportions and finishes of Moneo's spaces.

Nouvel's addition to the Reina Sofia features three pavilions grouped around a patio, dramatically shaded by a soaring cherry-colored metal canopy. It increases the museum's space by 60 percent, and includes a patio-level café and a library, composed



of a series of sculptural glass-walled terraces overlooking the street.

Moneo's discreet brick and stone structure behind the Prado, meanwhile, incorporates a 16th-century

cloister, a surviving fragment of a monastery once occupying the site. The new spaces supply visitor and technical services lacking in the original 1785 Neoclassical building, including temporary exhibition galleries, a restaurant, auditorium, library, and restoration studio. *David Cohn*

Destination architecture reaches out

Santiago Calatrava's \$23.5 million "Sundial Bridge" opened in Redding, California, on July 4 weekend. The gleaming white, cable-stayed pedestrian bridge, paved with translucent glass and veined granite, spans 700 feet across the Sacramento River. It has a single, 217-foot-tall pylon that leans back at



a 42-degree angle, creating an upward sweep that supports the bridge deck. The eye-catching structure is drawing record numbers to this normally sleepy town (population 84,000). "It's having a huge effect," says tourism director Angela Byrd. "From what I've seen, there haven't been fewer than 100 people on that bridge since the day we opened it." S.L. and T.I.

Meet the Door with a Split Personality

Power operation only when you need it. Balanced door operation when you don't.



Power Now is a classic balanced door during manual operation, and opens with power only when needed.

Our revolutionary design eliminates complicated, unsightly surface mounted hardware. A concealed low energy operator and actuating arm provide opening force on demand.

Our standard hardware provides the closing force. When used manually Power Now is pure Ellison.

ellison Bronze, Inc.

www.ellisonbronze.com

CIRCLE 16 ON READER SERVICE CARD OR GO TO WWW.LEADNET.COM/PUBS/MHAR.HTML

power opens the door on demand, ellison closes it.











KUSSER AİCHA Graniteworks USA

Design with Natural Stone

Making the Impossible Reality!

- Original KUGEL
 Floating Ball
 Floating Objects
 Monumental Works
- of Art Granite Fountains, Waterwalls
- · Natural Stone Elements
- Prestressed GraniteCustom Design
- · Complete Engineering Support





New York's Javits Center design shows off world's largest green roof

In late June, New York's Jacob K. Javits Convention Center unveiled plans for a greatly expanded space, designed by Saint Louis–based HOK.

The new structure, expanding north and west from the current space by I.M. Pei, will almost double its size. Currently, Javits is one of the smallest of any major U.S. convention space, at 760,000 square feet. The new center will boast revamped interiors and exteriors and will meas-

The Javits's green roof, designed by HOK, has folds reminiscent of the Hudson River's land shelf.

ure 1.34 million square feet.

A notable feature of the new design is a 22-acre green roof, which will be the largest in the world, the firm says. Covered with seedum, the roof will be made up of folded planes, inspired by the geography of the Hudson River Valley, while the layout, as described by HOK principal Kenneth Drucker, AIA, is inspired by Central Park's Great Lawn. "Once we realized we would be surrounded by several 50-story buildings

(part of the planned Hudson Yards project), we thought we would could really relate to the park."

Because of upkeep difficulties, only about 5 acres will be accessible to the public, in the form of hardscape, grassy areas, and an esplanade. Construction on the project is set to begin in 2005. Legislation to authorize spending for the Javits expansion is currently pending in the New York State Assembly. *S.L.*

Big and Green: One of the tallest buildings in Manhattan will also be eco-friendly

In late June, Cook + Fox Architects unveiled designs for Bank of America tower, which will likely be the second-tallest building in New York City, and, the firm says, one of the most environmentally-friendly tall structures in the U.S.

The 2.1-million-square-foot, 945-foot-tall skyscraper, located on Sixth Avenue between 42nd and 43rd Streets, will be made largely of glass, steel, and aluminum. Its form will incorporate large angular folds and vertical lines, helping provide varied views of the surrounding cityscape from inside and change viewers' perception as they walk around the building. The design, firm members point out, is also meant to reduce wind drag against the tower, particularly its upper portions.

The project's green features build on those of the Condé Nast Building, 4 Times Square, next door. Firm principal Robert Fox, AIA, worked on the building with Fox & Fowle. Daylight at Bank of America is increased with taller ceilings (up to a foot taller than most office buildings, which explains why the mammoth tower will only have 54 stories) and floor-to-ceiling windows, while an on-site cogeneration plant will provide much of

the building's energy. Other green elements include LED lights, recyclable building materials, waterless urinals, a gray-water system to capture wastewater and rainwater, and under-floor displacement air ventilation that allows for air filtering and individual heat and air control. An urban garden room will greet visitors on the lower levels. The building will also incorporate the restored and



The crystalline Bank of America tower will dominate Bryant Park.

reconstructed 1,000-seat Henry Miller Theater.

"We knew we had to keep pushing the limits of green architecture," says Fox. The building will house Bank of America's offices on its lower half, and a number of future tenants on its upper floors. It is scheduled to break ground in August and open in 2008. S.L.

800-919-0080 www.kusserUSA.com Science Museum of Virginia Richmond VA Floating Sphere Diameter 8'08-5/16" Material: Bon Accord Granit

Largest Floating Granite Sphere in the World

CIRCLE 17 ON READER SERVICE CARD OR GO TO WWW.LEADNET.COM/PUBS/MHAR.HTML

INTRODUCING SLOAN NO FLUSH, NO FUSS WATERFREE URINALS

Water Conservation.
Superior Performance.

Design your next "green" restroom with Sloan Waterfree Urinals. Sloan offers the latest in water-saving technology—without sacrificing performance—with sleek, contemporary styling that complements any restroom design.

Sloan Waterfree Urinals keep restrooms fresh, eliminate water usage and provide additional benefits including:

- Water-efficient LEED™ credit points
- Hygienic touch-free, odor-free operation
- Easily replaceable cartridge filters waste and seals in odors
- Easy installation and less maintenance

Sloan Waterfree Urinals, which contribute to water-efficient LEED credits, save nearly the capacity of your average swimming pool per cartridge—savings that have a meaningful impact on building operating costs year after year.

Call 800-9-VALVE-9 (800-982-5839) for your FREE brochure or visit www.sloanwaterfree.com to learn more.

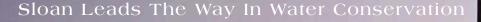
Cartridges Filter Waste, Lock in Odor



The cartridge acts as a funnel directing flow through the liquid sealant ①, preventing any odors from escaping, Next, the cartridge collects sediment ②, allowing the remaining waste to pass freely down the drain ③.









800.9.VALVE.9

(800-982-5839)

www.sloanwaterfree.com

CIRCLE 18 ON READER SERVICE CARD OR GO TO WWW.LEADNET.COM/PUBS/MHAR.HTML

Record News

ARCHITECTURAL RECORD curating Venice Architecture Biennale's American Pavilion

The U.S. State Department has chosen ARCHITEC-TURAL RECORD to curate the U.S. Pavilion exhibition at the Venice Architecture Biennale this September.

Entitled *Transcending Type*, the exhibition, developed by RECORD editors, will feature six vanguard U.S. firms exploring new forms and uses for iconic modern building types, and providing a fresh perspective on structures that have been replicated globally. Drawings, digital media, and three-dimensional installations will present new visions for the shopping center, apartment tower, sports arena, parking garage, spiritual space, and highway interchange.

"This exhibition lifts architecture out of the familiar, giving these building types a new energy and sense of possibility," says Robert Ivy, FAIA, RECORD editor in chief and exhibition commissioner.

The show will be on view at the U.S. Pavilion in the Giardini di Castello from September 12 to

November 7, 2004, and is part of the 9th International Architecture Exhibition of the Venice Biennale—whose theme, "Metamorph," signals critical transformations in architecture over the past 50 years. *S.L.*

Firms and projects represented:

- George Yu Architects, Los Angeles: Shopping Center
- Kolatan/MacDonald Studio, New York: Residential High-rise
- Studio/Gang/Architects, Chicago: Sports Arena
- Lewis.Tsurumaki.Lewis, New York: Parking Garage
- Predock_Frane, Los Angeles:
 Spiritual Space
- Reiser + Umemoto, New York: Highway Interchange










Exhibition entries by (clockwise, from top left) Predock_Frane; George Yu Architects; Kolatan/ MacDonald Studio; Reiser + Umemoto; Lewis.Tsurumaki.Lewis; and Studio/Gang/Architects.







The award-winning PNC Firstside Center is the largest commercial building in the United States to receive a Silver LEED™ rating, and the EPIC Wideck long-span roof deck that crowns the structure's cavernous, five-story atrium helps make it possible. Wideck is a natural choice to help a project go green by permitting curtain walls and clerestories as light sources, and by supplying inherently-recycled steel as a building material. Wideck can be specified with three appearance options, and with acoustical elements to help reduce interior sound reflection.

CIRCLE 19 ON READER SERVICE CARD OR GO TO WWW.LEADNET.COM/PUBS/MHAR.HTML

Eleven Talbot Avenue, Rankin PA 15104 USA PHONE: 877-696-3742 (toll-free) FAX: 412-351-2018



www.epicmetals.com

The Think® chair conforms to your body. It also conforms to the highest environmental standards.

Yet it's so positively nonconformist. When engineers, environmentalists and top designer Glen Oliver Löw put their heads together, the Think® chair was born. Both graceful and intuitive, it uses dynamic seat and back flexors to support and follow the movement of the user. The Think chair's effect on the planet has been equally well thought out. global Life Cycle Assessment was conducted to determine its lifelong impact. To learn more about Think, the chair with a brain and a conscience, call 800.333.9939



or visit www.steelcase.com.

Record News

First of the "Houses at Sagaponac" completed



The Hariris' house is one of several Modern dwellings by big-name architects in the new development.

In one of the country's most fashionable vacation spots, the Hamptons, on New York's Long Island, developer Harry Coco Brown has completed the first home of his development, Houses at Sagaponac, and placed it on the market. The building is one of 34 modern, architecturally distinctive vacation homes designed by well-known architects.

The home's architects, sisters Gisue and Mojgan Hariri, designed the four-bedroom, wood-framed structure in a Modernist style. A cantilevered ramp leads to two elevated rectangular volumes with grayish cedar siding that form an L-shape around a large swimming pool. A wooded lot provides privacy to a sleek house that otherwise exhibits openness. Substantial exterior sections, meanwhile, are made of floorto-ceiling windows.

Three other houses under construction are due to be finished by the end of the year. A Buddhist-style structure, designed by Henry Cobb, FAIA, has separate pavilions inside a courtyard linked by a columned passageway with 108 louvered doors made of teak. Another, by Shigeru Ban, will be surrounded by a small

forest of 12-foot-high bamboo, and is distinguished by structural supports that are made from cabinets, bookcases, and other furniture.


A former head of development for 20th Century Fox, Brown arranged the project on a roughly 120-acre failed subdivision that he bought a decade ago. The area is today one of the largest unbuilt parcels of land in the Hamptons. Like an art film producer, Brown saved money by getting star architects to give him cut-rate prices on their designs. He even used product placement: Brown says Viking, Lutron Lighting, and Sony gave him bargains on their products for the opportunity to be involved.

The unique development, Brown comments, is a reaction against the new, elaborate "McMansions" with manicured lawns that are fast gobbling up the area's remaining open space. In contrast, Brown's houses are set in a densely wooded, trail-laden area, are moderately scaled, and eschew ornamentation. "We can have community without having conformity—it won't be ersatz old-fashioned," says Brown. Alex Ulam

First London Architecture Biennale draws thousands

More than 25,000 people attended the inaugural London Architecture Biennale that was staged June 19–28. The brainchild of former *RIBA Journal* editor Peter Murray, the event featured more than 70 talks, parties, seminars, film screenings, exhibitions, debates, and other events, uniting the public with architects, artists, designers, politicians, and celebrities to explore the past, present, and evolving future of Clerkenwell, an area of the city chosen as the biennale's first location, due to its identity as a creative hub.

One of the many highlights was the *Urban Interventions* exhibition, profiling the work of more than 50 leading, locally based architects, including Zaha Hadid, CZWG, Wilkinson Eyre, AHMM, and McDowell and Benedetti. Meanwhile, a record-breaking 1,162 attended an evening lecture at the Barbican Centre by Hadid. Among other events was a debate about Prince Charles's role in recent architecture, and another on the role of the creative industries in urban regeneration. A new guide to the area, Clerkitecture, featuring its historic gems and recent redevelopments, was published during the biennale. The event's runaway success means it will be extended to other areas of London in successive years. "The biennale really touched a chord. The huge response and positive feedback means that the LAB is now a permanent fixture in the capital's calendar," said Murray. *Lucy Bullivant*









detail from the Fleur de Lis Collection part of the designer series

StoneRiverBronze.com

Record News



Richardson's Trinity Church in next phase of renovation

This summer, the restoration of H.H. Richardson's Trinity Church in Boston shifted to the landmark building's murals and stained glass. Conservation experts will spend the next year stabilizing, cleaning, and restoring roughly 9,500 square feet of murals and decorative painting by John La Farge.

Trinity Church takes a dominant seat in Boston.

Work on Trinity's stained glass, designed by La Farge and others, will take roughly two years. This spring, workers finished patching and weatherproofing the exterior of the 127-year-old church's brownstone central tower.

The La Farge designs, last retouched in the 1950s, line the tower's interior. Water damage and peeling is mostly confined to the decorative painting. The stained glass includes La Farge's multilayered designs, some of which require disassembly and cleaning.

The Trinity parish has also added a basement meeting room, upgraded the electrical system, and drilled six 1,500-foot geothermal wells. The Trinity project, for which the parish aims to raise \$53 million, is headed by Goody Clancy and Associates. *Ted Smalley Bowen*

High Line finalists unveil imaginative designs

On July 15, New York's Friends of the High Line (FHL) unveiled designs by four teams competing to redesign Manhattan's High Line, a dormant rail trestle spanning some 1.5 miles along the city's west side.

The winning team will be selected this August and, by early 2005,

FHL and the city hope to have a master plan that will allow construction to begin in 2006. **Field**

Operations and Diller Scofidio + Renfro, with Olafur Eliasson, Piet

Oudolf, and Buro Happold's "Agri-tecture" is a flowing mixture of organic and man-made environments, soft and hard surfaces (including a bridge, mound, pit, and "flyover"), with diverse grasslands punctuated by open and enclosed gathering spaces. Zaha Hadid Architects, with Balmori Associates, Skidmore, Owings & Merrill, and studio MDA has created a sleek and futuristic vision for the High Line, a techno-friendly environment that seeks to establish a "connection between landscape, topography, and architecture." Open and enclosed walkways will traverse parks and public spaces, anchored by a marketplace at the southern end of the structure. **TerraGRAM**: Michael Van Valkenburgh Associates, with D.I.R.T. Studio and Beyer Blinder Belle visualizes a "park meander," a diverse array of green environments laid down in the midst of extreme

urbanity: miniature forests, an urban canyon, and

Designs by (clockwise, from top) Field Operations and Diller Scofidio + Renfro; Steven Holl; Zaha Hadid, SOM, and others; and TerraGRAM.

azalea thickets. The team based its ideas on "appreciation for this industrial landscape and accepting it for what it is—degraded and in some cases toxic"—though possessing inherent beauty and a New York—style resilience. Steven Holl Architects, with Hargreaves Associates and HNTB plans a "suspended valley" with greenways and pathways anchored on one end by an observation tower and 500-person event space, and on the other by a water-taxi pier on the Hudson River. Ilan Kayatsky



New PVC-Free Acrovyn® 3000 performs better than traditional Acrovyn Wall Protection. It has the same outstanding impact resistance, Class I fire rating, universal code compliance and comprehensive color range. But the important difference you can't see with Acrovyn 3000 is its built-in protection for our environment. For literature detailing the comprehensive Acrovyn 3000 line – including Wall Covering – and its timely, exciting benefits, call 1-888-621-3344 or visit www.c-sgroup.com.

CIRCLE 23 ON READER SERVICE CARD OR GO TO WWW.LEADNET.COM/PUBS/MHAR.HTML



NATIONAL BUILDING MUSEUM AT NBV

lectures

August 16 The Smart Money Is On Smart Growth

Robert Puentes, senior research manager of the Brookings Institution Center on Urban and Metropolitan Policy



August 23 Downtown Revitalization and Historic Preservation

Rodney L. Swink, FASLA, director of the Office of Urban Development in the North Carolina Division of Community Assistance

August 24 Vincent James

principal of VJAA, Minneapolis, MN, featured in the exhibition *Liquid Stone*

exhibitions

Samuel Mockbee and the Rural Studio: Community Architecture

through September 6, 2004



Symphony in
Steel: Ironworkers and the
Walt Disney Concert Hall

through November 28, 2004

Liquid Stone: New Architecture in Concrete

through January 23, 2005

national building museum

401 F Street NW Washington, DC 20001 202.272.2448



www.NBM.org

For more information and to register for programs, call or visit our website. Discounts for members and students.

Record News On the Boards



New day dawns for Philip Johnson's New York Pavilion

Philip Johnson, FAIA's New York State Pavilion, a now-derelict amphitheater and gallery complex that opened as a whimsical attraction for the 1964–65 World's Fair, is poised to undergo a substantial alteration. Queens Theatre in the Park, a community playhouse that has occupied the pavilion's cylindrical Theaterama building

since 1991, will break ground this fall on a \$5.2 million addition designed by Caples Jefferson Architects and Lee/Timchula Architects. The project (left) will include a cabaret space, offices, and a 3,000-square-foot, spiral-shaped lobby, nestled between the Theaterama and three saucerlike observation towers (seen in the 1997 film *Men In Black*). The lobby, at the entry of the Tent of Tomorrow, an outdoor arena that is the pavilion's most significant space, will be clad in glass, and its roof punctuated by skylights to soften its visual impact and maintain views.

Meanwhile, New York City's Department of Parks & Recreation has issued a "request for expressions of interest" to rehabilitate the pavilion itself. Another interested group is CREATE Architecture Planning & Design, which is forming a nonprofit organization dedicated to stabilizing the Tent of Tomorrow and converting it into an aerospace museum. CREATE has teamed with several companies, including Johnson's firm Philip Johnson Alan Ritchie Architects. James Murdock

Van Egeraat's "city in a city" for Moscow

Dutch architect Erick van Egeraat has designed a bold new addition to Moscow's urban fabric, a 3-million

square-foot, mixed-use conference, shopping, and residential complex called Capital City Moscow. Consisting of two towers to the north, at 61 and 72 stories, respectively, joined by three conical domes of varying sizes in front, the redevelopment's major volumes rely on a series of interconnected routes on different levels to navigate the landscape.

Commercial and leisure spaces occupy the



lower stories and domes, commercial spaces make up the intermediate tower floors, and the upper stories accommodate apartments with a

broad range of floor plans. This last element is achieved through a nonorthogonal, twisted plan, using cantilevered floors for layout flexibility and to create a more slender silhouette.

"The great variety of apartments creates the idea that tenants occupy a different space from their neighbors," says Van Egeraat. The project is slated for completion in 2005. *Nick Olsen*

Shuttleworth's first new design memorable

Ken Shuttleworth, the creative force behind many of Norman Foster and Partners' projects, who recently left to set up Make, a new London architectural practice that includes 21 of Foster's former staff who left to join the new firm, has announced plans for a vibrantly colored, 984-foot tower in London. The Vortex, as it is known, is hyperboloid in shape, widening at midpoint to create a slender conical form at the top of the structure. Apart from its startling appearance and scale, towering over Foster's SwissRe, two features make the project part of a new trend in London office architecture. First, it is a simple perimeter structure, like

SwissRe and Richard Rogers's planned Leadenhall tower. It will also utilize windturbine technology and groundwater cooling. The building will include office and residential spaces, effectively creating a mini-city.

Shuttleworth's concept has a 164-foot-diameter

roof, making it a prime site for a public green space. The unnamed client hopes to announce the site in the next six months. *Lucy Bullivant*





SCHOOL OF ARCHITECTURE

MASTER OF FINE ARTS PROGRAM IN ARCHITECTURE



Register Now for Fall, Spring & Summer Semesters

Artistic | Experiential | Environmental Technical | Professional | Enduring

80% Overall Job Placement upon Graduation



ACADEMY of ART UNIVERSITY FOUNDED IN SAN FRANCISCO 1929

79 New Montgomery St. | San Francisco, CA 94105

1.800.544.ARTS | www.academyart.edu

Nationally Accredited by ACICS, NASAD & FIDER (BFA-IAD)

News Briefs

New York Times Building gets vital financing GMAC

Commercial Mortgage Corporation recently agreed to provide \$320 million in construction financing to the developers of the future New York Times headquarters in Times Square. The loan will allow for construction on the

1.6-million-square-foot building to begin this fall, says David Thurm, vice president of real estate development for the Times company. Demolition of the existing buildings on the site will be completed in late July or early August, while soil cleanup will be concluded shortly afterward. S.L.



The Los Angeles Grand Avenue Authority announced the two finalists of the design competition to transform a major downtown street into a focal point of the city. The competition had attracted a roster of international "all-star" designers who have joined forces with local developers to pursue the important \$1.2 billion project and an opportunity to redefine Grand Avenue. Passing on several notable teams, the committee narrowed the shortlist to Forest City, a Cleveland-based developer that had declined to name its design team, and Related Industries, with a team comprising David Childs from Skidmore, Owings & Merrill, Howard Elkus of Elkus/Manfredi Architects, and Brenda Levin. A.M.

Cooper-Hewitt names awards finalists Rick Joy, Polshek

Partnership, Joseph E. Spear, and Rafael Viñoly were named finalists in the Cooper-Hewitt National Design Awards Architecture Design category. Sponsored by the



Smithsonian's Cooper-**Hewitt National Design** Museum, the awards celebrate contributions to the field in various disciplines, including architecture, communications, environment, fashion, and product design. Winners will be announced in October. N.O.

Shanghai planners explore efforts to preserve alley

houses City planners in Shanghai are introducing a plan to preserve the city's remaining historic buildings, called longtangs, or residential alley houses. The plan, which was proposed by local officials of one of Shanghai's wealthiest districts and the city's land bureau, aims to restore the alley houses, rather than demolish them, and to reduce the density of the neighborhoods by more than 50 percent.

One problem remains: Though the plan will give families the option of moving back into the historic



One of Shanghai's longtangs.

buildings, many residents—who survive on incomes of a couple of hundred dollars a month—will not be able to afford to pay the estimated \$625 per square meter, about 25 percent of the estimated value of the homes. "About a third of residents don't want to leave, but they also don't have the money to pay even at subsidized rates," admits Wu. J.L.L.

ACCESS CONTROL MADE ACCESSIBLE.



SCHLAGE'S NEW NARROW STILE KING COBRA LETS YOU UPGRADE THE INTELLIGENCE OF AN OPENING AFFORDABLY—FROM MECHANICAL KEYS TO ELECTRONIC ACCESS CONTROL.



King Cobra builds upon the existing Cobra by extending our proprietary key control system and elevating security with the following features:

- 12-button keypad provides 120 unique user codes—easily add or delete codes at keypad
- iButton credential reader for high security electronic chip technology in easy-to-use format
- Full mortise cylinder allows for integration into master key system
- Choose code-only, iButton-only or a combination for maximum security
- King Cobra includes Schlage's Vandlgard™ clutching lever design feature for the toughest environments

Schlage's new narrow stile King Cobra is beautiful to all but the uninvited.



format

To contact one of our 24 Security & Safety ConsultantSM offices, visit *irsecurityandsafety.com* or call 1-866-322-1237.

Inquire to see if you qualify for our no-obligation "Try Me" program.







INSPIRATION SELLS PROJECTS...



... attention to details makes them great!

At Sheehan Van Woert Bigotti, we realize the serious importance of communicating the details of pur vision. In the bidding arena, the cost pressures for a contractor and distributor to be the low bidder result in specification changes that ultimately detract from the initial vision of a project.

Our focus on truly understanding the value of the products we specify, writing a "clear" specification that defines that understanding, and our conviction in adhering to the details of our specification are the keys to achieving project excellence!


View the industry's leading line of drinking fountains and emergency equipment at www.hawsco.com/ib



CIRCLE 26 ON READER SERVICE CARD OR GO TO WWW.LEADNET.COM/PUBS/MHAR.HTML

STAR ATTRACTION

Celestial ceiling crowns Texas attraction



Knedak Bobo Group

Nothing says Texas like an impressive Lone Star. So designers insisted on a Texas-sized star atop the 2-acre atrium glass ceiling at the Gaylord Texan Resort.

And to get that type of star treatment, all it took was one call to the single source supplier, The Vistawall Group, for its constellation of architectural products including: curtain wall, storefront, doors, and a massive Naturalite custom skylight that lets all visitors see the stars at night, deep in the heart of Texas.

Call The Vistawall Group for products that help your imagination soar.

The Vistawall Group

800-869-4567 f (972) 551-6264

For specifications and detail information, visit: vistawall.com

CIRCLE 27 ON READER SERVICE CARD OR GO TO WWW.LEADNET.COM/PUBS/MHAR.HTML

The Vistawall Group A BlueScope Steel Company





NATURALITE

SKYWALL

Curtain Wall

Storefront

Entrance Systems

Operable Windows

Ventilation Systems

Slope Systems

Skylights


Translucent Panels



When planning a sanctuary addition to the First Alliance Church in Erie, Pennsylvania, both glue-laminated timber and steel joists were considered for the structural system.

Cost analysis showed a 30 percent advantage for Vulcraft steel joists, thus saving the congregation approximately \$600,000. This was enough to pay for the building fit-out including pews, floor coverings, sound system, stage lighting and custom woodwork.

Vulcraft Helped Raise A Church And Lower Its Cost.



Steel joists also created greater headroom throughout the building by allowing both the catwalk and mechanical, electrical and plumbing systems to exist inside the structural envelope.

So when you're considering costs for your next project, consider Vulcraft steel joists and deck. You'll give

TULCRAFT GROUP
thanks for what you can save.**


WWW.vulcraft.com

Brigham City, UT 435/734-9433 • Florence, SC 843/662-0381
Fort Payne, AL 256/845-2460 • Grapeland, TX 936/687-4665 • Norfolk, NE 402/644-8500
St. Joe, IN 260/337-1800 • Chemung, NY 607/529-9000 [Vulcraft of NY, Inc.]

Architect: Weborg + Rectenwald Architects • Structural Engineer: Steele Structural Engineering
Construction Manager: Solid Rock Consulting • Steel Detailer/Fabricator/Erector: Erie Steel Products

CIRCLE 28 ON READER SERVICE CARD
OR GO TO WWW.LEADNET.COM/PUBS/MHAR.HTML





Only Autodesk Revit delivers true building information modeling.

No more coordination errors. True parametric modeling. 40% less production time. And that's before you get to the really cool part. Autodesk "Revit" is the only design software purpose-built for building information modeling. So it can help you gain, and keep, new clients—even in the most competitive business environment. Plus, it incorporates the compact, fast, secure DWF" file format for viewing and publishing complex design data. And when you add the power of Autodesk Buzzsaw , you bring new levels of collaboration and productivity to every phase of every project. Test drive the Autodesk AutoCAD" Revit "Series at www.autodesk.com/revitdemo

autodesk

Dates & Events

New & Upcoming Exhibitions

Rita McBride: Theater Concrete Long Island City, N.Y.

September 12–November 29, 2004 McBride's work examines elements of architecture and design through contemporary sculpture. At the Sculpture Center. For information, call 718/361-1750 or visit www.sculpture-center.org.

Investigating Where We Live Washington, D.C.

August 13–September 12, 2004
Washington-area middle and high school students examine the city's architectural, ethnic, and cultural diversity using cameras and notebooks. The exhibition expresses their ideas and impressions of the District's Columbia Heights, Eckington, and Southwest Waterfront neighborhoods. At the National Building Museum. Call 202/272-2448 or visit www.nbm.org.

Ongoing Exhibitions

Jorn Utzon: The Architect's Universe Humlebaek, Denmark

Through August 29, 2004 This is a show illustrating Utz

This is a show illustrating Utzon's working method—his process—focusing both on the work and its sources of inspiration. At Louisiana. Call 45/4919-0719 or visit www.louisiana.dk.

SouthwestNET: PHX/LA Scottsdale. Ariz.

Through September 5, 2004

An exhibition of recent works by six emerging artists from Phoenix and Los Angeles. Although separated geographically, these artists explore similar issues related to the Southwest's unique version of urbanism, from its ubiquitous Postmodern architecture to the impact of suburban sprawl on the desert environment. At the Scottsdale Museum of Contemporary Art (SMoCA). Call 480/994-2787 or visit www.smoca.org for information.

Samuel Mockbee and the Rural Studio: Community Architecture Washington, D.C.

Through September 6, 2004

Both a practical program for educating future architects and a vital force for improving living

conditions in one of the nation's poorest regions, Auburn University's Rural Studio began with the drive and vision of Samuel Mockbee (1944–2001), who was posthumously awarded the 2004 AIA Gold Medal. The exhibition includes both models and photographs of the projects, as well as a number of Mockbee's paintings and sketchbooks from the Rural Studio. At the National Building Museum. Call 202/272-2448 or visit www.nbm.org for further information.

Absent Wall: Recalling Gordon Matta-Clark's Garbage Wall (1970) Montreal

Through September 6, 2004
An installation presented in conjunction with Out of the Box: Price Rossi Stirling + Matta-Clark. At the Canadian Centre for Architecture. Call 514/939-7000 or visit www.cca.qc.ca.

Big & Green: Toward Sustainable Architecture in the 21st Century Chicago

Through September 12, 2004
This national touring exhibition presents 50 projects from around the world portraying architecture that demands less of our natural resources and infrastructure, enhances comfort, and is economical over the life of a building. In the ArchiCenter. Call 312/922-3432 or visit www.architecture.org.

A.R.E. Workstation Phoenix, Ariz.

Permanent installation

The A.R.E. (Architects Registration Exam) Workstation project by the Associates Committee of the Central Arizona Chapter AIA was inspired by the recent move by NCARB to come up with the A.R.E. Version 3.0. In the AIA AZ Gallery. For further information, call 602/252-4200 or visit www.aia-arizona.org.

Lectures, Conferences, Symposia

Houston Mod: Leo Marmol Houston

August 19, 2004

Leo Marmol, AIA, managing principal of Marmol Radziner + Associates of Los Angeles, will be the second annual speaker of the Houston Mod

Say hello to Autodesk DWF Composer.

And say goodbye to overnight couriers.

New Autodesk® DWF™
Composer software is the world's only design review application built for a digital "round-trip." This means you can overlay digital markups directly onto files built in the latest release of most Autodesk products. Including AutoCAD® 2005 software! Shorten your review cycle time, minimize errors, and reduce costs with an entirely digital review process.

Now for a limited time, get Autodesk DWF Composer for the low introductory price of \$99!

Visit www.autodesk.com/ roundtrip for details.

autodesk®

© 2004 Autodesk, Inc. All rights reserved. Autodesk, AutoCAD, and DWT are either registered trademarks or trademarks of Autodesk, Inc., in the USA and/or other countries. All other brand names, product names, or trademarks belong to their respective holders.


La Biennale di Venezia

U.S. Pavilion, 9th International Architecture Exhibition

Architectural Record and the Bureau of Educational and Cultural Affairs of the U.S. Department of State in cooperation with the Peggy Guggenheim Collection and the U.S. Embassy Rome

present the exhibition

Transcending Type



Featuring 6 Architects in the Vanguard of Contemporary Design

- 1 Lewis.Tsurumaki.Lewis
- 2 George Yu Architects
- 3 Kolatan/MacDonald Studio
- 4 Studio/Gang/Architects
- 5 Predock Frane
- 6 Reiser + Umemoto

Venice, Italy September 12 - November 7, 2004

Patron:

autodesk

Contributor:



Supporter:



Supporting architectural firms:

Gensler, Kaplan McLaughlin Diaz, Pei Cobb Freed & Partners, Perkins Eastman Architects, Cesar Pelli & Associates, Murphy/Jahn Architects, Fox & Fowle Architects, Kohn Pedersen Fox Associates

Special thanks to:

The Architectural League and Craig Robins

Dates & Events

August lecture. His firm is responsible for the restoration of Richard Neutra's Kaufmann House in Palm Springs. At the MFAH Brown Auditorium. For information, visit www.marmol-radziner.com or www.houstonmod.org.

Downtown Revitalization and Historic Preservation: Creating More Livable Cities for the 21st Century Washington, D.C.

August 23, 2004
Rodney L. Swink, FASLA, director of the Office of Urban Development in the North Carolina Division of Community Assistance, will discuss livable downtowns and how they may guide the growth of other urban areas. At the National Building Museum. Call 202/272-2448 or visit www.nbm.org.

ARMA 2004 Summer Meeting Kansas City, Mo.

August 24–26, 2004
The Asphalt Roofing Manufacturers
Association (ARMA) is the North
American trade association representing the manufacturers and
suppliers of bituminous-based residential and commercial fiberglass
and organic-asphalt-shingle roofing
products, roll roofing, built-up roofing systems, and modified bitumen
roofing systems. At the Fairmont
Hotel. Call 202/207-0917 or visit
www.asphaltroofing.org.

Future Office: Design, Development, Community Charlotte, N.C.

August 26–28, 2004
Conference featuring Frank Duffy
(London), Eugene Kohn (New York),
Christoph Ingenhoven (Dusseldorf),
Ken Yeang (Kuala Lumpur), and
many other research, urban design,
and development participants
focusing on new trends in workplace
environments, office buildings, and
community design. At the Westin
Charlotte Hotel. Call 919/833-6656
or visit www.aianc.org.

Holophane Commercial and Retail Lighting Seminar Newark, Ohio

August 30, 2004
This seminar will provide an overview of lighting technology with detailed discussions on lighting by application. At the Holophane Light & Vision Center. Call 740/349-4258 or visit www.holophane.com.

Competitions

The 2004 Design Charrette: Urban Legends Houston

Deadline: August 7, 2004
The RDA Partners of the Rice
Design Alliance invite interested
parties to participate in a juried
competition, Urban Legends, an
exercise that will focus on mixeduse urban development. At the
Gerald D. Hines College of
Architecture. For more information,
call 713/348-4876 or visit
www.rda.rice.edu.

The International Bauhaus Award

Deadline: October 23, 2004
When cities become transit places, the urban space changes: Flexibility and mobility become key qualities. For further information, visit www.bauhaus-dessau.de or e-mail award@bauhaus-dessau.de.

Architecture for Humanity 3rd International Design Competition

Deadline: October 1, 2004
A competition to design a facility in Somkhele, South Africa, an area with one of the highest HIV/AIDS rates in the world. It will be run by medical professionals from the Africa Center for Health and Population Studies and will serve as a gathering place for youth between ages 9 and 14. For more information, visit www.architectureforhumanity.org.

Send events to elisabeth_broome@ mcgraw-hill.com.


YKK AP Covers All The Subjects.



YKK AP is your single source of quality glazing systems for innovative designs. Specify YKK AP products for your next school project. For more information call 1-800-955-9551, or go to www.ykkap.com.



Palmetto Elementary School, Orlando, Florida Architect: Reynolds, Smith and Hills Inc. Glazing Contractor: NR Windows, Inc.



industry. Brilliant colors, exotic metals, textured metals and faux finishes of beautiful wood and stone, all offering the same advantages the industry has come to expect from ALPOLIC*. Advantages like the rigidity of heavy gauge monolithic metal in a lightweight material with superior flatness, vibration dampening, durability and ease of maintenance. ALPOLIC* panels can be curved or bent with ease, using ordinary woodworking and metalworking tools. ALPOLIC*'s use of incredibly clear Lumiflon* resin paint finish guarantees the most brilliant, most durable ACM panels ever, with a gloss range that's more than twice the industry standard. ALPOLIC* Aluminum and Metal Composite Materials are so far ahead of other products on the market today that using anything else is simply a step backwards. Specify them on your next project and see just how unlimited your imagination can be. For more information call 1-800-422-7270 or visit www.alpolic-usa.com.

REFLECTING THE FUTURE, TODAY,

For and about the new generation of architects

archrec

FOR THE EMERGING ARCHITECT

This month's Design section profiles two architects with different architectural backgrounds who have come to agree on their special brand of design. And in Work, we find out what several students at the University of Texas, along with their professor, have done with their summer vacation. As always, more information can be found regarding these stories in the archrecord2 part of our Web site.

DESIGN

Materialism and architecture



Monika Häfelfinger describes herself as a rational-minded architect. Her partner, Austin Kelly, says he is the opposite of rational. "Our backgrounds are Minimal versus Expressionist," states Kelly.

Häfelfinger, born in Switzerland, worked for Herzog & de Meuron; American-born Kelly has worked with Frank Gehry and Eric Owen Moss. After spending time in Europe, though, Kelly's approach to architecture shifted. "Originally, my concept of architecture was all about expressionistic forms of the building and how it related to the city," he explains. "But now Monika and I are like-minded architects in that we look at projects from all points of view." In 2000, this pair created XTEN Architects in Los Angeles.

The first project on which Häfelfinger and Kelly collaborated was a residence in the Los Angeles area. "The owner held a minicompetition for young local architects," says Kelly, "and we won

with our design, Polyhouse." Located on the edge of the Venice, California, canals, the house is sheathed mainly in polycarbonate panels and glass to take advantage of the adjoining canal and park. At different times of the day, the changing light gives the panels varying levels of translucency.

The Polyhouse is an example of an overriding theme in XTEN's concept of design. "Synthetic is a word we find ourselves using a lot," Kelly points out. "It comes from synthesis, from resolving the multiple constraints and requirements of a project through differentiated uses of one specific material and one highly articulated form." So while the Polyhouse's main building material is polycarbonate, another project, the vhouse, utilizes redwood throughout the exterior and interior, and their mhouse's double-height studio's main element is ribbed aluminum. This single massing and material strategy sets XTEN's architecture apart from that of other young firms, which tend to use what Kelly calls a "collage approach."

In 2002, XTEN established an associate office in Switzerland to more easily coordinate projects and competitions the team is involved with in the Basel area. One of these projects is himmelrain, a residential program that includes apartment buildings, courtyards, and walkways. The number of units required by the



mhouse (top), Marina Del Rey, Cal., 2003.

vhouse (middle), Los Angeles, Cal., 2002.

Polyhouse (bottom) Venice, Cal., 2001.

Once they find a material that works for a project, the XTEN architects use the material almost exclusively in as many ways and scales as possible. The firm plans to continue this focus on materials in future projects.



DEPARTMENTS

developers could easily have interfered with the scenic surroundings. XTEN was short-listed by these developers when they presented a plan that, instead of tall buildings, consisted of nine separate low-rise structures. Häfelfinger explains how they took into account European ways of living during the planning stage. "It was necessary to integrate handicap accessibility into the design because it's not unusual for many generations to live together in Europe. An elder generation's needs are a factor. And, unlike gated communities commonly found in the States, the grounds are open, and nonresidents can pass through easily. The patio doors of the ground-level apartments open up onto communal space and walkways. There aren't any fences involved."

With himmelrain soon breaking ground and 90 percent of the units already sold, XTEN is looking forward to working on other large-scale projects that will explore experimental work. These ventures include a 60,000-squarefoot boutique hotel and the renovation of a 1960s-era bank building, both in the Los Angeles area. Kelly adds, "Like many of our projects, XTEN is very much a work in progress." Randi Greenberg

For more projects and photos of XTEN Architects and to find out how to submit your portfolio, go to archrecord.construction.com/archrecord2/



himmelrain, Sissach, Switzerland, 2004. These tri-level apartment buildings will be clad in varied materials, including plaster, glass, and zinc. The facades will have the effect of reducing the scale of the buildings to better integrate with the landscape.



WORK

Students build from the ground up

The house (above) has 1,200 square feet, with cisterns, porches, and landscaping that includes gabion walls (shown right, with team members).

Eight graduate students, eight undergraduates, and one faculty member at the University of Texas at Austin have spent this summer under the blazing Texas sun, hard at work building a house. UT's School of Architecture's first design-build studio. called Design > Build > Texas, broke ground on the single-family residence

in mid-May. Designed and constructed by the students, the two-bedroom. two-bath, 1,200-square-foot house will demonstrate environmentally sensitive siting and design within an affordable context. The house sits on a 1.5-acre plot on a 1,000-acre ranch in Johnson City, about an hour outside Austin.

Materials include wood and steel

framing, precast and poured-in-place concrete, as well as rammed-earth and straw-bale construction. Photovoltaics, solar panels, rainwater collection, and other sustainable technologies will also be used. Once com-

pleted, the house will serve as guest quarters for the larger ranch, and will offer educational tours and events.

"This house is a model for an extreme area," says Louise Harpman, associate dean for undergraduate programs at UT, and the initiator of the project. The realization of Design > Build > Texas is a coup for Harpman. An eight-year veteran of

Yale's School of Architecture, where she was the studio director for the Yale Building Project, Harpman came to Austin in the fall of 2003 hoping to accomplish what she could not at Yale. With a single donor giving the students land plus \$120,000, and around 15 building-product donors stepping up to be involved, the program was a huge success. According to Harpman, it's the first of its kind. "Most university design-build programs build for a local not-for-profit, an agency, or a developer," she says. "For us, the demand of trying to 'sell' the house has been lifted. This is a true academic, experimental project, where the students can put all those things they've learned in class to the practical test."

With completion planned for early September, Harpman is now courting three possible donors for UT's next design-build studio, and she and the students have submitted the program to the U.S. Green Building Council as a replicable education prototype. Ingrid Whitehead

There's more to this story—to find additional information and photos, go to our Web site:

archrecord.construction.com/archrecord2/

Heritage Style Luminaire

Era® Series

2 Sizes

3 Arm Designs

70 - 400 Watt






16555 East Gale Avenue City of Industry, CA 91745 626/968-5666

www.kimlighting.com

Made in America







Palazzo™ Series Interior Doors. The sophisticated lines of the classical.

Inspired by fine Italian design tradition, Palazzo™ interior doors add elegance and warmth to any home. Their distinct raised moulding, unique high-definition panel profiles and smooth paintable surfaces are the perfect start of a beautiful room.

Masonite. The Beautiful Door.®

CIRCLE 32 ON READER SERVICE CARD OR GO TO WWW.LEADNET.COM/PUBS/MHAR.HTML

Redevelopment plans have long failed in Detroit. The newest round are different, but will they work?

Correspondent's File

By Kate Stohr







Developments like Max Fisher Hall (left) and the renovated Renaissance Center (right) are coupled with efforts to transform abandoned green spaces (center).

When it opened in 1977. Detroit's Renaissance Center was intended to herald, as its name implies, the revival of downtown Detroit. Thirty years later, the looming riverfront hotel complex overlooks an urban landscape pockmarked by majestic ruins, vacant lots, and underused infrastructure. Urban prairies grow in neighborhoods once inhabited by assembly-line workers and newly minted car barons (the city owns more than 40,000 vacant lots). Saplings have taken root between the rotting floorboards of arsonstricken buildings, and lonely patches of still-viable structures are surrounded by vacant and abandoned property.

Separated from the rest of Detroit's downtown by concrete berms and Jefferson Avenue, the center's six glass-plated towers struggled to retain tenants despite a round of renovations in the mid-1980s, and did little to stem the

Kate Stohr is a freelance journalist and a cofounder of Architecture For Humanity.

exodus from the city. And while the RenCen, as it has come to be called, still dominates the skyline, instead of encouraging investment, the isolated development has become a looming symbol of Detroit's many illfated revitalization attempts.

Now, courtesy of its new owner, General Motors, Renaissance Center is getting a much-needed overhaul. And with the Super Bowl coming to Detroit in 2006, the city is dangling incentives to many building owners to repair rundown facades, cracking down on building-code violations, and investing millions of dollars in streetscape improvements. At the same time, projects ranging from loft conversions to adaptive reuse of historic landmarks to the redevelopment of the city's waterfront have introduced a sense of steady progress after years of stop-and-go redevelopment efforts. This has left many to wonder: Is the city at last on the verge of a long-promised renaissance? Will the latest spate of rebuilding rekindle investment in Detroit, or will it be just another round in a seemingly Sisyphean

battle to recapture the capital-ofthe-car's once-vibrant past?

"There's a lot of buzz and enthusiasm coming up from the community," says AIA president Gene Hopkins, a Michigan native and a principal with the Detroitbased firm SmithGroup. He thinks the city's latest building push will be "contagious," and has made a point of taking AIA leaders on a tour of the city during his term. "You say 'Detroit,' and there's a lot of negative perception that comes up," he says. "A lot of people don't know Detroit. All they've heard is what it was like 20 years ago."

Detroit's rebirth has been proclaimed before. Over the years, the city has cycled through a series of stunted, sporadic, and often moneylosing revitalization efforts, from slum clearance in the 1960s to a controversial new auto plant for General Motors in the 1980s. When the People Mover started its loop in downtown Detroit in 1987, the 2.9mile monorail was to be phase one of a mass-transit project that would reconnect the city and its suburbs,

but the planned light-rail connections were never built. Critics called the monorail (which still runs) an "elevator to nowhere."

The new millennium ushered in more sky-grabbing, big-ticket development: new stadiums for the Detroit Tigers and the Detroit Lions and an ongoing battle to build three casinos. Through it all, the city's vacancy rate continued to climb, and the city spent nearly as much demolishing buildings and maintaining abandoned parcels of land as it did on new investments.

Development, change, and rehabilitation

Still, the latest wave of building projects has instilled hope in even hardened skeptics. When General Motors acquired the 5.5-millionsquare-foot Renaissance Center for \$75 million in 1996 and announced plans to invest another \$500 million renovating the hotel and office complex, the decision represented more than just a financial commitment to the city. The automaker's decision to turn one of Detroit's

CAPTURING LIGHT AND

ENERGY

ONE

WINDOW

AT A TIME

LLumar

the green building choice

EARNS UP TO 2 LEED CERTIFICATION **CREDITS**

LESS EXPENSIVE THAN LOW-E GLASS.

MORE ENERGY **EFFICIENT THAN ORDINARY** GLAZING.

PERFORMS LIKE SAFETY GLASS.

MORE DIVERSE THAN FROSTED GLASS.

800-2-LLUMAR www.llumar.com



Correspondent's File

most maligned icons into its global headquarters seemed emblematic of a citywide shift to revitalize and link together existing structures rather than begin anew, as developers had done in the past.

Seven years later, the project, headed by the Chicago office of Skidmore, Owings & Merrill (SOM), is 90 percent complete. The complex's vine-covered berms have been replaced by a stainless-steel and glass facade. A winter garden provides space for quiet lunches and congregation, while the center's original maze of confusing passageways has given way to a glass circulation ring and better way-finding. The goal, says SOM partner Richard Tomlinson, was to integrate the complex into the surrounding city, and in particular the waterfront, which is undergoing a dramatic overhaul, part of a slew of new projects.

For example, with public and private funds, the Detroit Riverfront Conservancy has begun to convert the city's industrial waterfront into a 4.5-mile sliver of bike paths, skateboard parks, and fishing areas, dubbed the RiverWalk. The plan also includes turning abandoned cement silos into art installations.

Last fall, Compuware moved into its new headquarters. The company's 15-story office tower, designed by Rossetti Associates, is part of a larger redevelopment called Campus Martius, which is intended to rekindle pedestrian life. The five-block, 9.2-acre, mixed-use development is scheduled to open late this year and will include office space, restaurants, and retail as well as a hotel and loft-style apartments, all anchored by a public square, including a band shell and an ice-skating rink.

Meanwhile, the Detroit



The Detroit Riverfront Conservancy has begun to convert the city's industrial waterfront into a 4.5-mile RiverWalk.

Symphony Orchestra opened the Max M. Fisher Music Center, designed by Diamond and Schmitt Architects, in October 2003. The \$60 million rehearsal and performance space is an addition to the acoustically acclaimed Orchestra Hall, which was rescued from the wrecking ball in 1989. It is part of a three-phase plan to revitalize its Woodward Corridor neighborhood.

Developers have also made strides in restoring what remains of the city's architectural legacy, including pre-Depression-era Albert Kahn skyscrapers, plush Jazz Age movie palaces, Gothic Revival mansions, and Prairie Style homes (ghostly reminders of more prosperous times), many of which have been abandoned and derelict for decades. For instance, the Fox,

We all know that ingrade luminaires have developed a notorious reputation when it comes to water.

They leak. They flood. They fail.

Tenaya® answers
the call with a patentpending system that
allows it to operate
continuously -- even
when submerged in up
to three feet of water.

The industry agrees, judging Tenaya® Best of Category at last year's Lightfair in New York.





Correspondent's File

Gem, and Capitol theaters have been restored and now form the heart of a new entertainment district. In addition, Schervish Vogel Consulting Architects has restored nine historic buildings in the city's Harmonie Park.

Change is also creeping into a few of the city's more desirable neighborhoods, thanks to speculation and investment in these areas. Between 2000 and 2003, building permits for single-family homes tripled, and real estate values are on the rise for the first time in decades as pioneers move into the city's historic districts and into Midtown loft conversions.

Looking beyond development

Yet even as Detroit's long urban winter may at last be thawing, there is no guarantee the city's remaining landmarks will survive its latest renaissance, or that its empty spaces will be filled with architectural works befitting its heyday. The administration has called for 13 of the city's most prominent ruins to be renovated or demolished before the Super Bowl kicks off in 2006. But despite new tax credits and other state and federal incentives, the cost of building and renovating existing structures can still outpace market values. More critically, Detroit continues to hemorrhage people. Between 2000 and 2003 alone, the city's overall population fell by 30,000, and it has shrunk from nearly 2 million in the 1950s to 911,000 today.

Thus, while subsidized investments may be helping to reconfigure Detroit's skyline, there are some who question whether rebuilding alone is the answer. The biggest challenge for planners remains knitting together the city's sprawling, frayed, and isolated neighborhoods. As the population has shrunk, so has the city's tax base. In much of



Creative reuse: The Michigan Theater has been converted into a parking lot.

Detroit, it is common to find a single home standing on what was once a lively residential block.

Basic services such as dry-cleaning, supermarkets, and restaurants can be few and far between. In some neighborhoods, liquor stores often double as food marts.

Garbage pick-up is erratic, while power outages happen regularly.

"In my lifetime, I don't think Detroit will ever get near the population it used to have," says Vogel. "In the meantime, what does one do?"

It's a question that is being asked not just in Detroit but in cities around the world. In January, Shrinking Cities, a Berlin-based group, launched a competition to address blight and abandonment in cities that have suffered dramatic shifts in population. The project, which was inspired by the massive exodus from East Germany following



Introducing

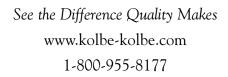
THE STERLING DOUBLE HUNG



When Kolbe & Kolbe's Research & Development team set out to design the Sterling Double Hung, they consulted with

architects, builders and industry experts from across the country to find the ideal concept behind the "perfect window." Up until now, window manufacturers have only come close. Kolbe & Kolbe's Sterling Double Hung is packed with everything you've wanted in a window, including obtrusive hardware and truly less concealed jambliners. And, whether your project calls for the low maintenance of extruded aluminum cladding or the historic look of an all wood window with true divided lites, Kolbe & Kolbe can provide exactly what you've been looking for in a window.







Correspondent's File

the fall of the Berlin Wall, will look at the effects of depopulation in four postindustrial regions: Manchester and Liverpool in the United Kingdom; Ivanovo, Russia; the Halle-Leipzig area of Germany; and Detroit.

Research is already in progress, and an exhibition is planned for September in Berlin. The show will Pitera, AIA, director of the Detroit Collaborative Design Center at the University of Detroit Mercy and one of the curators representing Detroit.

Rather than "filling in the gaps" and recreating the city in an image of its past, he sees the potential to forge a new kind of urban experience, one that does not mimic the

"WE NEED TO LOOK AT DETROIT AND OTHER SHRINKING CITIES IN MORE THAN JUST A NEGATIVE WAY."—DAN PITERA

include responses to abandonment, from failed urban revitalization projects—such as the "illuminated fields" in the former East Germany, where planners built the footprint of a community hoping to attract investment that never came—to survival farming in Ivanovo, Russia.

"We need to look at Detroit and other shrinking cities in more than just a negative way," says Dan density of cities like New York or Tokyo, but rather recasts the city's negative spaces in a positive light.

"Instead of trying to refill that space, what if all that land became meandering parks around the city?" he asks. "Perhaps there's something more dynamic that could occur that could not happen in any other city of this scale."

In fact, in 2000, the Detroit

Collaborative Design Center helped draw a vision for the city's East Side along these lines. Recognizing a grassroots movement to plant vegetable gardens and community farms on abandoned lots, the plan, called Adamah ("of the earth" in Hebrew), envisioned green spaces and small-scale agricultural industries mixed with high-density residential development in a neighborhood with one of the highest rates of abandonment in the city.

Meanwhile, artist Tyree Guyton's Heidelberg Project, a collection of abandoned homes painted in polka dots to protest the neglect of Detroit's near East Side, is one of the city's most visited tourist attractions, despite successful attempts by the city to tear down parts of the sprawling art project on two separate occasions. Closer to Downtown, Andrew Zago's park pavilion for the Greening of Detroit, a simple shelter made of steel and plastic tubing that acts as a gathering spot, has inspired a sense of community building and

possibility. At the same time, some of the city's most blighted buildings have acquired a certain post-apocalyptic cache. The United Artists Building, with its individually tagged windows, has become an urban canvas, and the Michigan Theater, now an immense private parking garage, was immortalized in the Eminem biopic 8 Mile.

Still, as city planners are quick to point out, developing the city's urban prairies into green spaces and art installations does little to bolster tax rolls. "Green space development is wonderful," says chief city planner George Dunbar, but he says the city's goal remains to attract new residents and development. "It's time for new growth."

Weighing in on the other side, Pitera says, "We have an opportunity to make a great city again. But my point is how do we make this shift and do thoughtful interventions in our environment. Not all building is good building." A point those who lived through Detroit's last renaissance understand only too well.



The ideal way to specify quality door hardware, hinges and all.

Visit www.hagerco.com to see our full selection of hardware. Register in the My Hager area to develop your own catalog and job record to log and store your door specifications.

Find exactly what you need including hinges, trim, thresholds, weatherstripping and sliding door hardware — all in one place. Every Hager product features solid construction for longer wear and lasting dependability.

For over 150 years, Hager has been dedicated to creating reliable door hardware. And now we've made it easier for you to specify hardware according to your project plan. To learn more about My Hager, log on our Web site or call us at 1-800-255-3590.

CIRCLE 37 ON READER SERVICE CARD OR GO TO WWW.LEADNET.COM/PUBS/MHAR.HTML



www.hagerco.com

















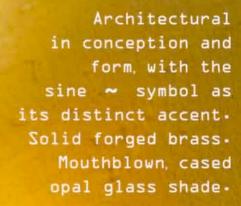
Attractive Formability.

Just one of the many strengths of Alcoa Architectural Products' Reynobond®.

Interested in a cladding material that's as flexible as your imagination? Then look to Alcoa's Reynobond® family of composite materials. Reynobond Aluminum and Natural Metal composite materials are remarkably strong, exceptionally flat—and surprisingly light. Making them so formable, that even the most difficult architectural concepts are easy to accomplish. Like dramatic curves. Daring angles. And innovative trapezoidal shapes. No matter how dramatic the design concept, Reynobond gives you the strength and flexibility to achieve it.

Alcoa Architectural Products | Strength You Can Build On.

formerly Alcoa Cladding Systems



sine

FINISHES AVAILABLE: Polished Chrome Satin Nickel

Designed by Victor Hoernig, Masco Product Design.



well considered, well engineered. lighting. accessories. mirrors.



T 888 469 6511

www.motiv.us

F. 803.547.6356

 ${\sf Motiv}^{\sf B}$ is a registered trademark of GINGER $^{\sf B}$, a Masco Company. CIRCLE 39 ON READER SERVICE CARD OR GO TO WWW.LEADNET.COM/PUBS/MHAR.HTML

MAGES: COURTESY RICHARD MEIER & PARTNERS (TOP); LANDMARK DEVELOPMENT (BOTTOM)

When good architects design bad buildings: Beauty trumps ethics

Critique

By Michael Sorkin

The first architectural protest demonstration I remember joining was organized by a group called the Architects Resistance. It took place in front of the offices of a prominent architectural firm in New York and was aimed at the firm's work on a mixed-use office tower in Johannesburg. I don't remember much about the event itself, but the leaflet that was being handed out asserted (and I paraphrase) that somewhere in the drafting room above, there was an architect designing two sets of bathrooms. one for blacks and one for whites.

The ethical case seemed very clear: Here was a piece of architecture that—in the most nitty-gritty part of its program—was racist. But architects are rarely confronted with an ethical dilemma as sharp and functional as this. Our dilemmas tend to be either more ambiguous (ideas about appropriateness) or more general (supporting the machine that allows us to consume our disproportionate share of planetary resources). And, the whole thing is contaminated—as Robert Campbell pointed out on these pages [RECORD, May 2004, page 67]—by a habitual distinction between the ethical and the imaginative, posed as if they were in opposition, some sort of zero-sum proposition.

The core of the ethical performance of a building lies in its

Contributing editor Michael Sorkin practices architecture in New York City and is the director of the graduate urban design program at City College of New York.

program, and we must take responsibility for a building's behavior as well as its artistic presence. Indeed, "good design" is often a cover for the ethically questionable; witness the old saw, "If you want to build a bad building, hire a good architect. And if you want to build an outrageous building, hire a distinguished

architect." The most outstanding instance of this tactic is, of course, Ground Zero, where "distinguished" architecture has been used to con the public into supporting a massive office scheme. But there are other examples, as well. Suddenly, after

years of disheartening indifference, the city is awash with proposals by global star architects, and a clear majority seem to be involved in leveraging projects of dubious ethical provenance.

Sins against neighborliness

To be sure, none of these projects houses a program—like apartheid that rises to the level of the truly reprehensible. And it is also true that recent theorization of architecture tends to locate ethical content in places too small to support it, belaboring expression while taking too little interest in effects. Most of the infractions today are sins against neighborliness and comity, in which the presumed vision of the architect trumps (and often Trumps) any

sense of obligation to existing communities and compacts.

This is murky territory. We all agree that we shouldn't be designing concentration camps. And, we all agree that an architect is obligated to see to the safety of the occupants of his or her project, whether by assuring egress, avoidcollective values. Despite fatuous claims that the genius of the city lies simply in its wanton dynamism, historic cities like New York are the records of compact and consent. public agreements about values worth preserving, whether in individual buildings, neighborhoods, or in the security of individual members

A trio of apartment towers on the **Hudson River (left)** by Richard Meier are elegant but break the scale of the neighborhood, as does a proposed tower by Jean Nouvel in the Meatpacking District (below), which never got



ing toxic materials, or resisting seismic loads. We are also agreed, in more general terms, about our duties to the planet, however they may be fulfilled in the form of lip service and window dressing, like those windmills Kohn Pedersen Fox (KPF) has put on the hulking proposal for the Jets Stadium giveaway in Manhattan, or those that Skidmore, Owings & Merrill may or may not intend for the ridiculous Freedom Tower. Of course, no one discusses the energy savings that might be realized by not building these two white elephants.

Agreeing on values

Architecture does not create community, but it can provide a setting conducive to the playing out of



approval.

Critique

of the commune. In New York, as in many places, architecture acts within a dialectic between gentrification ("development") and our historic rent laws that seek to codify and defend a diversity in which the market takes no interest. In many communities, including my own in Manhattan, these laws are the only thing preserving a mix of people of varying incomes: without them. market forces would push out the less affluent in favor of an upperclass monochrome.

An implicit agreement

Where should we draw the line on the architect's complicity? The big planning argument in my neighborhood these days is over a dramatic upscaling of the Hudson River waterfront. The poster children for this are two (soon to be three) apartment buildings by Richard Meier, whom many activists identify as Public Enemy Number One. I am less disturbed than many of my neighbors by the sleek white towers, which—although focused on the river view—have fairly brutal concrete elevations to the neighborhood out back. I am less enthusiastic about their lack of sun control on their glassy western elevations (just add a few more tons of a/c) and don't quite see why there need to be three.

The point, though, is that these buildings embody a proposiferent reasons. Because of its size. the tower will cast shadows on these parks, some sports fields, and three schools—one side in the morning and the other in the after-

noon. Given the scarcity of public open space in the neighborhood, this is a very serious matter, one on which a conscientious architect should have an opinion. Of course, it may be that the big tower is a stalking horse, providing wiggle room for scaling back to something more "reasonable" when public protests arise. But should architects facilitate such gamesmanship? Should they ever produce projects that, if built, would have a clearly deleterious effect on a neighborhood?

Making exceptions

The same question arose a few years ago concerning a project by Jean Nouvel for a hotel in the Meatpacking District, not far from the Meier condos. Here the issue was the great height of the engagingly slim tower in a district whose relic texture—key to its character—is predominantly two stories. While the project was a prima facie viola-

tion of context, its proponents used the argument—a classic of the false opposition between the ethical and imaginative—that the tower was sufficiently exceptional as to excuse trodding on the existing convention of scale. Fortunately, public opposition shot down the too-big project, much as it did a particularly awful one by Philip Johnson/Alan Ritchie Architects 15 blocks south of there.

Johnson project tried to sell it by papering the community with posters describing it as a "vertical work of art," the mantle of artistry again conferring the right to its narcissism of scale.

Over in Queens, design is well advanced on New York's first project by Richard Rogers, a building for



The developer argued that this tower by Philip Johnson was "art," but the public didn't approve.

Silvercup Studios, a motion-pictureproduction facility. Located on the East River, directly south of the beautiful Queensborough Bridge, this building—a Beaubourg-like podium housing the film studios and three very tall towers on topwill irrevocably destroy the bridge's breathing space. A handsome span now visible in its all-at-once-ness will forever be placed in ensemble with this big new structure, whichhowever elegant it might be on some other site—will eternally alter (ruin is perhaps a better word) a view that has been part of our civic imagination for a century.

The same effect is produced by two mindless buildings—one by KPF, the other by Kevin Roche—recently

completed by New York University just south of Washington Square. The KPF item, an addition to the law school, sits directly behind McKim, Mead and White's fabulous Judson Church. The giant, new, redbrick lump—for which a house once occupied by Edgar Allen Poe was torn down (and whose facade has been

> saved as merely a decorative relic)—has now also destroyed the beautiful profile of the church spire against the sky.

The horrible Roche building contributes to the dramatic upscaling of its street (a process begun years ago by Philip Johnson's mammoth university library) and has the same effect on the Washington Square Arch as the KPF building does on Judson Church, From far up Fifth Avenue, the beloved arch (just restored) is overwhelmed by the lumpy limestone mass of the Roche building, which arrogantly insinuates itself into a stirring and measured public space.

A texture of forgetting

Jane Jacobs's new book, Dark Age Ahead, describes the way cultures forget their own values and offers

a cautionary tale of how quickly this can happen. The projects I've mentioned all contribute to this texture of forgetting. Cities are civilization's mnemonic, a contract in stone between past and future. The preeminent value of the good city lies in its neighborliness, its respect for the other, for existing and historic patterns of life. In my last piece [RECORD, June 2004, page 117], I wrote of the difficulty of imposing collective symbols on communities in fundamental disagreement. The ethics of architecture requires loving your neighbor, not dictating to her. This means some circumspection about designing mausoleums of good intentions and casting shadows in other people's gardens. ■

THE PREEMINENT VALUE OF THE GOOD CITY LIES IN ITS NEIGHBORLINESS. ITS RESPECT FOR THE OTHER.

tion about the scale and character of place, on which the architect has implicitly signed off. I believe that this entails, at the very least, a burden of explanation, an argument why this transformation is a good thing.

About 20 blocks south of the Meier towers, Norman Foster has proposed an apartment building that sits between two much-used neighborhood parks. Here, scale is also an issue, although for very difThe developer of the overbearing



Is your company expected to perform under these conditions?

Then it's time for integrated building technology that improves the climate of your entire business. At Johnson Controls, our solutions manage everything from HVAC and security to energy and critical facility operations. Giving you more control over risk, changing business conditions and lifecycle costs. And the link between building performance and business performance that'll make everyone more comfortable.

TECHNOLOGY CONSTRUCTION SYSTEMS INTEGRATION SERVICE SECURITY FACILITY MANAGEMENT ENERGY CIRCLE 40 ON READER SERVICE CARD OR GO TO WWW.LEADNET.COM/PUBS/MHAR.HTML

JOHNSON CONTROLS.COM



It's Comforting to Know We're There.

CIRCLE 41 ON READER SERVICE CARD OR GO TO WWW.LEADNET.COM/PUBS/MHAR.HTML

Jerusalem needs a Museum of Tolerance right now

Commentary

By Rabbi Marvin Hier

In his June 2004 Critique column, Michael Sorkin examined plans for a Museum of Tolerance in Jerusalem, designed by Frank Gehry. Sorkin criticized the politics and symbolism of the project at a time when Israel is building a controversial "security fence," and questioned Gehry's involvement. Rabbi Marvin Hier, the client for the museum, responds below.

Rather than an architect's critique of Frank Gehry's brilliant design of our Museum of Tolerance Jerusalem, Sorkin offers a political attack on Gehry's right to participate in the project in the first place. He writes, "It is not possible to build this project without an opinion on larger issues—real issues of tolerance—in the region. What is Gehry's? This is not a question of the use of titanium versus Jerusalem stone, it is one of justice."

Rabbi Marvin Hier is the founder and dean of the Simon Wiesenthal Center and the Museum of Tolerance.

Why do I shudder when I hear such words, especially from people eager to be viewed as benevolent, peaceful, and honest? Because it reeks of McCarthyism, demanding that artists declare themselves publicly by saying, "It's okay to let me in, I am one of you, I am not the enemy." Perhaps actors should be given scripts only if they first declare themselves as Democrats, and people who work for banks or oil companies, only if they can prove their credentials as Republicans.

To grant permits on the basis of how one votes or feels on issues, or the way a particular group interprets justice, is a sure recipe for anarchy. Today, Sorkin's argument against Gehry's participation is that you cannot separate the security fence Israel is building from the Museum of Tolerance Jerusalem. Perhaps tomorrow, others will deny architects or teachers commissions because they were either for or against the death penalty, or

because they accept or don't accept same-sex marriages. To me, such pre-positioning brings back the worst of our past, sowing distrust, hatred, and division, while the selfrighteous search everywhere for the enemy amongst us, under the guise of human rights. It is a cynical and slippery slope to insert politics and polemics into a project whose sole purpose is to raise the threshold of decency and dignity among the people of Israel.

We should not have to pay the price of solving the Arab-Israeli conflict as a prerequisite before some self-appointed high priests grant us the right to build the Museum of Tolerance in Jerusalem. The lessons of tolerance and respect for others were needed before the intifada began and will surely be needed when it ends.

Which brings me to my second point. To Michael Sorkin, everyone connected with the Museum of Tolerance Jerusalem has an agenda: the Simon Wiesenthal Center, Frank Gehry, and Ehud Olmert, the former mayor of Jerusalem, now vice prime minister of Israel. But isn't it fair to ask, what about Sorkin himself? Could he have an agenda? And the critics he cites, like Meron Benvenisti and Esther Zandberg, do they have agendas, as well?

For example, Sorkin failed to mention that he organized a design conference on Jerusalem and the West Bank and edited a book called The Next Jerusalem: Sharing the Divided City (2002). What if we judge Sorkin in the same manner that he judged Gehry, and charge him with propping up and legitimizing Arafat and the Palestinian suicide bombers? Would that be fair?

Then there is Esther Zandberg, the Tel Aviv-based architecture critic of Haaretz, who I suspect really prefers being a political commentator, because the first time I met her after a press conference in Jerusalem, she insisted, "We don't



The Museum of Tolerance Jerusalem, designed by Frank Gehry, has become the focus of a charged debate on design and politics. Construction began in May.

Commentary

need a Museum of Tolerance here. Israel knows what it has to do to achieve tolerance. It should withdraw to the June '67 borders." I asked her, "What does that have to do with our project or with architecture?" There you have it again—Sorkin's "without an opinion on larger issues."

Now for some factual errors. 1. Sorkin writes that originally the Museum of Tolerance Jerusalem planned Holocaust exhibits. Not true! Out of respect to Yad Vashem, no exhibits on the Holocaust were ever planned or even discussed. 2. He quotes Zandberg as being miffed because we "refused to make plans and images of the project public despite their having been published in 2002 in the Japanese magazine GA." Again, not true! The Museum of Tolerance Jerusalem had no idea that any photos were provided to a Japanese magazine they never came from the Simon

Wiesenthal Center. The center did release all the photos in Israel, and the model of the Gehry project remained in Israel at Jerusalem City Hall, where residents of the city could see it for themselves. It's revealing that neither Sorkin nor Benvenisti or Zandberg ever make mention of the 300 Israeli architects who attended Gehry's lecture

Finally, as Israel confronts the 21st century, what greater need is there than to address the great internal divide that separates Jews from Jews and that has the potential to implode the country from within? The Museum of Tolerance Jerusalem does not have the luxury to wait until all the great issues are resolved. We are not the government of Israel, and only a government has the wherewithal and responsibility to make peace.

The museum's role is to reach

museum. Its acclaimed Tools for Tolerance for Professionals programs have trained 60,000 police and 30,000 educators on issues of tolerance and diversity. More than 110,000 high school students come to the museum every year.

Can you imagine the potential of a complex that will house two Museums of Tolerance, one for adults and one specifically for children; an international conference center that will host scholars and delegates from around the world; an education center where outstanding teachers will conduct daily classes and seminars; a theater for the performing arts that will screen important films and host lectures; and a grand hall that will become the "living room" of Jerusalem? This project is far too important and vital to Israel's future to be sidetracked by internal bickering, professional envy, or philosophical posturing that can't hold a candle to the need to have such a museum built as soon as possible. ■


THE MUSEUM OF TOLERANCE DOES NOT HAVE THE LUXURY TO WAIT UNTIL ALL THE GREAT ISSUES ARE RESOLVED.

on the project in Jerusalem, where both he and the project were very well received.

3. Benvenisti asserts that the museum is "planted on part of an ancient Muslim cemetery." This is absolutely not true! No portion of the Museum of Tolerance Jerusalem complex is being built on a Muslim cemetery.

out and teach tolerance one step at a time—between the religious and the secular, between Sephardim and Ashkenazim, between the haves and the have nots, between Jews and their Christian and Muslim neighbors. For 11 years, that is what the Museum of Tolerance in Los Angeles has been doing. More than four million visitors have experienced the

TIRADVATION



You can still find original concepts in contemporary

bike lockers,

site and mall furnishings.

www.huntco.com

1.800.547.5909





WITH GREENGUARD™ CERTIFICATION, KNAUF WAS THE FIRST TO MEET THE TOUGHEST INDOOR AIR STANDARDS IN THE INDUSTRY.

Relax and take a deep breath. Knauf's full line of building insulation was the first to earn the GREENGUARD Environmental Institute's (GEI) Certification. This third-party certification and monitoring of Knauf's batt, blanket and blowing insulation products gives you the assurance that Knauf meets the most stringent appropriate indoor air quality standards for volatile organic compounds (VOCs), including formaldehyde.

GREENGUARD's Certification standards are the most comprehensive in the industry. They are based on criteria used by the U.S. EPA, OSHA, the State of Washington, the World Health Organization and the U.S. Green Buildings Council's LEED-CI program. So you can breathe easy knowing that all of Knauf's building insulation ensures high quality indoor environments for you and your customers. For more information contact Knauf Insulation at (800) 825-4434 ext. 8212 or visit our Web site at www.KnaufUSA.com.









Glass That Provides the Highest Level of Protection

SuperLite II-XL™, rated 45/60/90/120-minutes, incorporates a leading edge fire-glass technology developed by SAFTI. This technology provides superior life and property protection by meeting the radiant heat and hose stream requirements of ASTM E119 and the safety standards of CPSC Cat. II 400 ft. lbs. Listed as a transparent wall, SuperLite II-XL provides unlimited areas of "see-through" design while meeting strict building code temperature rise requirements for all wall construction over 45-minutes and can satisfy virtually any aesthetic or safety requirement you may have: decorative, solar, acoustic, blast, bullet, attack, hurricane. SuperLite II-XL can also be used in all rated framing systems. For more information visit www.safti.com.

SAFTI FIRE RATED GLASS AND FRAMING

SĀFTI First Since 1982

- First with fully approved fire-rated, hose stream tested products from 20 minutes to 2 hours.
- First with fire-rated wood frames.
- ◆ First with a fire-rated aluminum door assembly.
- First with an exterior fire-rated curtainwall.
- ◆ First with an engineered aluminum snap-together curtainwall.
- ◆ First to manufacture fire resistive glazing in the USA.
- ◆ First to offer monolithic glazing that substantially reduces radiant heat.
- ◆ First to provide safe wired glass for schools and athletic facilities.

Your complete line of fire-rated glass and framing at www.safti.com and www.gpxframing.com

SĀFTIFIRST - Making safety our first priority







Fire Rated Frames That Resist the Bullet and Hammer

SAFTI, manufacturer of fire-rated glass and framing, announces two new protective features of its fire-resistant GPX™ frames: bullet resistance and attack resistance. GPX aluminum fire-rated security frames meet all the temperature rise requirements of national building codes and are available in virtually any custom architectural make-up. By incorporating fire and security rated glazing in a GPX security framing system, architects and builders can create an aesthetically pleasing barrier against fire, ballistic and impact forces. For more information visit www.gpxframing.com.

A Safe Wired Glass for Schools

SuperLite I-W™ is the first wired glass product to meet the highest impact safety standard, CPSC Cat. II 400 ft. lbs. Developed first by SAFTI in response to school facility managers' need for an inexpensive, safe replacement for non-safety wired glass. SuperLite I-W is ideal for use in fire door and sidelite applications where accidental impact and fire safety are primary concerns. SuperLite I-W provides the protection now mandated by all building codes to safeguard students from accidental injury. For more information visit www.safti.com.



CIRCLE 44 ON READER SERVICE CARD OR GO TO WWW.LEADNET.COM/PUBS/MHAR.HTML

A new memorial squanders a sparkling opportunity

Commentary

On Memorial Day weekend this year, I attended a family burial in a small New England cemetery on the coast of Maine. As we arrived, several young men from the town jumped out of pickup trucks with stacks of American flags and proceeded to place them in metal holders by designated graves—an annual ritual to honor those who served their country. We requested one for the fresh grave of our relative, a veteran of World War II, thus entering him on the list of those to be remembered or memorialized in perpetuity by the community.

The next day, driving back through the countryside, we observed these flag-dotted cemeteries repeated in every town and village. As we passed by these tranquil local scenes of remembrance that stretch across America, the world was given its first views of the more grandiose national World War Il Memorial at its dedication on the Mall in Washington, D.C. Although this project, controversial in the design stage, had been in the works since 1993, when Congress authorized the creation of the memorial, the stark reality of its presence raises serious questions about both its design and appropriateness.

A few words first about the site. With the exception of the Washington Monument, completed in 1885, the creation of the Mall on former marshland was a 20thcentury concept (though originally envisioned in Pierre Charles

Paula Deitz is editor of The Hudson Review.

L'Enfant's 1792 plan). In 1901, the Senate Park Commission located Henry Bacon's Lincoln Memorial at the west end and called for a long Versailles-like canal with a cross arm and a terminal pool. By the time the tree-lined Reflecting Pool was constructed in 1923, temporary War and Navy buildings installed along the Mall eliminated the possibility of a cross canal. However, the final ellipse was built, and called the Rainbow Pool for the showy effects of sunlight on its tall jets of water. In 1995, the Commission on Fine Arts selected it as the location for the World War II Memorial. First designated for presidential memorials, the Mall was subverted into war memorials with the completion in 1982 of Maya Lin's understated, contemplative Vietnam Veterans Memorial. When another memorial was built for Korean War Veterans, the pressure to seek national recognition for World War II was inevitable.

Before arriving at the World War II Memorial, it is instructive for the visitor to begin at the Jefferson Memorial, itself only completed in 1943 in John Russell Pope's Roman style. From there, following the cherry tree promenade around the Tidal Basin, one approaches a path that flows through the Franklin Delano Roosevelt Memorial integrated into the parkland. Before it opened in 1997, its designer, the landscape architect Lawrence Halprin, had worked for 20 years sketching the rough pink granite walls of open rooms representing Roosevelt's four terms. A series of waterfalls increase in chaotic

By Paula Deitz

ruggedness and torrential foam to form a crescendo in the "War Room Fountain." Inscribed in stone is Roosevelt's "I have seen war. I have seen blood running from the wounded ... I have seen cities destroyed ... I hate war." The last phrase is repeated on broken stones piled on the ground.

the quasi-Classical style he chose to employ celebrates victory more than it commemorates individual sacrifice—a morale booster for a country that was never to know that kind of clear-cut victory again.

One need only recall the dignity of the Tomb of the Unknown Soldier in Arlington Cemetery or the subtle



At dusk the World War II Memorial's surfaces do not reflect the same "blinding whiteness" as they do during the day.

With this grim reality of war in mind, it comes as a shock a short walk beyond to encounter the pristine blandness of the facing pylons that form the main structures of the World War II Memorial: two semicircles of slotted pillars, representing states and territories, with central triumphal arches symbolic of the European and Pacific-Asiatica theaters of war. These are set around an immense elliptical, twotoned granite plaza with, at its center, a sunken reincarnation of the Rainbow Pool and its waterworks. Designed by Providence, Rhode Island, architect Friedrich St. Florian,

architectural expression of Sir Edwin Lutyens's Cenotaph in London, both drawn from the Classical tradition, to know everything that the World War II Memorial is not. Though some have likened its scale and form to the overbearing public architecture of Germany and Italy between the wars, in truth, St. Florian's design lacks any sense of style or imagination. For example, whether Classical or Modern, architecture should articulate or modulate through contour a sense of light and shadow to achieve a modicum of elegance. The characterless, blocky surfaces of the memorial's structures and the over-

Commentary

size open plaza radiate a blinding whiteness, particularly notable in Washington's humid summer heat. Whereas the Roosevelt Memorial allows the visitor to think between inscriptions and episodes and the Lincoln Memorial offers the cool majesty of a Greek temple interior, here there is no relief from the onslaught of words and symbols.

An architecture professor at the Rhode Island School of Design, St. Florian tends to exaggerated, overscaled designs that may succeed in locations like Waterplace Park in Providence, where he joined three department stores under one roof in his Providence Place Mall, with its three-story-high Winter Garden. But despite the efforts of the Commission on Fine Arts to scale down the war memorial to something less monumental, the effect is still overly heavy. It might have been better to leave the origi-

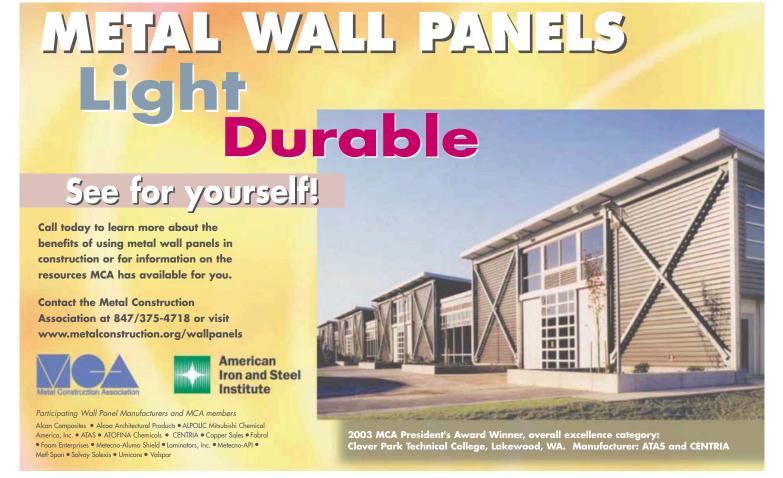
nal arcade that was transposed into meaningless, elevated pillars tied together by a bronze rope and ornamented with heavy, door-knockerlike bronze victory wreaths of wheat or oak leaves. An even larger wreath of laurel appears under the arches suspended horizontally by the beaks of four bronze American eagles, forming a kind of canopy or baldacchino.

For all St. Florian's stated objective to respect the "utopian spirit" of Washington's "preeminence of Classical architecture," the design misses by a wide mark that breathtaking creative artistry and spirituality required for so important an occasion. Also, he chose to open the elliptical formation of pillars onto a slanted esplanade to 17th Street, thus turning the memorial's back on the Reflecting Pool, entry from which would have been the more poetic solution. Where hushed reverence is called for, there is instead a vast playground of a

plaza with children wading in the pool between jets of water. And tour bus groups line up to be photographed beside their state pillars.

With regard to the Freedom Wall that encloses the memorial on the west side, it features a panorama of 4,000 gold stars on a dark blue ground representing the 400,000 service people who lost their lives. During World War II, every family that lost a father, husband, or son was given a square navy blue banner with a single gold star to hang in the front window. That star became an expression of grief for an entire neighborhood and made everyone, including school children passing by each day, sad witnesses to the sacrifice of war. Multiplying it into a field of stars is an effrontery that dilutes the power of that remembered symbol.

Is there anything good about the World War II Memorial? Yes, some of the surrounding landscaping by James A. van Sweden, with greenswards at the sloping entrance as an attempt to marry the architecture to the Mall, and including the restoration of the double allées of elms along the Reflecting Pool that make it as grand as the tree-lined canal at Courances in France. But also the double flag poles at the entrance that would have been sufficient unto themselves with nothing more than a dramatic water feature tumbling into the Reflecting Pool. Like twin masts, they are set into circular granite bases with the seals of the branches of the armed services in bronze and a simple inscribed message: "Americans came to liberate, not to conquer, to restore freedom and to end tyranny." That says it all. Perhaps a dark blue flag with one gold star could have been flown beneath the stars and stripes. Given such a lone inspirational image, one would almost hear the bugler sounding taps. But for now, the Roosevelt Memorial, with its contemplative atmosphere and symbolic representation of war and sacrifice, would appear to be the true World War II Memorial, as is that rural seaside cemetery in Maine and its like across America. ■





HARMONY. THE PERFECT BLEND OF PERFORMANCE AND ECOLOGY.




Now there's a coating that meets your quality expectations without compromising environmental concerns. We call it Harmony. This high-hiding, low-odor, zero VOC, silica-free paint has anti-microbial properties that protect the paint film, and is available in hundreds of colors. Plus it is washable and durable, so you know your look will last. Keep performance and aesthetic requirements covered in perfect Harmony. To learn more, see your Sherwin-Williams Architectural Account Executive or call our Architect and Designer Answerline at 1-800-552-7579 for color and product information.



The Colors. The Paint. The Possibilities.

Our motive for creating the ultimate fire barrier is completely transparent, saving lives



Pilkington **Pyrostop**™

The motive behind Pilkington **Pyrostop**™ Fire-Resistant Glass? To provide critical time for the safe escape of the building occupants and protected access for fire fighters. The Pilkington **Pyrostop**™ products are made from special laminates of glass and transparent intumescent interlayers that creates an opaque barrier against heat, flames and hot gases. Blocking the radiant heat during a fire is the key to protecting the occupants as well as the rescue teams.

Product Features:

- Perfect product for high activity environments such as schools and gymnasiums
- Optical clarity and quality of clear glass, with high light transmission.
- Building codes permit to be used as a glass wall.
- Passes hose stream tests required in the USA.
- Various security options available.
- Impact resistant up to Cat II.
- · Cut to your dimensions in Ohio, allowing for short lead times.
- Interior and exterior products available in 45, 60, 90, and 120 minute configurations.
- Can be combined with other Pilkington products to meet your needs.
- Underwriters Laboratory Inc (UL) approved and listed.

Find out more. Call Technical Glass Products (TGP) at 800-426-0279, fax 800-251-9857 or visit www.fireglass.com today.



Snapshots of a profession: Looking around the world at the big picture of architecture

Books

The Phaidon Atlas of **Contemporary World**

Architecture, edited by Phaidon Press. New York, London: Phaidon, 2004, 824 pages, \$160.


At nearly 18-by-12 inches and weighing 15.5 pounds, The Phaidon Atlas of Contemporary Architecture makes S, M, L, XL look like a pocket guide. (In case you're wondering, Rem's fat opus tips the scales at a mere 6 pounds, though it does have more pages—1,344.)

Luckily, the Atlas has more than just heft working for it. Organized into six geographic regions (Oceania, Asia, Europe, Africa, North America, and South America), the book takes readers on a tour of some 1.100 buildings in 75 countries—all completed since January 1998. So it presents a snapshot of the past five years of architecture from around the globe. A panel of 150 international jurors-including critics, curators, journalists, academics, and practicing architects—selected the buildings, says the publisher.

Most buildings get a full or half page to show off in color photographs, drawings, and a short text. (A few projects, such as Renzo Piano's Jean-Marie Tjibaou Cultural Center in New Caledonia and Foreign Office Architects' Yokohama International Port Terminal get twopage spreads.) Although half a page might not sound like much space in which to present an entire building, these are big pages and their disciplined layouts do a good job of giving the reader a strong sense of what the architecture is all about. If

you want an in-depth understanding of a particular building, you'll have to go elsewhere. But for an overview of the current state of architecture around the world, you won't find anything better than this tome.

Comprehensive in its coverage, the Atlas includes buildings in



places like Urubo, Bolivia; Adis Abeba, Ethiopia; and Butwal, Nepal, as well as all of the usual locales. It finds space for talented young architects such as Qingyun Ma and Yung Ho Chang in China and Shuhei Endo of Japan, but misses a few others, such as Hitoshi Abe and Taka and Yui Tezuka in Japan. It also manages to be more timely than one would expect for such a grand effort, getting very recent projects, such as Frank Gehry's Walt Disney Concert Hall (which opened at the end of October 2003), into the mix.

Maps and charts with neat data on such things as population and urbanization by country give perspective to what is essentially a collection of individual pieces of architecture. And indexes of architects and buildings help the reader navigate an ocean of pages.

Because the Atlas presents a panoramic look at the architecture of a particular moment (1998-2003), it will actually become more valuable if accompanied by successive volumes. So I hope its editors aren't planning to catch their breath too long; it's already time to start working on the next installment. Clifford A. Pearson

The State of Architecture at the Beginning of the 21st Century. edited by Bernard Tschumi and Irene Cheng. New York: Monacelli Press, 2003, 136 pages, \$30.

With architects being celebrated by the media as master builders renewing cities worldwide, this would seem to be a golden age for architects. Or is it? That's one question Bernard Tschumi posed at a conference at Columbia University in March 2003. Sixty renowned designers and theorists participated in the event and contributed two-page illustrated essays for this book. Some take stock of the present, others lay out strategies for the future.

By organizing the book into themes that juxtapose concepts usually not thought of togetherpolitics and material, detail and identity, envelope and public/private, electronics and perception-Tschumi encouraged contributors to think creatively rather than regurgitate prepackaged lectures. So Robert A.M. Stern, ever the pragmatist, writes in the chapter "Esthetics & Urbanism" that because urbanism is about human life, "it is not about human form. It is not about art movements ... What is a good city? What is the good life that we as architects should advocate? We should answer these questions rather than compete to leave our mark on the city through form." Frank Gehry, on the other hand, writes in the chapter "Form & Influence" that architects should stop worrying about the consequences of their actions and allow themselves the freedom to invent. Winy Maas contends that "few architects want to speak of cities anymore. In a time when the culture of objects is transcendent, what architect wants to be an urbanist?"

A few other high points: Andrew Benjamin traces the way style has become associated with national identity, and asks what a cosmopolitan architecture might look like today. Toshiko Mori documents how an ancient technology-weaving-is being put to radical new uses, while



Books

Steven Holl suggests that the potential of materials lies in their power to evoke rather than to dictate meaning. Terence Riley challenges the idea that an architect can practice globally, asking, "despite all the rhetoric, aren't such global figures as Rem Koolhaas, Norman Foster, and Frank Gehry defined in terms of nationality?" And then there's Mark Wigley, who suggests that in a world predicated on movement and flows, the power of architecture may be its ability to give pause.

In a mere 136 pages, Tschumi and his coeditor Irene Cheng have put together a provocative, broadly ranging brew of ideas by some of the most prominent designers and architectural theorists of our day. Andrea Oppenheimer Dean

Refabricating Architecture: How Manufacturing Methodologies

are Poised to Transform Building Construction, by Stephen Kieran and James Timberlake. New York: McGraw-Hill, 2003, 180 pages, \$20 (paper).

etabricating

Few architects have considered building construction—and the culture of how buildings are constructed—as carefully and insightfully as Stephen Kieran and James Timberlake do in this book. The authors have a successful architectural practice in

Philadelphia, where they also teach at the University of Pennsylvania.

Kieran and Timberlake look at how we produce things (mainly cars, airplanes, and consumer products) in our postindustrial society, and see in such production an opportunity to improve the quality and speed of construction and design. Automobile manufacture captivates Kieran and Timberlake because it is one of the best examples of a large industry that has moved to "mass customization," delivering cars to customers who can pick and choose features, ver-

sus the "you can have any color, as long as it's black" mass-production approach of Henry Ford. Mass customization seems the perfect fit for architecture and building. In reviewing the auto industry's history, the authors offer reasons why architecture and building have

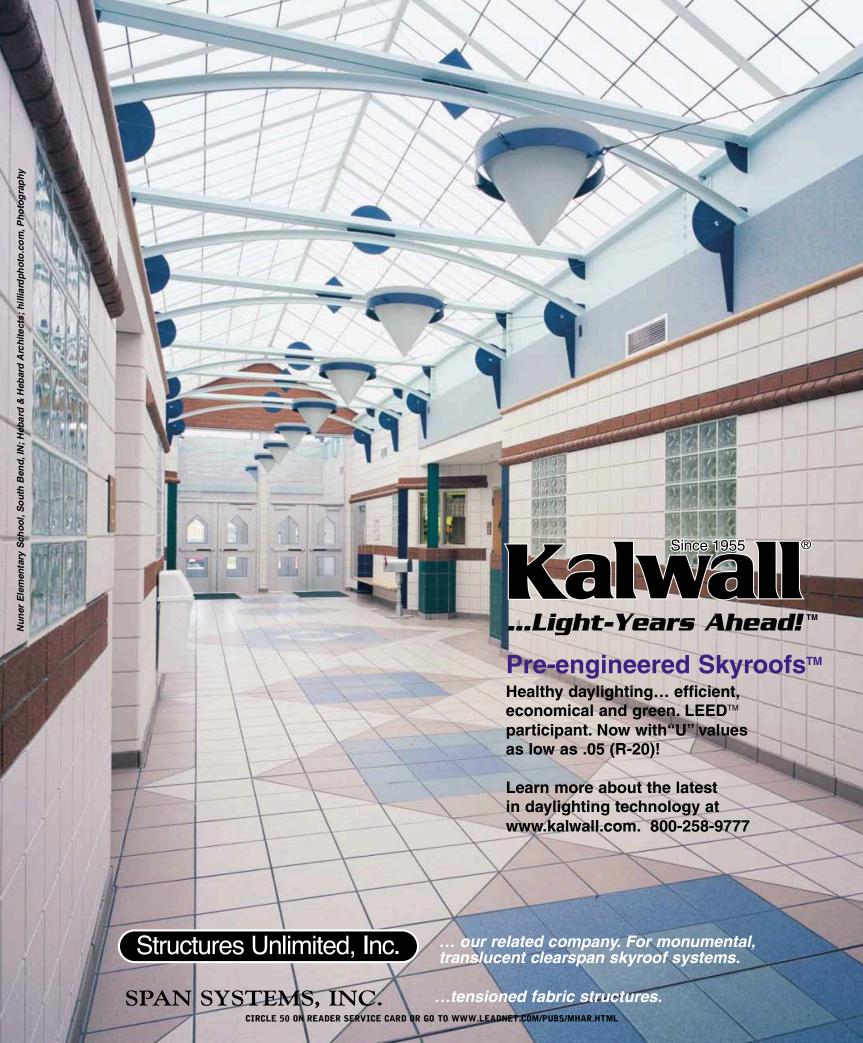
never made the transformation: market fragmentation, conflicting social agendas, monotonous designs, and failures in marketing and delivery.

But, as they explain, large segments of the construction industry—more of them abroad than in the U.S—have adopted some of the qualities of mass customization. Increasingly, material and product manufacturers are packaging their wares as "chunks" (the authors' term for integrated units of construction, made up of smaller pieces, that make fit, finish, and installation easier). Zero-clearance fireplaces, which come pretty much preassembled, would be an example. The housing industry has been moving in this direction. During the past few years. manufactured homes-known lessflatteringly as trailers—and modular homes have improved construction quality and lowered costs to become better products than run-of-the-mill, site-built tract houses.

The authors are impatient with these breakthroughs, because the bulk of factory-produced homes, they believe, are aesthetic disasters. But these houses are products of sophisticated market research and product design. Maybe the problem is that people who buy these homes have bad taste. Dealing with that problem will require another book. *Michael J. Crosbie*









CONSTRUCTION Architectural Record

■ U.S. 12 issues at \$117.	.00 NOW \$64	CAR38DBL
----------------------------	---------------------	----------

□ Canada/Mexico 12 issues at \$132.00 NOW \$79

CAR38MBL

□ Outside North America 12 issues at \$199.00 NOW \$149

☐ Payment enclosed

Charge my: ☐ AmEx ☐ Mastercard ☐ Visa ☐ Discover

☐ Bill me

Card No. Exp. Date

Signature

ı yes □ No

Name Ti

Firm Name

Mailing Address

City/State/Zip Code

E-mail

For faster service, call: **1-877-876-8093** (outside the U.S., 609-426-7046), fax your order to 212-904-3150 or visit **www.architecturalrecord.com**



Country





BUSINESS REPLY MAIL

FIRST-CLASS MAIL PERMIT NO. 42 HIGHTSTOWN NJ

POSTAGE WILL BE PAID BY ADDRESSEE

construction Architectural Record

P.O. BOX 564 HIGHTSTOWN NJ 08520-9890 NO POSTAGE NECESSARY IF MAILED IN THE UNITED STATES



Snapshot



By Robert Such

Despite its name, Son-O-House is not a house but a permanent public artwork that is both a pavilion and sound installation. Located on the outskirts of Son en Breugel in the Netherlands, it represents the second joint venture by NOX Architects and Dutch composer and media artist Edwin van der Heide. NOX, headed by Lars Spuybroek, first collaborated

with Van der Heide on the FreshH2O eXPO pavilion on the island of Neeltje Jans, the Netherlands, in 1996–97 [RECORD, May 1999, page 204].

"I wanted sound that make Heide, who also wanted to mov building to another, and then re of people. Physical human mov for the pavilion's architecture, w

"I wanted sound that makes people move," says Van der Heide, who also wanted to move sounds from one part of the building to another, and then record the subsequent movement of people. Physical human movement was also the starting point for the pavilion's architecture, whose curves are derived from the

Altering form and sound

with movement

Snapshot

An organic-looking creature made of stainless-steel ribs and expanded steel mesh (right) also emits sounds relating to people's movements within it (below).

human body in motion. Spuybroek and his office analyzed the movements of the limbs, joints, and extremities of people as they walked around a house, and formed a conceptual model, where paper strips codified the complex array of bodily movements. Three types of cuts were developed.


As Spuybroek explains, "When a hip movement," for example, "was accompanied by a joint movement, like the flexing of an elbow or knee, the strip of paper was cut down the middle. We then mapped additional foot or hand movements by another cut." When connected, the flimsy paper strips could support each other. The paper model was digitized and the final arabesque structure made from plasma-cut stainless-steel ribs and expanded steel mesh. The various orientations and the mosaic of stainless-steel panels result in a camouflaged appearance and produce a visual experience that changes with lighting conditions and the visitor's viewpoint.

Visitors to the 3,229-square-foot, interactive Son-O-House must not only stoop to enter some areas of the building, they must also watch out for the uneven concrete floor. As they walk through the space, 24 infrared sensors pick up and record their movements; this statistical information is stored in a database. In the process, 20 speakers distribute shifting acoustic frequencies to create a slowly evolving soundscape.

People in turn respond to these sounds, some of which are dissonant and repellent, by either moving away from or advancing toward them.

Slight phase differences between sound waves from nearby speakers can produce quieter and louder spots again, in response to the visitors' movements. Because of the system that Van der Heide has developed, over time effective sounds are retained and sounds that don't cause movement are eliminated. As a result, people leave behind an acoustic trace of their presence in the building, and returning visitors will share a different acoustic environment.

With this unusual structure, architecture and sound join together to offer visitors different aural and kinesthetic experiences. In their second collaboration, Spuybroek and Van der Heide have dramatically explored the relationship between time, place, and the perception of sound and architecture.









PUSHING THE BUILDING ENVELOPE

THERMO 3 SERIES HIGH PERFORMANCE UNITIZED CURTAIN WALL SYSTEMS

Sota Glazing Inc. has developed the new THERMO 3 SERIES SYSTEM to satisfy the performance requirements of today and the future. The use of Polyamide Structural Thermal Breaks have allowed Sota to improve the thermal performance of the framing system by 100% over conventional thermally broken type curtain wall systems. The unique design of the THERMO 3 SERIES SYSTEM allows for an array of options like, Fully Captured, Vertical Butt Joints, 4-sided Structural Silicone, Metal Panels, Granite Infills, Sunshades and much more.

Frame 'U' Values	Approx. Weighted Wall 'U' Values	Condensation Resistance Factor
0.75 btu/h-ft²-F° *	0.25 btu/h-ft²-F° **	No Condensation *** -10°F Exterior / +72°F Interior Relative Humidity of 50%
* Approximate Value for Fully Captured Mullion	** Based on 40% Spandrel & 60% Vision	*** May vary according to frame & glass configuration



1 866 846 SOTA www.sotawall.com

It's not easy to improve the world. These are some of the best at it.



Moscow Medical Center

Best BIM in Architecture

Arup

Best BIM in Architecture and Engineering

M.C. Dean

Best Building New Technology Adoption

Burt Hill Kosar Rittelmann Associates, Inc.

Best Building Visualization

Capitol Development Project

Best Building Managed Environment



CIRCLE 54 ON READER SERVICE CARD OR GO TO WWW.LEADNET.COM/PUBS/MHAR.HTML



WAUSAU WINDOW AND WALL SYSTEMS

1 877 678 2983 WAUSAUWINDOW.COM

DEADLINES BUDGETS SPECIFICATIONS

SEE THROUGH IT ALL



WAUSAU WINDOW AND WALL SYSTEMS

ADVANTAGE BY WAUSAU PRE-ENGINEERED WINDOWS



BELDEN

THE BELDEN BRICK COMPANY

Canton, Ohio / (330) 456-0031

www.beidenbrick.com

An ISO 9001:2000 Registered Quality Management System





Colors

Belden Brick is available in a world of colors including soft whites and creams, golden buffs and dusty tans, delicate pinks and cinnamon reds, chocolate browns, pewier grays and coal blacks. With so many colors to choose from your options are truly endless. Here is a small sample of over 200 color ranges, 13 textures and 16 different sizes.



Sizes & Shapes

More sizes mean lower wall costs. With as many as sixteen different sizes to choose from Belden has the size you need. Plus, Belden has made thousands of special shapes to provide special details for individual projects. Need an "impossible" shape for your project? Then call Belden Brick and learn how the impossible can become reality.




Textures

Belden Brick offers thirteen different textures that range from silky smooth finishes to rugged randomly textured styles. Each texture can make its own distinctive contribution to the visual impact you seek.













Columbia launches expansion

Columbia University has unveiled a 30-year master plan to dramatically expand its campus far north of its current borders. The build out, which would be the most expansive in the school's history, covers 20 acres in Manhattan between 125th street and 133rd street on the north and Broadway to 12th Avenue east to west. The design, overseen by Renzo Piano Building Workshop and Skidmore, Owings & Merrill (renderings, this spread), focuses on openness and community interaction, and is filled with glass structures and ground floors programmed with community-related venues such as stores, banks, and performance and meeting spaces. School facilities on upper floors will include laboratories, classrooms, and performance spaces.

The project will provide the university, whose space per student (326 square feet) is far below most comparable schools, with much-needed facilities, and is expected to generate about 9,000 new jobs and \$4 billion in economic stimulus to the city, the university claims. School officials have been meeting with neighborhood residents since 1998, but some neighbors remain wary of an encroaching university presence. Marilyn Jordan Taylor, who leads the SOM team, is cognizant of such fears and says the team is doing all it can to address them: "One important theme of the project is the mutual responsibility of the school to the city and the city to the school." Sam Lubell

IMAGES: COURTESY RENZO PIANO BUILDING WORKSHOP AND SKIDMORE, OWINGS & MERRILL



Campus planning is breaking





By Nancy Levinson

olleges and universities are among the most coveted architectural clients: Educational institutions maintain their existing buildings with a curator's zeal and commission new projects with a collector's zest. These days, many are constructing at a prodigious pace and impressive scale. A tour of schools—elite private universities, select women's colleges, sprawling state schools, institutes for technology and the arts—would show campuses crowded with construction cranes and planning offices bustling with new proposals. The University of California at Los Angeles (UCLA), for instance, has \$2 billion worth of construction in the works or just completed, according to campus architect Jeffrey Averill. He says the upheaval has led some to joke that UCLA

stands for "Under Construction in Los Angeles."

UCLA is an extreme case, but it's a rare campus that is not a perpetual work in progress, a mix of construction and demolition, renovation and reprogramming. Interviews with university presidents, campus architects, architecture school deans, and practitioners reveal common concerns, and suggest that campus building is

Student needs, community concerns, and long-term goals drive a building boom.

motivated by several interrelated factors, including the communications revolution, the rise of interdisciplinarity, rapid advances in the sciences, the evolving expectations of students in a consumer culture, sensitivity to town-gown relationships, and the 1990s economic boom, which encouraged a new generation of philanthropists.

The most fundamental trend in campus planning is the increased emphasis on the planning process itself. This isn't as tautological as it might sound: Campus design is always a balance between short-term imperatives and long-range goals. As Charles Newman, campus architect of the University of Pennsylvania, notes, "Campuses often grow in reactive, opportunistic ways. Certainly that was the case at Penn for many years." Curt Heuring, campus architect of the University of Chicago, says he sees his job as promoting the large vision over

Contributing editor Nancy Levinson is a writer and architect based in Cambridge, Mass.

the incremental move, arguing that "short-term decisions, no matter how quickly they solve an immediate problem, are almost always bad decisions."

Today, the sheer scope of expansion, adaptive renovation, and new construction has intensified the need to make sure that all projects are carefully sited, "part of a comprehensive vision that integrates the physical campus with the identity of the institution," says University of Cincinnati president Nancy L. Zimpher. "Planning is key," agrees Frances Daly Fergusson, president of Vassar. "Without it, an institution will make mistakes, and even the most beautifully situated campus can be ruined by poorly located buildings and bad open space."

Plans go beyond buildings to focus on landscapes

Zimpher's and Fergusson's views are widely shared by their counterparts across the country. Many schools have drafted multiyear development plans—or frameworks, to use a term now in vogue—that go beyond high-profile building to address subtler landscape and environmental elements that can make extensive, sometimes discontinuous places cohere into harmonious academic communities. "Much of it is about creating connections such as paths and walkways, and about using landscape to create good common spaces," says Newman, describing the plan guiding Penn's construction agenda.

Some schools, such as Wellesley College, have drafted landscape master plans, an acknowledgment, as Wellesley president Diana Chapman Walsh explains, "that the environmental setting as a whole is more significant than any individual building." An influential proponent of planning is David J. Neuman, campus architect of the University of Virginia (UVA) and editor of the anthology *College and University Facilities*. Neuman argues that a "strong planning armature" is the key to a successful campus. "Neither memorable architecture nor distinctive landscapes by themselves can make a good campus," he says. "It's the interplay between the two, the order of the whole."

Neuman, who arrived at UVA last year after 15 years as campus architect at Stanford, where he focused on reestablishing the principles of that school's Frederick Law Olmsted plan, has already begun to reshape planning at Virginia. To integrate the many projects on the boards at Thomas Jefferson's "academical village," he has instituted a series of charrettes that bring together architects and landscape architects. "It is my mantra that every single project has got to be thought of as campus building—with building understood as both noun and verb—and to contribute to the whole."

An essential challenge of comprehensive planning, of course, is determining what facilities are needed. One pronounced trend is to focus on recreational, social, and residential places that enhance that elusive quality often called "campus life." Such facilities help schools compete for students, who are apt to evaluate amenities as well as academics. One result is a proliferation of fitness centers that look more like posh health clubs and typically feature airy, glass-walled spaces with weight machines and yoga studios. At Penn, for example, the Pottruck Health and Fitness Center designed by Richard Dattner & Partners has a "wellness" program that supplements the athletics agenda. The Massachusetts Institute of Technology (MIT) recently opened Zesiger Sports and Fitness Center, a glass-walled pavilion by Kevin Roche John

New health-care and arts buildings top changes at UCLA

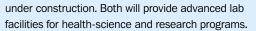
This year marks the peak of an ambitious capital improvement program on the University of California, Los Angeles, campus. Since 1986, UCLA has undergone nearly \$2 billion worth of work in design and construction. While a significant amount



of funding has come from FEMA for seismic retrofit work and infrastructure improvement projects, the program has supported a number of new and architecturally noteworthy buildings and additions.

The largest project is the \$675 million Westwood Replacement Hospital designed by Pei Partnership Architects,

which will replace the current earthquake-damaged medical center. Slated for completion in 2005, it will open as the Ronald Reagan UCLA Medical Center. Nearby, two new health-science buildings, one designed by Perkins & Will, the other by Cesar Pelli & Associates, are



Across campus, Richard Meier & Partners is completing work on the Edythe L. and Eli Broad Center (model, left), a seismic renovation and expansion for the School of Arts and Architecture. Glorya Kaufman Hall (model, top, and rendering, center) has undergone

a renovation and additions led by Moore Ruble Yudell to support dance, cultural studies, and performance spaces. During construction, displaced departments have settled into a two-year-old "staging" building by Steven Ehrlich Architects, at the opposite end of campus.

Construction will remain an inconvenience for several more years. "Staging of academic and research programs during construction is always a major concern on an active, vibrant campus," says campus architect Jeffrey Averill. "It has been a constant challenge and will continue to be, but the resulting transformation will be well worth the temporary dislocation." *Allison Milionis*



The University of Michigan will expand and renovate its Museum of Art (left and below). Allied Works Architecture has designed the \$35 million project, which includes a 57,000-square-foot addition.



SUBSCRIBE NOW AND SAVE

Get 12 digital issues for just \$25!





\$25 rate is for subscribers to print edition only. All others pay \$64


SUBSCRIBE NOW AND SAVE

Get 12 digital issues for just \$25!





\$25 rate is for subscribers to print edition only. All others pay \$64





In summer 2005, the University of Chicago will open the \$180 million Interdivisional Research Building by Ellenzweig Associates (left and below). The 456,000-square-foot building will house research labs and a new Institute of Biophysical Dynamics.









The University of
Cincinnati's University
Pavilion (above and
left), by Leers
Weinzapfel Associates,
is a "one-stop" gathering place housing a
visitor's center, executive offices, and
student services such
as admissions.

The University of Cincinnati cultivates star architects

The University of Cincinnati campus started out bucolic enough in 1895, when the then-municipal university moved to city-owned parkland in a streetcar suburb a few miles from downtown. Classical, redbrick buildings lined drives and formed quadrangles until the campus covered 137 acres. But as it grew in the 1960s and '70s, bland Modern boxes arose amid seas of parking lots, and strip-style restaurants eroded the edges. An Art Deco library was replaced by a concrete bunker atop a parking structure, designed by the president of the alumni association.

In 1984, John Meunier, head of the School of Architecture, invited Peter Eisenman to program an addition to the College of Design, Art, Architecture, and Planning (below left). When he finished, local architects organized to bar outsiders. But Meunier and the dean, Jay Chatterjee, persisted. Eisenman built the addition, upping the ante for architecture. When Meunier left UC, Chatterjee shepherded the Signature Architecture program, gradually gaining the support of university president Joseph Steger and the trustees. UC alumnus Michael Graves was invited to design the Engineering Research Center, and soon there were buildings by David Childs, Cambridge Seven, Henry Cobb, and Frank Gehry (below right). Then came student facilities by Charles Gwathmey and Gregory Karn, Buzz Yudell, and Mario Violich. Soon there will be Morphosis's Student Recreation Center and Bernard Tschumi's field house. And landscaping interventions by George Hargreaves and Mary Margaret Jones have created a pleasant place for people. Jayne Merkel





Dinkeloo and Associates that has become a popular spot.

Complementing better fitness facilities is the new type of campus center, a flexibly programmed space that might include cafés and juice bars, broadband and wireless zones, informal lounges, game rooms, convenience stores, and perhaps even performance areas. Such centers are responding to changing lifestyles, targeting students who grew up hanging out at malls and studying at bookstore cafés. It's a generation, says architect Denise Scott Brown, "that doesn't so much eat as graze." Venturi, Scott Brown & Associates has designed campus centers at Penn, Princeton, and Harvard, all geared to give students casual, lively places to hang out. "Above all, a student center has got to make it more fun to be on campus," she says.

A notable new campus center that certainly takes the idea of fun seriously is the McCormick Tribune Campus Center at the Illinois Institute of Technology (IIT), by the Office for Metropolitan Architecture [RECORD, May 2004, page 123]. With 110,000 square feet of amenities, including a coffee bar, bookstore, auditorium, and game room, the center has already improved the school's sense of community, says IIT architecture dean Donna Robertson. "Students today are very sophisticated consumers, and they demand a lot from their environment," she says. "And it turns out it really does help to be able to get a good cappuccino on campus."

Dorm rooms are replaced by suites loaded with extras

Another trend is increased attention to the residential experience—and the preferred term is *residence*, not *dormitory*. Not even the most competitive schools can ignore the heightened expectations of an affluent generation accustomed to a high degree of personal comfort. Stanford president John L. Hennessey notes, "Students today aren't content with old-style dormitories, with double-loaded corridors lined with tiny rooms, and a bathroom down the hall. They expect more in the way of privacy and personal space."

The current favored model is the apartment-style suite, where half a dozen or so single rooms share a common living room and bathroom. And no matter the configuration of rooms, many schools are focused on expanding residential capacity and quality, again to enhance campus life and recruit students. Simmons Hall at MIT, designed by Steven Holl Architects [RECORD, May 2003, page 204], was a response to a study that observed that while the school excelled in academics and research, it had neglected the extracurricular matter of community. MIT president Charles Vest says Simmons and Zesiger are both part of the institute's efforts to bolster oncampus life. "We came to realize that campus living had become somewhat separate from classroom learning, and that we needed to become a more residential campus, and a more communal one, and that in doing so we could help smooth some of the hard edges of a very rigorous education."

Changes in patterns of learning are also shaping new buildings. Here the key development is the rise of interdisciplinarity, especially in the sciences, and many schools are constructing up-to-the-minute multidisciplinary research laboratories. Don M. Randel, president of the University of Chicago, points out that buildings are crucial in the recruitment of top faculty and students. "Changes in the nature of scientific investigation are driving a lot of development,"



Quiet Innovation


This large-format, grid-concealing acoustical panel is making a lot of noise in the industry. But, with an NRC of 0.85 you probably won't hear it. Now in white, off-white and black.


For literature and our free email newsletter call toll-free 866-556-1235 or visit www.hunterdouglascontract.com.

©2004 Hunter Douglas Inc. ® Trademark of Hunter Douglas Inc.

 ${\bf Hunter Douglas Contract}$

CEILINGS





Campbell Hall designed expand facilities for the by faculty member W.G. studio arts program.



Randel says. "You can't do 21st-century science in 20th-century buildings, let alone in 19th-century ones." Thus, the largest project under construction at Chicago—which has built nine new buildings in the past five years—is a 456,000-square-foot research building designed by Ellenzweig Associates.

The merging of disciplines is increasingly relevant across curricula. "Interdisciplinarity is becoming so important," says Wayne Clough, president of the Georgia Institute of Technology, "that we now conceive of our campus in terms of 'neighborhoods,' of disciplines that need to be near each other. And this is not just for the sciences, but the humanities, too."


Town-gown concerns spark new synergies

Campuses are clearly changing, and so are the relationships between schools and their metropolitan environs. For years, many urban universities turned inward, making the campus a leafy, cloistered enclave separate from surrounding neighborhoods perceived as unsafe or at least unfriendly. But the model is now shifting emphatically: Schools are no longer gated citadels, but instead catalysts for developments and city building. Many universities have become vital economic engines, sometimes the largest single employer in town. This is the case with Yale and New Haven, Connecticut. "The health of Yale and the health of New Haven are intertwined," says Yale president Richard Levin, who has made improved "town-gown" relationships a priority. "We've been working to make New Haven an asset, not a liability." To that end, the university has become a principal agent of the city's redevelopment, helping to create a special tax district that has attracted many shops and restaurants to the city's downtown, as well as softening the edges of the campus through green space and ground-level retail.

At Georgia Tech, similarly synergistic goals have inspired Technology Square, a multiuse redevelopment of several blocks adjacent to the campus that comprises the School of Management, a research center, an economic development institute, a hotel and conference center, a Barnes & Noble, and restaurants. "We realized that we needed to engage our neighbors in Atlanta," says Clough. "The cloistering strategy wasn't working; it hurt both the school and the city."

Penn, too, has worked systematically to reinvigorate its urban environs. In 1997, it started the West Philadelphia Initiatives, a program intended to encourage public and private reinvestment in the declining neighborhoods around the university; to date, the results include a public school, marketrate housing, a grocery store, a movie theater, a book store, and assorted small shops and restaurants.

Columbia University has been looking hard at its relationship with Manhattan. The school recently announced plans to develop a new campus district north of its Morningside Heights campus. According to Columbia president Lee Bollinger, the new campus will be planned in collaboration with the community and the city, and reflects a different paradigm than that of McKim, Mead and White's Beaux Arts plan. "Morningside is a great academic space," says Bollinger, "but it would be inconceivable to try to replicate itto make a place of stone and brick, of gates and walls. The new campus must reflect today's closer relationship of the university with the city." Renzo Piano, part of the team studying the site, says, "A century ago, the Columbia campus told a story




For literature and our free email newsletter call toll-free 800-964-2580 or visit www.hunterdouglascontract.com.

©2004 Hunter Douglas Inc. ® Trademark of Hunter Douglas Inc.

 ${\bf Hunter Douglas Contract}$

SOLAR CONTROL





A campus in Savannah supports citywide renewal

The Savannah College of Art and Design, founded in 1978, has never had a typical campus. Instead, it has bought and renovated buildings around the city, creating a network of more than 50 school buildings. Motels have been converted to dorms, an old movie theater was rehabilitated, and factory buildings were adapted as studios for artists. "Savannah never experienced urban renewal, so we found many buildings, sometimes in bad shape but with good bones, that were well-suited to adaptive reuse," says SCAD president Paula Wallace. "In this way, we have become a big force in city development." *N.L.*

about monumentality, about lofty dignity. Today the school has a different story to tell, about participation in the city, about an architectural language of transparency and permeability."

Architectural styles are still debated on campus

Architecture does tell a story, and the nature of its expression is a perennial theme on campus. The discussion presents an intriguing contradiction: Universities are dedicated to the advancement of knowledge, and yet they often build conservatively, embracing revivalist styles. The very term "Collegiate Gothic" evokes the quintessential image of the American campus: an archaic-looking stone structure set in a serene place. The tension between tradition and innovation persists, sometimes on the same campus. Princeton, for example, is building both a Gothic Revival residential college designed by Demetri Porphyrios and a new science library by Frank Gehry.

At some schools the debate between past and present is inevitable. Thomas Jefferson's extraordinary campus for the University of Virginia can be intimidating to those who would build upon it, but it can also inspire. UVA dean of architecture Karen Van Lengen says, "To focus on precise stylistic replication is rarely successful. The usual results are what might be called 'Jefferson wallpaper.' What should be carried forward are the principles of the campus design." She cites planned additions to the architecture school, by faculty members W.G. Clark and William Sherman, as projects that respect principles while working in a contemporary idiom.

Some schools are freer to use contemporary architecture to signal their institutional ambitions. In the past decade, the University of Cincinnati has transformed itself from a commuter college with a surface parking lot smack in the middle of campus to a major research university, and signature architecture has been central to its renaissance. "When I got here in the early '80s, the place was shabby," says president emeritus Joseph Steger. "There was no 'wow!' to the campus." Under Steger's leadership, the school became a patron of contemporary design, commissioning a landscape plan by Hargreaves Associates and buildings by, among others, Michael Graves, Frank Gehry, and Peter Eisenman, whose Aronoff Center attracted widespread attention, even notoriety, which was exactly the point. "We wanted to wake up this town to the value of architecture," Steger says.

"Contemporary architecture can be a hard sell, but I'd rather commission a building that provokes argument than one that nobody notices," says Chicago's Randel. "Universities are now the major patrons of architecture, and this suggests a responsibility to seek leading-edge architecture."

As institutions that endure and build for the long term, colleges and universities are well suited to the role of architectural patron. The past decade has seen extraordinary activity in campus development, and the coming years will likely see more with emerging trends gaining strength. Green design is attracting increasing attention, for reasons both ethical and economic. And, as UVA's Neuman suggests, the preservation of Modernist structures will become an unavoidable issue on many campuses. "All those postwar buildings constructed during the last big campus extension are going to need extensive renovation," he says. "This is a sleeping giant for facilities departments across the country."



Now available for contract, with flame-retardant fabric and a dozen colors.

For literature and our free email newsletter call toll-free 800-964-2580 or visit www.hunterdouglascontract.com.

©2004 Hunter Douglas Inc. ® Trademark of Hunter Douglas Inc.

 ${\bf Hunter Douglas Contract}$

WINDOW COVERINGS



The forecast calls for Tyvek®.

DuPont™Tyvek® CommercialWrap® is the weather-resistant barrier that's specifically engineered to help protect exterior wall systems in today's commercial construction.

Tyvek® helps keep wind and water outside your building. It's many times more effective at bulk water holdout than conventional building papers. And because Tyvek® breathes, it helps allow water vapor molecules to exit the wall cavity. So walls stay dryer.

Intelligent moisture management is critical to building performance. That's why more architects specify Tyvek® CommercialWrap®—for whatever nature has in store. Find out more at **1-800-44-TYVEK** or **www.TYVEK.com**.

Tougher, stronger, higher-performance

DuPont™

Tyvek

commercialwrap*

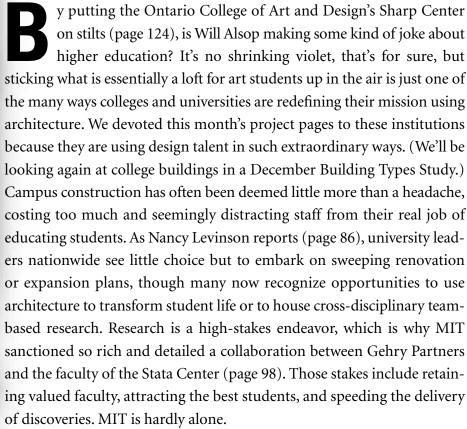


The miracles of science™

Facing the Future

On campus, architecture transforms student life and learning


By James S. Russell, AIA



Whether the modern student needs more help finding friends and colleagues, or whether the competitive pressures of university life place too much strain on students' health—take your choice—higher-ed institutions everywhere are responding by building inviting student centers, like the curving, covered street Weiss/Manfredi created for Smith College (page 112). Architects for small colleges and cash-strapped state institutions also deliver high-amenity facilities on skinnier budgets. In Toronto, Brian MacKay-Lyons designed a light, airy Academic Resource Centre (page 120) using a straightforward volume in resilient yet modest materials. Jensen & Macy show how to build a suave yet adaptable arts work space (page 128) on a budget of almost nothing at all. ■








PHOTOGRAPHY: @ (FROM TOP) ROLAND HALBE; JEFF GOLDBERG/ESTO; RICHARD JOHNSON/INTERIOR IMAGES; STEVEN EVANS; RICHARD BARNES

(From top): Stata Center, **MIT; Smith College Student Center; Academic Resource Centre, University of Toronto Scarborough; Sharp Center, Ontario College of Art and Design; CCA Graduate Center,** California College of the Arts.

A San Gimignano for science, **Gehry Partners' STATA CENTER** nurtures a research culture ready to cross the fast-dissolving boundaries of knowledge








GEHRY'S FOREST OF SHAPES IN PERPETUAL "DEBATE" COULD







BE THE PERFECT METAPHOR FOR RESEARCH TODAY.





PHOTOGRAPHY: © ROLAND HALBE, EXCEPT AS NOTED; PETER VANDERWARKER (LARGE IMAGE, FIRST SPREAD; PAGE 100, TOP LEFT) MODELS AND RENDERINGS: COURTESY GEHRY PARTNERS

hen word got out that Frank Gehry was proposing to model the 720,000-square-foot Stata Center at MIT on an orangutan village, there were those who thought the architect had finally lost it. A primate palace as the crown jewel of the campus's \$1 billion building program? Imagine the teethgrinding in high places.

Orangutan life was discussed, but in the context of creating what is arguably the most sociologically complex building erected on a campus in recent years. Along a dreary stretch of once-industrial Vassar

Street, Gehry has conjured yet another eye-popping assemblage of curvy silos and angled towers exposing a bit of columnar leg ("there's a lot of Fred and Ginger in it," Gehry noted in an interview, referring to a famous project in Prague). Alluring as the exterior is, the story of this building is inside, where its Piranesian spatial intricacy aspires to let research leap old boundaries.

The building started out as a way to bring together several related programs in the computer sciences. It evolved, according to MIT provost Robert Brown (who joined the project when he was dean of the school of engineering), because the researchers wanted more openness, community, and easier ways to collaborate. Everyone's heard this before: Making idea sharing possible is part of the program of virtually every research building. At MIT, this desire got elevated to an obsession. Why?

Two trends drove this \$300 million commitment by MIT, according to William Mitchell, who was involved very early as dean of the architecture school and now runs its legendary Media Lab. "Most significant research gets done by research groups and research teams; its very much a social process," he said, noting, "a huge amount of what's important happens where fields intersect and

cross over." Scientists have had to declare ivory-tower solitude all but dead, he explained. Competition for grants, students, and discoveries requires researchers to draw together fields that 10 years ago would have seemed to have nothing in common.

The focus on easy interaction and collaboration emerged early in the programming process, but deciding how these goals would be realized took years to figure out. "These guys are iconoclasts," said Gehry. "They hide out in their offices. They're loners and don't want to talk to each other. But they're also ambivalent. They want to talk to each other." It was one of the most in-depth—and contentious—program processes the firm was ever involved in, according to Craig Webb, the project designer at Gehry Partners.

Put their heads in a new place

"I predicted that people would tell us what they wanted without realizing that what they described was what they already had," said Gehry. That's exactly what happened, and it seemed to create an impasse. To "put their heads in a different place," explained Webb, the firm made models using analogies drawn from other cultures to illustrate possible social models of research. Shoji screens in a "Japanese house" suggested malleable realms of public and private, but Gehry notes, "they hated that." A Colonial mansion fixed public areas below private offices. "It raised the issues of privacy versus flexibility and proximity to the workplace," explained Webb. "They hated that, too," said Gehry. Rachel Allen, a staffer in Gehry's office, came up with the idea of using examples from animal communities. One model featured

an architectural prairie-dog town. With private spaces below, "you would 'pop your head up' to see what others are doing in the communal space," explained Webb.

Then came the orangutans. Since family groups spend their days together on the ground but sleep in separate nests in trees, the firm made a model that placed spaces for quiet, private work a level above areas for meeting, relaxing, and conversation. They hated that, too, said Gehry. "They thought we were calling them orangutans. But it started the conversation, and made what we've built possible."

Out of these intense discussions came a building that makes, as Mitchell calls it, "a broth of people to enable new intersections of thought and ideas to hap-

pen." The most public realm is the ground floor Student Street. According to Provost Brown, the university "needed a space that was open and accessible to the whole MIT community." A report commissioned by the institute had underlined an imperative to make student life more amenable, not just to attract the best (though this was certainly an important reason), but because students have too often found high-pressure technology environments socially isolating, and too their own lives.

many suffered for it-a few even taking So MIT added to the academic program a fitness center, daycare center, classrooms, and food service to the street. Festooned with intertwining overhead stairways and shapes from the floors above plunging through the ceiling, it urges students to slow down by offering eddies of space fitted out with benches, computer terminals, and blackboards. As John Guttag, head of the department of electrical engineer-





The hivelike intricacy of the design opens up offices, lounges, and labs to view. There's always the possibility of finding the person who has the answer to the question you have not yet thought to ask.

Project: The Ray and Maria Stata Center for Computer, Information, and Intelligence Sciences, Cambridge, Mass. Owner: Massachusetts Institute of

Technology

Architect: Gehry Partners—Frank Gehry, Jim Glymph, Craig Webb, Marc Salette, Rachel Allen, Larry

Tighe, David Rodriguez

Associate architect: Cannon Design Engineers: John A. Martin & Associates, Martin/Martin & ABS, CBI Consulting (structural); Vanderweil Engineers (m/e/p)

Construction manager: Beacon

Skanska







The virtual building: a model of efficiency, to a point

"We took the digital files from the designers, and 12,000 man-hours later, we had ourselves some shop drawings!" said Tony Micielli, a project manager at CAPCO Steel of Providence, Rhode Island, at the Stata Center's opening in May. His comment drew laughter from a crowd who packed the center's auditorium to hear the project's team members discuss how the building's digital model was used during design and construction.

Building Gehry's work has always necessitated a combination of technical prowess and close relationships with contractors and fabricators that's still uncommon in architecture today. The Stata Center was no exception, especially given the aspirations of a client like MIT. Project principal Marc Salette of Gehry Partners explained the process: Physical models were digitized, refined in Rhino software, then imported into CATIA for engineering and fabrication. The CATIA model was subdivided by building element (e.g., the upper-floor towers) and then segmented, loosely, by "trade" (exterior skin and windows,

concrete and steel structure, pattern for metal skin elements, and framing for support of the surface panels).

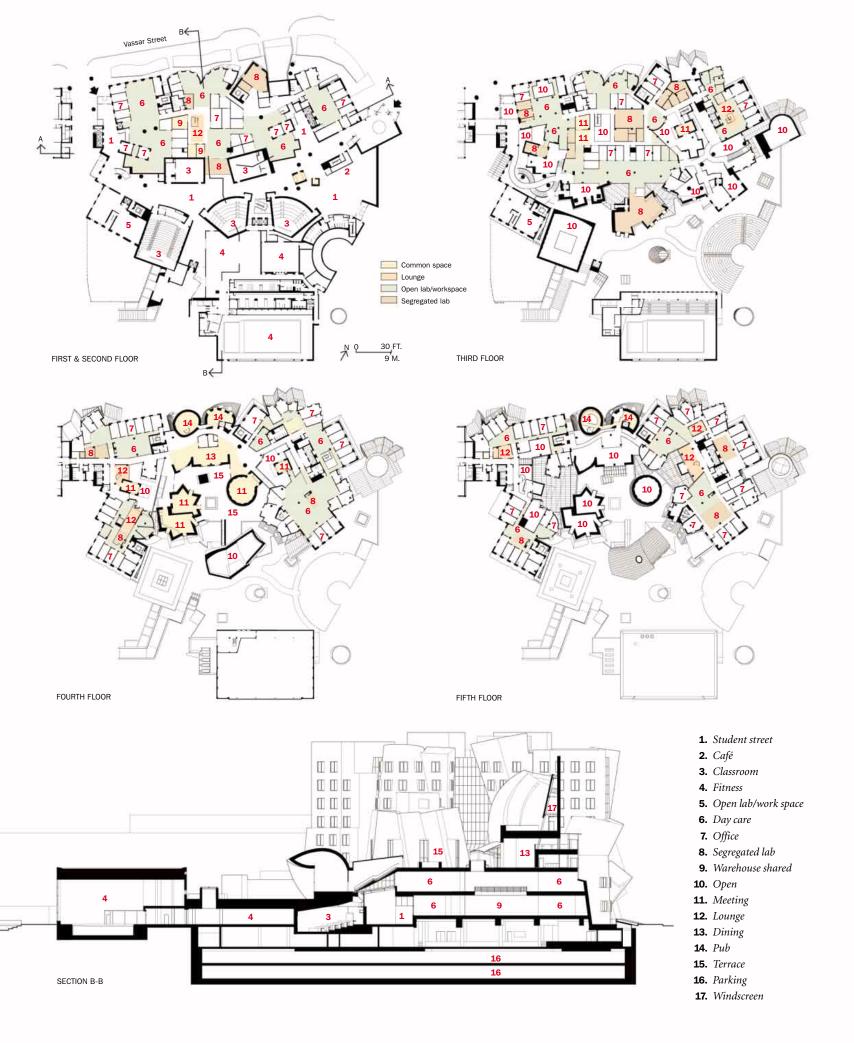
Team members used the model segments for various purposes. Engineers John A. Martin & Associates analyzed the building's structural stability and derived horizontal and vertical control information for construction. Consultants imported model data into specialized programs for analyses of daylighting, acoustics, and computational fluid dymanics for sizing the HVAC system. Curvature studies of the towers and other features allowed engineers to design their components from primarily flat, straight surfaces and members, which are easier to make than curved ones. Mock-ups and full-scale production of glazing components and the facade's metal panels were manufactured from the CATIA files.

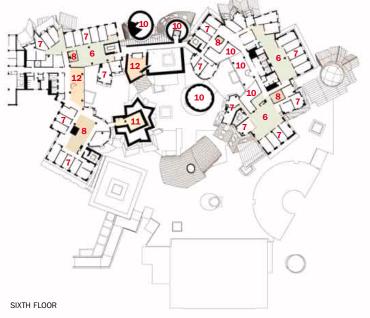
Not that the model was always ready for plug-and-play. Micielli's comments, echoed by others, pointed up the struggles in producing detailed shop drawings from the structure and


framing models. He sees potential, though, for using the models to estimate steel tonnage and cost during bids. And the team emphasized the human element of the process. "We wanted to do whatever it took to be the most efficient—not necessarily the most technologically advanced," said Paul Hewins, the project executive from general contractor Skanska. "It took a lot of coordination to figure out when model information was needed, versus when it was in the way."

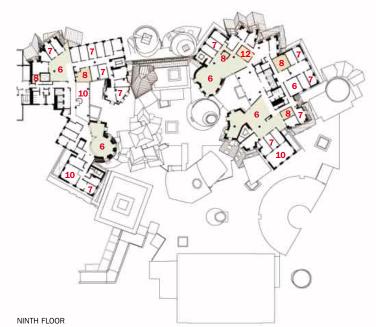
Now that the dust has settled on Vassar Street, what will come of the models? "That's an excellent question," said MIT's Chris Terman, a faculty representative to the project. "One day, Skanska could unplug their servers and we'd all be in trouble." MIT would like to continue amending the models as the building evolves, but the time and expense of upkeep aren't part of the project's scope. Though the models may not see life after occupancy, the Gehry team deserves credit for inching toward that elusive goal, one megabyte at a time. Deborah Snoonian, P.E.





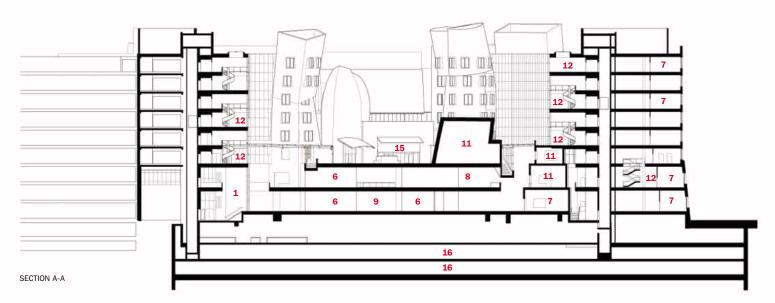








The intricately choreographed gradations between private and shared space (drawings, left) could not have come about without color-coded models (above), which helped researchers understand possible social arrangements. Lounges that look down through skylights to lower-level labs were studied in models (left).







ing and computer science, explained, "One of the things it took us a while to understand is that there were layers of community. Faculty members had their students, and worked with slightly larger groups of faculty and their students. So the idea of a neighborhood emerged, where the people you expected to see every day would be."

Labs open to the light

What's called the Warehouse, which stretches over more than 40,000 square feet on both the second and third floors, is separated from the Student Street by vestibules (see plans, pages 106–107), so that, says Guttag, "this community of researchers is able to circulate freely." Within it, the building cracks itself open: Private offices and open work spaces surround two large laboratory spaces at the east and west ends, which rise to enormous sloping skylights framed over the fourth floor. "They needed these high-bay areas for heavy equipment, for graphics, visualization, and robotics," said Webb. (Some labs are fully segregated.)

A similar but finer-grained gradation of privacy occurs in the two towers that rise from the fifth floor upward. They both curve in a C-shape to focus the action on double-height lounges, each with its own spiral connecting stair, that serve the neighborhoods of researchers. The towers and the warehouse come together at the fourth-floor faculty dining space and pub, which spill onto a piazzalike outdoor terrace. Seminar rooms that might have been placed within departments were consciously

grouped on this floor, poking through the terrace in a riot of brick, yellow-painted metal, and polished steel. Everyone mixes while they're getting their cookies between presentations, explained Guttag.

Real, not virtual community


The spatial intricacy and labyrinthine circulation bear no resemblance to the typical rectangular research structure—rigidly modular and zoned by mechanical services. The specificity of the Stata Center's form serves the collaborative and interactive agenda generally, rather than wrapping itself around specific functions. The dead ends and eddies of space are ideal for a quick sit-down, noted Guttag. One of the reasons the building became so

WHY SO MANY PLACES TO GATHER? "LOUNGES ARE WORKPLACES; SOCIAL EVENTS ARE TECHNICAL DISCUSSIONS."

large (420,000 square feet on top of a 300,0000-square-foot garage) is that so many research groups wanted to be near each other. "The lab groups in computer science wanted to be near the groups in the Artificial Intelligence Laboratory," said Webb. "They all wanted to be on the other's boundaries. Finally, they decided they didn't need the boundaries. So the two groups combined in the middle of design." (The interdepartmental facility is called the Computer Science and Artificial Intelligence Laboratory, or CSAIL.)







You would think that this obsession with proximity wouldn't matter anymore. After all, the building is chock full of people who have invented many of the technologies that are supposed to keep us connected without the inconveniences of personal contact. So where are the a gee-whiz interactive gizmos, the virtual communities? "They believe that the old-fashioned ways are the right ways," explained Alec Marantz, a linguistics professor and the head of the school of humanities and social sciences, "including face-to-face and casual, spontaneous interactions that involve places where you can talk together and write on something."

Whether the devotion of such a variety of spaces to collaboration will pay off is the long-term question. "We didn't measure efficiency in dollars per square foot," explained Guttag. "Lounges are workplaces. Social meetings are technical discussions. That's why we wanted a lot of gathering spaces. Though it's hard to measure, we think it's efficient."

Sources

Brick: Grande

Metal cladding: Zahner/Karas Skylights, curtain wall:

Zahner/Karas

Roofing: Zahner/Karas (metal); Sarnafil (PVC); Grace (elastomeric) Wood doors, woodworking: North

American Woodworking


Ceilings: Baswophon; Ecophon

For more information on this project, go to Projects at

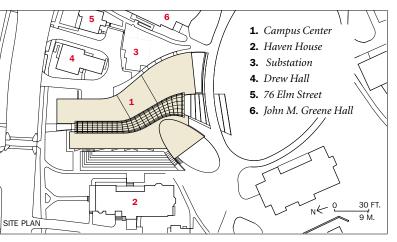
www.architecturalrecord.com.













By Clifford A. Pearson

arion Weiss and Michael Manfredi use the word "porous" to describe the 57,000-square-foot campus center they designed for Smith College in Northampton, Massachusetts. Under their direction, light, space, and movement leak in and out of this building, which acts as a social hub for the college. Instead of boundaries, they created permeable membranes between indoors and out, campus and town, work and play. Their design makes connections between architecture and landscape, students and faculty, old and new. While many people from the town and the college initially resisted the notion of a Modern building on the redbrick and white-clapboard campus, since its opening in August 2003, the new structure has proved to be a welcome common ground for the academic community and its neighbors.

Like the firm's Museum of the Earth, in Ithaca, New York [RECORD, January 2004, page 112], the \$23 million Smith College Campus Center both responds to its context and reshapes its site. In Ithaca, Weiss/Manfredi carved the museum into its rocky setting to express the geological nature of its collections. In Northampton, the architects designed a building that stitches together a frayed campus edge, offering a dynamic passage between town and gown. "We think Smith very much captures what theorist David Leatherbarrow observed about our work," say the architects, "that architectural sites are not given but made. And once made, they guide the development of spatiality and construction."

Project: Smith College Campus Center, Northampton, Mass. Architect: Weiss/Manfredi Architects-Marion Weiss, Michael Manfredi, partners; Tae-Young Yoon, project manager; Armando Petruccelli, Kok Kian Goh, Lauren Crahan, Stephanie Maignan, Jason


Ro, Chris Payne, Michael Blasberg, project team


Engineers: Weidlinger (structural); Fuss & O'Neill (civil); Jaros, Baum, and Bolles (m/e/p)

Landscape architect: Towers/Golde Construction manager: Daniel

O'Connel's Sons





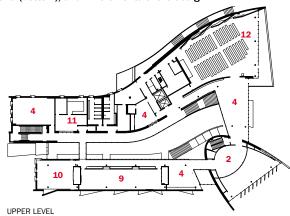


In addition to bringing daylight from above, Weiss/Manfredi enlivened the winding atrium (left and top) with splashes of rich color on walls and furnishings. The architects designed the colorful resin tables in the atrium (second level in photo opposite), square versions in the cafeteria, and folded aluminum wingback chairs (not shown).

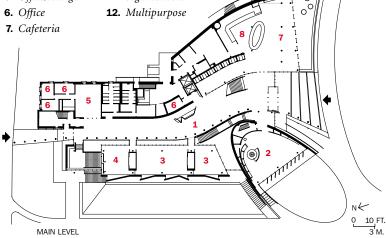




Many of the building's most important rooms have outdoor spaces, including the two-story main lounge (left), the cafeteria (bottom), and the lounge area on the lower level (opposite). **Visual connections** within the building and to the outdoors are key elements of the design.



- 1. Atrium
- 2. Main lounge
- 3. Meeting/lounge
- 4. Lounge 5. Office/lounge
- 6. Office
- 8. Servery
- 9. Work space
- 10. Conference 11. Student
- organizations





In the past, social life at Smith centered around its 44 residential houses. But Ruth Simmons, president of the college from 1995 to 2000, saw the need for a gathering place for the entire school. As Weiss and Manfredi worked to get the right mix of uses, they also set about repairing damage done over the years to Frederick Law Olmsted's master plan of the campus. They created a grassy oval that helps pull together an ad hoc cluster of existing buildings and oriented the new campus center to this Olmstedian feature. But a power substation next door pushed the new building onto a narrow piece of land and squeezed its architectural form. When the client team expressed reservations about the initial scheme, Simmons said, "Let's relax the constraints, relax the budget, relax the setbacks from the substation," recalls Weiss. "It was a remarkable display of leadership." The architects developed a new design using a steel-andconcrete blast wall that allowed the building to get closer to the substation and expand in size and form. Both the client and the architects liked the new design much more, and Simmons—who subsequently became the president of Brown University—found the extra money to pay for it.

"We wanted a building that's full of light even during the winter," says Maureen Mahoney, dean of the college and the person at Smith in



charge of the campus center project. "And we needed a truly public space because the [residential] houses are just for the students who live there."

Weiss and Manfredi translated these requests into a winding, twostory-high atrium topped by a cable-stayed skylight that curves in two directions and expands in width from 12 feet at the north (facing the town's historic Elm Street) to 37 feet at the south (where it opens onto the college's new oval). To reduce the building's apparent mass, the architects pushed a floor with mailboxes, a store, and lounges below grade, but kept it daylightfilled by carving away the earth along its west edge. Weaving the building into the landscape, they incorporated a variety of terraces—in the space scooped out along the western facade, under the eaves just beyond the cafeteria, and on a porch in front of the main lounge.

To emphasize its social function, the architects designed the center's sinuous atrium as a covered street connecting college to town and providing a place where people would meet by accident or design. "The first model we built was a three-dimensional map of routes through the site," recalls Manfredi. "Our idea was to create a building that would slow people down and give them a place to pause and meet." Lounges, offices for student organizations, a sun-filled cafeteria, and a large multipurpose room

(equipped to handle lectures and performances) stretch out on either side of the atrium. The lounges offer a range of active and quiet spaces, reflecting what Weiss calls a blurring of study and play among students today.

The architects wrapped the steel-frame structure with a double membrane of wood panels and battens, stained a warm white that matches Congregationalist churches in the area. When the local historical commission questioned the idea of a contemporary building, the architects pointed to old glass-and-metal greenhouses on campus, then showed images of their Women's Memorial at Arlington National Cemetery, which incorporates a Neoclassical hemicycle into a Modern addition using similar materials. "Much of our work is about reconciling the division of new and old," explains Weiss. At Smith, Weiss/Manfredi has collapsed time in a crystalline structure that wiggles gracefully on the border of past, present, and future.

Sources

Curtain wall: Kawneer/Viracon

Skylight: Custom by MAI/Architectural Skylight **EPDM** roofing: Carlyle

Café tables: Weiss/Manfredi Architects

For more information on this project, go to Projects at

www.architecturalrecord.com.



MacKay-Lyons began with sketches for the building volumes (opposite, top) and the master plan (opposite, bottom). Five modular projections (right and below) mark the entrance facade. Copper clads the exterior walls, including the east elevation (left) of the auditorium, and distinguishes the new structure from the 1971 addition to the west.





Brian MacKay-Lyons Architect's rationalist

ACADEMIC RESOURCE CENTRE contrasts

elegantly with a 1960s University of Toronto campus

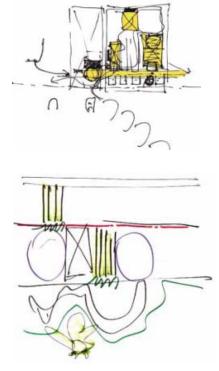


rian Mackay-Lyons's new Academic Resource Centre (ARC) at the University of Toronto's Scarborough campus is a functional and elegant addition sympathetic to John Andrews's celebrated building, which opened on the site in 1966. The large, linear, concrete megastructure, a heroically striking Brutalist form, still snakes across the landscape. Andrews, an Australian architect, intended this structure to be part of a nonrectilinear plan that could be easily expanded. However, his original scheme was never completed. Financial constraints prevented the campus from fulfilling its potential, and many of the key features, including a central library and arts wing, remained unfinished.

In recent years, the campus has outgrown its postwar incarnation as a small, nonresidential suburban college and has begun to flourish as an independent branch of the University of Toronto. With new government "Superbuild" funding, the school has received \$150 million to enlarge and enhance the campus and is doing so with several major projects by an assortment of architectural firms. Brian MacKay-Lyons, a Halifax-based architect known for his cleanly articulated Faculty of Computer Science building at Dalhousie University in Halifax [RECORD, February 2001, page 102], convinced Scarborough that the new ARC building should be distinctly different from the powerful Andrews one. He developed a scheme in which the structure, which was to house the intellectual heart of the campus—the central library and resource center, a new lecture theater, and a small art gallery—would resemble a well-articulated industrial shed.

MacKay-Lyons, in a close collaboration with the Toronto firm of Rounthwaite, Dick & Hadley Architects, consulted with various groups to generate a flexible design that responded to the current requirement of the users while anticipating future needs. Designed on a rigid structural grid with a poured-in-place concrete frame, ARC reflects a clarity and articulation of expression typical of much of MacKay-Lyons's work. His fascination with function as well as industrial, vernacular, and shipbuilding techniques

Terri Whitehead is a designer and writer based in London, England. She writes about art and architecture for magazines such as Architects Journal, Blueprint, and Azure.



is much in evidence in this building's materials and formal solution. He organized the various programmatic elements for studying, writing, and meeting in a series of 25-foot-wide structural bays forming "boats" within the overall grid. Mackay-Lyons credits the plan and the limited palette of materials for being able to bring the project in at \$13.8 million (Canadian), below the budget of \$15.1 million. The most striking feature of the ARC is the standing-seam copper cladding, which wraps the structure's elevations and folds to cover the roof of the lecture theater. Chosen for its strong, warm color, copper should weather beautifully in the harsh Ontario climate. Inside, the exposed-concrete block used as infill walls recalls the rougher look of the adjoining Andrews building.

However, the interior benefits from the strategically placed cherry plywood tables, study carrels, and stairs, which give the vast library interior a warmth and sense of scale. At the same time, the library is the most dramatic space, framed as it is by the tall concrete perimeter columns inspired by those in the Great Mosque of Cordoba. Clipped onto the columns are steel catwalks, which, elevated far above the cathedrallike space, allow startling views across the library to a formal study area, a small group meeting space, and down to the work spaces and stacks below. The entire effect is further dramatized by the natural illumination pouring in from generous skylights, supplemented with industrial lighting. Nearby, the new, 500-seat lecture and performance theater features exposed steel trusses and a timber-clad stage area.

For an architect primarily known for his jewel-like, handcrafted homes dotting the rugged Nova Scotia coastline, MacKay-Lyons's ARC is a

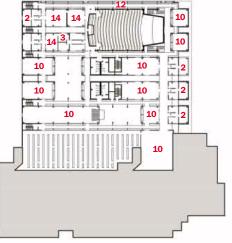
Project: Academic Resource Centre (ARC), University of Toronto at Scarborough, Scarborough, Ontario, Canada

Design architect: Brian MacKay-Lyons Architect—Brian MacKay-Lyons, Hon. FAIA, principal in charge; Talbot Sweetapple, project architect

Prime consultant: Rounthwaite, Dick & Hadley Architects—Rob Boyko, partner in charge; David Premi, project architect

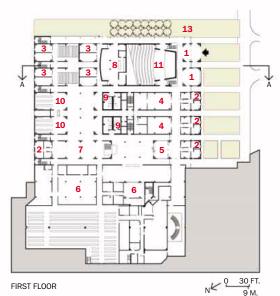
Project team (for both firms):

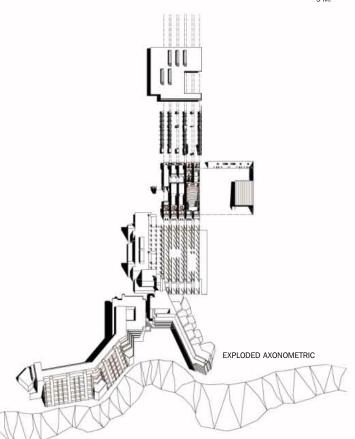
Melanie Hayne, Momin Hoq, Kevin McCluskey, Carlos Tavares, Dan Herljevic, Justin Bennett, Diana Carl



SECOND FLOOR

- **1.** Lobby
- 2. Offices
- **3.** Group study
- 4. Writing center
- 5. Welcome area
- **6.** Library services
- **7.** Special collections
- 8. Events room
- 9. Bathrooms
- 10. Study
- **11.** Lecture theater
- 12. Catwalk
- 13. Garden
- 14. Humanities lab





well-timed experiment that builds on his only other large completed project, the Dalhousie University building, as well as his houses. All obey a rigid structural logic and use well-chosen materials. The campus additions respond to the larger site and public realm. "I see myself as a public-building architect," MacKay-Lyons says. "The houses have been a testing ground, and the ARC is an extension of them." Conceptually and formally, his Kutcher House resembles the Scarborough center. It, too, has thin metal cladding, which wraps over the roof and down the walls. Both also share an internal logic that is expressed through defining the systems of the structure as separate parts of a machine. The Dalhousie building bows more strictly to this logic, using a tartan-gridlike plan of served and servant spaces, whereas the ARC employs the language with more flair and leniency.

Larry Richards, dean of the School of Architecture at the University of Toronto, sees the ARC as having a "material toughness" that contrasts successfully with the Andrews building. Indeed, MacKay-Lyons's ARC strikes a perfect note at the Scarborough campus. It both complements the bold '60s surroundings and reinvents a Modernist vocabulary with a seemingly less prescriptive approach. When viewed next to the dominating Andrews building, the copper-sheathed ARC marks a new age for Scarborough, one that tempers intellectual and physical growth with civilized expansion.

Sources

Metal/glass curtain wall: Alumicor Hardware: Upper Canada Specialty

Hardware

Acoustical ceilings: Canadian

Gypsum Company

Suspension grid: Canadian Gypsum

Company

Cabinetwork and custom wood-

work: Amati/Cale Architectural

Woodwork

Carpeting: Crossley

For more information on this project,

go to Projects at

www.architecturalrecord.com.



SUBSCRIBE NOW AND SAVE

Get 12 digital issues for just \$25!





\$25 rate is for subscribers to print edition only. All others pay \$64

SUBSCRIBE NOW AND SAVE

Get 12 digital issues for just \$25!



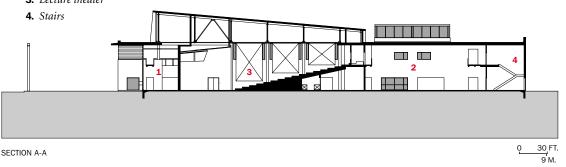


\$25 rate is for subscribers to print edition only. All others pay \$64




Steel catwalks form an observation deck looking across the library and into the workstations below (right). Cherry plywood in the tables, study carrels, dropped ceiling plane, and stairs brings a warmth and human scale into the cathedral-like library's various spaces (opposite and bottom right) edged with concreteblock walls.


- **1.** Lobby
- 2. Circulation
- **3.** *Lecture theater*







With his first commission in North America, Will **Alsop** boldly takes to the air at Ontario College of Art and Design's SHARP CENTRE in Toronto



By Sara Hart

oth its form and imagery are stunning, and to some, startling: Toronto's new black-and-white-speckled Sharp Centre, the wonderfully chimerical addition to the Ontario College of Art and Design (OCAD)—the largest and oldest institution of its kind in Canada. Designed by London-based Alsop Architects in a joint venture with Toronto-based Robbie/Young + Wright, the structure is aptly described as a "tabletop," perching as it does on 12 steel legs 85 feet above a low-rise, light-commercial stretch west of the city's central business district, a bland urban context. Although it begs for explanation, Alsop asks that the project not be overanalyzed, and he eschews the temptation to assign theoretical motives to it with a good-natured, notquite-dismissive, "What you see is what you get." In the case of the Sharp Centre, there's a lot to see.

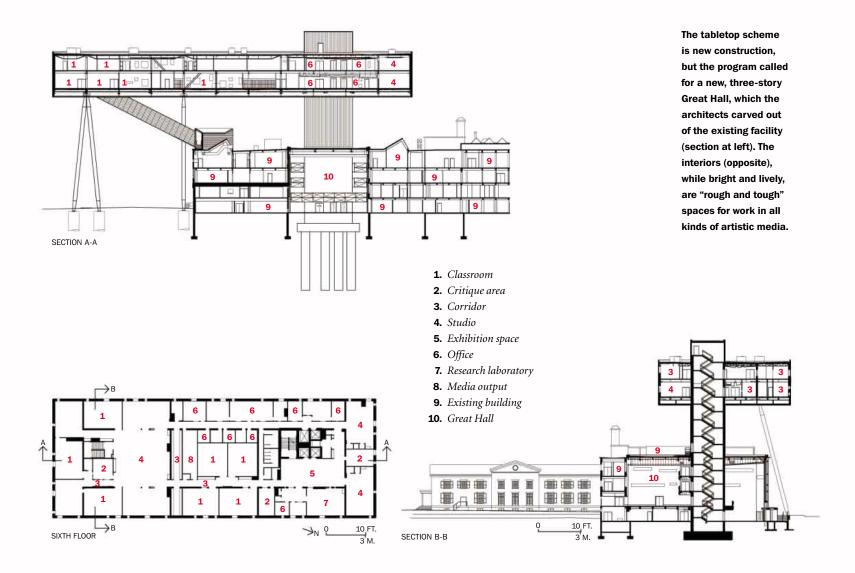
For quite some time, the school lacked quality studio, gallery, and classroom spaces and the funds to rectify the situation. Then a grant from Canada's \$233 million SuperBuild Growth Fund allowed OCAD to mount a capital campaign to raise money to renovate the existing facilities and build the Sharp Centre. The administration and trustees chose a bold strategy, one that would give a prestigious art school the presence it deserves. By selecting provocateur Will Alsop, OCAD got exactly what it bargained for.

Structurally, the 100-by-280-foot box is a system of linked transverse and longitudinal steel trusses. The system is braced horizon-

Project: Sharp Centre at the Ontario College of Art and Design, Toronto Architects: Alsop Architects in a joint venture with Robbie/Young + Wright Engineers: Carruthers & Wallace (structural); MCW (m/e/p)

Consultants: Stephen Pollard (lighting); YWLA (landscape design); Sterling Finlayson (urban design); Shaheen & Peaker (geotechnical consultants)

Contractor: PCL Constructors



tally at the floor levels to provide horizontal rigidity. The tapered steel columns are embedded in caissons that extend 60 feet into bedrock. It's sturdy.

The tabletop is clad in white aluminum pixelated by a random pattern of black squares and rectangles. Deep windows of varying sizes are punched into the envelope at different heights. This design move obscures the overall scale by hiding the floor plates, resulting in a structure

"WHAT YOU SEE IS WHAT YOU GET"-AND IN THE CASE OF THE SHARP CENTRE. THERE'S A LOT TO SEE.

that reads as an objet d'art, hovering above the urban fray on splayed legs. Alsop's designs are inspired by personal responses to human behavior, intuitive rather than rationalized. Deep windows allow students to occupy the sills and daydream, since Alsop believes that creativity is fed by fantasy. The window strategy is also his commentary on "the legacy of functionalism [that] dictates that one must be doing something at all times."

The urban impact of Alsop's efforts, however, is not fantasy but a dream come true for neighborhood residents. The west facade of the center looks down on historic Grange Park. Previously, OCAD parking blocked access to the park from the east, and the Art Gallery of Ontario hems it in on the north. Due to this relative isolation, it has not been much of a destination. Happily, Alsop's airborne scheme creates a gateway

to the park through which light, air, and people will flow in both directions. This is architecture with collateral benefits—a status symbol that belongs to both the school and the community.

The OCAD addition and renovation does its part to enliven the city symbolically. Toronto is a sophisticated, international city that is, in some respects, temporarily down at the heels. Nowhere is this more glaring than in its cultural institutions, many of which have outgrown their facilities and are precariously serviced by antiquated and inadequate infrastructures.

As it did with the Sharp Centre, the Canadian government is coming to the rescue, or at least jump-starting some major fund-raising efforts with SuperBuild monies. Although thinly spread over the next decade, projects planned for Toronto's future will display the talents of Daniel Libeskind, Norman Foster, and native son Frank Gehry, along with locals Kuwabara Payne McKenna Blumberg and Diamond + Schmitt. ■

Sources

Curtain wall: Global Architectural

Metals

Corrugated-aluminum siding:

Flynn Canada

Glazing: Prelco (laminated glazing);

Vanceva (colored film)

Structural steel: Walters


Special surfacing: 3M (perforated

window film)


Interior panels: Decoustics (perforated vinyl acoustical panels)

For more information on this project, go to Projects at

www.architecturalrecord.com.









Jensen & Macy turns an existing warehouse into a glowing lantern, artfully transforming the ordinary at the CCA GRADUATE CENTER

By John A. Loomis

arth, crumpled newspapers, concrete, sticks, and other everyday fare comprised the palette of the materia povera ("poor material") that shaped the open-ended experimentation of socalled arte povera ("poor art") by artists emerging from the politicized urban culture of 1960s Italy. The results were anything but poor.

Many miles and decades away, materia povera was very much the inspiration for Jensen & Macy Architects' recently completed CCA Graduate Center in a postindustrial San Francisco neighborhood on the campus of the California College of the Arts (CCA).

Faced with a burgeoning, multidisciplinary graduate arts program and the financial challenges of a nonprofit institution in a post-dot-com economy, CCA signed a 10-year lease for a dilapidated, single-story, 10,000-squarefoot warehouse on a visually prominent city corner across the street from its main facility. The architects had to carve out daylit studios while providing seismic and ADA-accessibility upgrades—all within the confines of a minimal budget and an aggressive schedule set by a fall term just eight months away. By artfully wrapping the existing frame and interior spaces in inexpensive, common materials, Jensen & Macy achieved a work of architecture rich in subtlety and restraint, satisfying both urban and human scales. The firm also managed to deliver the project on time and on budget, for a jawdropping \$71 per square foot.

The signature move was the skin. The architects covered the existing wood frame at its base in corrugated-cement-board panels, punctuated by occasional openings. Corrugated, twin-wall polycarbonate sheathes the top, producing a nearly continuous, rhythmic texture of vertical ribs. The polycarbonate effectively creates a clerestory band, diffusing sunlight deep into the studio interiors by day and producing a softly glowing beacon at

John A. Loomis, author of Revolution of Forms: Cuba's Forgotten Art Schools (Princeton Architectural Press, 1999), teaches architecture at the University of San Francisco and, as a journalist, writes about architecture and urban issues.



night. Changing with the light, this upper register displays a broad range of qualities, varying from opacity to mirrorlike reflectivity to translucency to luminescence—all from a simple, off-the-rack building material.

Inside, Jensen & Macy added a layer of raw, construction-grade plywood at the base, with the lumber encasing 32 individual studios, each a 10-by-20-foot volume open at the top. Every one of these interiorswithin-the-interior becomes transformed into a highly individualized space according to the needs, interests, and passions of its resident artist—only to morph again when that artist moves on and another comes to occupy the cell. This evolution generates a delightful experiential contradiction, playing the utilitarian repetition of the shells against the spontaneous and ephemeral individuality of the studios within them.

In addition to the studios, the new graduate center includes a student lounge at the rear on the existing, refinished concrete slab, and at the front, a wheelchair-accessible entry ramp, bordered by soccer netting instead

Project: CCA Graduate Center, San Francisco

Architect: Jensen & Macy

Architects—Mark Jensen, Mark Macy, principals; Frank Merritt, project architect; Dean Orr, Chia-Yu Yen,

project team

Engineers: Jeffrey Weber and Associates (structural); Guttmann & Blaevoet (mechanical)

General contractor: Oliver &

Company





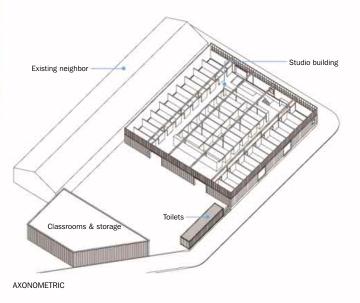


The plywood studios are open at the top, letting in ample sunlight (left and opposite, top). Throughout the interior, finishes remain intentionally raw (bottom left). A prefab restroom unit forms a permanent outhouse (opposite, bottom) for the studios.





- **1.** Critique area/gallery
- 2. Typical studio
- **3.** Restroom container
- 4. Classroom
- **5.** Storage
- **6.** Courtyard





of conventional guardrails—another Jensen & Macy cost-saving innovation.

An open court, somewhat smaller than the graduate center interior, flanks one side of the building, providing flexible outdoor work and clean-up space. Across the courtyard stands another warehouse also converted by Jensen & Macy, which now houses two large classrooms and storage. A steel shipping container, fitted with prefabricated restrooms, encloses the courtyard along its street edge and compensates for the absence of toilet facilities in the studio building, where the existing, indus-

trial-grade concrete slab made new plumbing prohibitively expensive. Creatively and economically devising an out-of-the-box solution, the architects literally furnished "inthe-box" restrooms. By researching the options, they discovered that one plumbing company had recently introduced a "drop-in," black-steel shipping container housing prefabricated restrooms. In the wake of 9/11, the manufacturer had developed this product to supply sites of terrorist acts with quickly installed emergency units. Part of a growing trend, this omi-



nous object at CCA represents a civilian spin-off from homeland security measures. The big, black-steel box actually looks very FBI. And something about its dark irony as a cultural artifact makes it a hit with both students and faculty.

The demise of dot-com largesse has clearly tightened the belts of colleges and universities throughout the Bay Area. And the effect of this on capital improvement investments and building programs all too often translates into a decline in design quality, even at some of the most prestigious institutions. The increasingly frequent impulse to "fire the architect and go design-build" often yields aesthetics worthy of Silicon Valley industrial parks. But here, Jensen & Macy, along with a client committed to architectural excellence, transcended a stringent budget. By carefully selecting and artistically deploying inexpensive materials, the team achieved uncompromised architectural quality. Just as arte povera ennobled the ordinary, the CCA Graduate Center honors the art of its students with its quiet celebration of the everyday.

Sources

Metal siding: AEP Span Storefront windows: Southwest


Polycarbonate panels: ArcoPlus Prefabricated restroom: Kohler Mobile Plumbing Systems

Lighting: Wellmade (fluorescent strip fixtures); RAB (quartz halogen pendant floods)

For more information on this project, go to Projects at www.architecturalrecord.com.

Break Out of the Pack with REFLECTIVITY

In Your Next Building

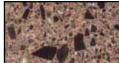




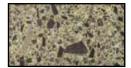
... As Reflective As Marble Or Granite"

-Craig Kellogg **New York Times**











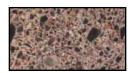




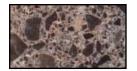







































HOTELS

Sleeping in Style

NEW HIGH-DESIGN HOTELS KEEP OPENING UP HERE AND ABROAD, YET SOME ARCHITECTS STILL CAN'T FIND A PLACE TO STAY. THIS AND OTHER ISSUES WARRANT A CLOSER LOOK.



Chicago, Illinois

Lucien Legrange, AIA, and Yabu Pushelberg have renovated and added onto a 1920s tower for a hotel with high drama and pulsating energy.



Scottsdale, Arizona

Deborah Berke & Partners brings splashes of color, spacious proportions, clean lines, and crisp planes to a desert caravansary.



PHOTOGRAPHY: © ADRIAN WILSON (1); ERIC LAIGNEL (2); LEO TORRI (3)

Milan, Italy

Antonio Citterio and Partners adds dash and a svelte assuredness to an urban enclave attracting people from the world of fashion.

For more information on these projects, go to Projects at www.architecturalrecord.com.

By Suzanne Stephens

f you go by travel publications, it would seem that smartly doneup hotels featuring high-quality architecture litter the landscape. However, if you ask leading architects where they stay when they travel, they will often admit that finding hotels they can check into without leaving their design scruples at the door is still rare, especially in the United States. And generally, such establishments deliberately appeal to an affluent 20- and 30-something set. Architects and architecture aficionados on the far side of 40 may find themselves feeling as though they have arrived at a very stylish sandbox.

Granted, it is not like the 1950s and the '60s, when numbingly banal storage bins built by hotel chains ruled the world, with Morris Lapidus's souped-up Miami Modern offering the only antidote. Nor is today's situation similar to the 1970s, when bed-and-breakfast inns challenged the norm with antique-filled, quaintly renovated Victorian and Federal-style houses. The following decade brought "boutique hotels," such as the comfortably traditional, small-scale ones started by Kimpton Hotel and Restaurant Group in Seattle and San Francisco before spreading nationwide. Actually, ex-night-club entrepreneur Ian Schrager still deserves credit for radically changing the mind-set: He introduced sleek, ultra-Modern boutique hotels in the late '80s and '90s, with Andrée Putman and Philippe Starck's big-idea/tiny-guest-room approach for the design-minded. If interior designers were the force behind the push more than architects themselves, at least there was hope that innovative architects would be consulted at some point, after the public (and the hotel industry) had warmed up to the new look.

By the '90s, the boutique-hotel-with-an-edge boom had spurred new chains (such as Starwood's W hotels) to attempt to siphon off some of the business. And more recently, the established chains have been creating special categories of hotels to slake the growing design thirst: witness Le Meridien's Art + Tech group, which just opened the Le Meridien Minneapolis, with neo-'60s-Modern interiors by the Toronto design firm Yabu Pushelberg. (Besides the projects covered on these pages, this and several others cited here can be found on our Web site, www.architecturalrecord.com.) And the Hard Rock hotel chain has enlisted Yabu Pushelberg to work with architect Lucien Legrange, AIA, in making over a late-1920s Chicago office tower designed by Daniel Burnham's successor office, the Burnham Brothers. The result of the collaboration is an unexpectedly glamorous shades-of-gray, '70s-James-Bond-style Hard Rock Hotel with 381 rooms.

Not surprisingly, most design-oriented hotels in urban areas are

renovations of existing hotels or office buildings; creating new hotels from scratch is expensive and risky. Even in Scottsdale, Arizona, the spare, stylish James Hotel occupies a former '70s hotel. Here, owners Steven Hanson and Danny Errico hired New York architect Deborah Berke to apply a cool and colorful Modern approach to the 200-room, three-story oasis in the desert. And she did so without resorting to the vigas-and-adobe construction.

But the United States still lags behind Europe and Asia in sheer quantity of adventurously designed hotels. Milan, for years a wasteland of hotel architecture, all of a sudden has become the new hot spot of Modernismo, where you can find such accommodations as the Bulgari, a soigné 52-room establishment designed by Milanese architect Antonio Citterio, and the intimate 21-room Gray Hotel, designed by Florentine architect Guido Ciompi. Even the Hyatt chain has opened the luxury, 117-guest-room Park Hyatt Milano, with American-born, Paris-based designer Ed Tuttle in charge of the interiors. A Milanese hotel, the Straf, owes its

striking look to Vincenzo De Cotiis, a Brescia-based architect and interior and fashion designer. Working with slate, concrete, unfinished iron, and different textures of glass, De Cotiis renovated this 64-room hotel in a distinctive raw-sinister mode, where colors in a room range from anthracite to beige. Meanwhile, in Rome, the es.hotel (the name refers in part to the German word for id), designed by architects Jeremy King and Riccardo

MILAN IS NOW A HOT SPOT FOR BOUTIQUE HOTELS WITH MODERNISMO, YET ROME HAS THE ULTRA-MODERN ES.HOTEL.

Roselli, who have a Rome office, has established a toehold for ultra-Modern design in this historic city. Since the 235-room hotel is not in the center of town, but is located in the Esquilino area—which some consider out of the way—it has to provide a sense of destination. The architects





designed it to be elevated on piloti above archaeological ruins that were discovered after the hotel was planned. Curved and folded planes carry visitors through the various floors up to the rooftop, where a bar, restaurant, and fitness center are situated.

In Barcelona's Hotel Omm, renovated by local architect Juli Capella and interior designers Sandra Tarruella and Isabel Lopez, the plan and section for the 59 guest rooms achieve varying spaces internally while giving an unusual surface articulation to the new stone facade. Another hotel, the Vigilius Mountain Resort in Lana, Southern Tyrol, Italy, is smaller than most, with 31 rooms and 8 suites. A spa and hotel, it also attracts a more reclusive clientele, since it can only be reached by cable car. Architect Matteo Thun, of Studio Thun in Milan, created the pristine, wood-framed structures with grass-covered roofs that evoke the era of Aalto and Breuer.

In the small-and-remote category is the distinctive Commune, a

cluster of 11 guest-room cottages plus a clubhouse next to the Great Wall of China, not far from Beijing. Each individual guesthouse is designed by a different Asian architect, including Tokyo-based Kengo Kuma (the Bamboo Wall House) and Shigeru Ban (the Furniture House).

Even more is going on in Brazil, where the 96-guest-room Hotel Unique, designed by Ruy Ohtake, and the 64-room Fasano Hotel, designed by Isay Weinsfeld and Marcio Kogan, are adding to São Paolo's allure.

Yes, there is a boom in architecturally interesting hotels. In fact, there is even an organization that fosters global fascination with this development. The Commune, the Vigilius Mountain Resort, the James Hotel, the Gray Hotel, and the Straf all belong to an association called Design Hotels, formed more than 10 years ago by Claus Sendlinger, of Augsburg, Germany. As president and C.E.O. of the association,



Sendlinger, who has a background in public relations and travel, decided in the early '90s that the hotel industry as a whole was responding too slowly to the changing demographics of the global traveler. The "mass tourists" seeing the sights and willing to stay in uniformly standardized hotels were being replaced by a more sophisticated, educated, and affluent breed "looking for variety and authenticity" in their accommodations, explains Sendlinger. But the hotel industry wasn't paying attention.

Design Hotels claims to have 120 members in its portfolio, with 30 joining it in just the past year. In the early days, Sendlinger and his staff tracked down hotels and asked them to join; now, he says, about 80 percent of members have sought out the association. In return for entrance and annual fees, the hotels receive photographic presentations in stylish directories and are provided with various forms of consultation, including their own graphic design program. "We also recommend architects and interior designers to hotel owners," Sendlinger explains, adding, "We talk to real estate developers about future sites and help them come up with a positioning strategy." Not all hotels can belong: Sendlinger says no to chains, and maintains that Design Hotels is very choosy about the look of a place, down to the arrangement of plants—not to mention the service. Although Sendlinger doesn't send around inspectors, his association keeps tabs on members through customer feedback. "We also like to follow the artistic evolution of the project," he says. "Sometimes new hotel directors come in and make changes, and you end up with a big mess."

As the commitment to high design increases in the hotel industry, there should be extra room for design by architects. But let's hope they will remember that as more and more architects become involved in this building type, comfort is still a prerequisite for the outside world. (This traveler, for example, wants a long and large makeup counter next But the real elephant in the room that no one is acknowledging right now is the graying of the sophisticated traveler who still prefers Modern design in his or her hotel accommodations. It is almost poignant

IT'S POIGNANT TO RUN INTO 50- AND 60-YEAR-OLD AVANT-GARDE ARCHITECTS TRAPPED AMONG THE YOUNG AND HIP.

to run into a 50- or 60-year-old architect with an avant-garde reputation at the Mondrian in Los Angeles or the Mercer in New York. There he or she is trapped amid swarms of the young and hip, with noise reverberating off of every wall, all for the sake of Modern design.

The cruel irony is that architects and the architecturally minded who want to stay in distinctively designed hotels—even for research, if not for pure comfort—must enter a world not necessarily geared to their comfort level. So it is not so surprising to find that a lot of well-known architects of a certain age and income who come to Manhattan stay at the Four Seasons Hotel, the traditional/contemporary, 364-room, limestone-clad structure designed in 1993 by Pei Cobb Freed, with associate architect Frank Williams and Associates. The grandly proportioned hotel is not cutting-edge, nor is it beyond Modern, as the architect-guests may have preferred. But it is luxurious, gracious, and quiet. There is a lesson here about design and demographics. It just hasn't been addressed yet by hoteliers who are hiring architects and interior designers for imaginative and innovative solutions to this everchanging building type.



PHOTOGRAPHY: © ADRIAN WILSON, EXCEPT AS NOTED; SCOTT MCDONALD/HEDRICH BLESSING (THIS PAGE, LEFT); COURTESY LUCIEN LAGRANGE (THIS PAGE, RIGHT)

Hard Rock Hotel Chicago

LUCIEN LAGRANGE PLAYS IT COOL, ADAPTING A CLASSIC 1929 BURNHAM SKYSCRAPER AS A HOTEL, WITH GLITZY INTERIORS BY YABU PUSHELBERG.

By William Weathersby, Jr.

Architect: Lucien Lagrange Architects-Lucien Lagrange, AIA, principal; Tim Hill, AIA, project manager; Chris Oakley, AIA, senior designer; Marcel Eberle, project architect; Sean Daly, Laura Garcia, Madhu Gupta, Manuel Lamboy, Jordan Rogove, project team Owner: Mark IV Realty Group Interior designer: Yabu Pushelberg-George Yabu, Glenn Pushelberg, principal designers; Kevin Storey, project manager; Karl Travis, Marcia McDonald, Andrew Kimber, Catherine Chain, Shane Park, Fabienne Moureaux, project team **Consultants:** *EME* (*m/e/p engineer*); Tylk Gustafson Reckers Wilson Andrews (structural engineer); Wiss, Janney, Elstner and Associates (exterior restoration) General contractor: Pepper Construction Group

Size: 295,000 gross square feet **Cost:** \$106 million (construction) Completion date: April 2004

Sources

Glazing: Oldcastle Glass; Weather-Tite Windows; Kawneer Exterior doors: Ellison Bronze Carpet: Sullivan Source Furniture: Louis Interiors; Cassina; Tendex; Void Interior Furnishing

For more information on this project, go to Projects at www.architecturalrecord.com.



The Hard Rock Hotel has rolled into the Windy City, and it's not the neon-wrapped shrine of music memorabilia you might have expected. With only a discreet logo affixed to its North Michigan Avenue facade to announce its presence, the 381-guest-room hotel is the new headliner of the landmark 1929 Carbide and Carbon Building, which has been deftly restored, adapted, and expanded by Chicago's Lucien Lagrange Architects. Although interiors by Yabu Pushelberg do serve up some expected flash—with mirrored walls, portraits of rock icons silkscreened onto metal panels, and a modicum of vitrines showcasing the costumes and musical instruments of stars like B.B. King and Sting-it's a more refined look for the chain. Classic rock has replaced theme-



park pop on the playlist. Indeed, the Chicago property marks a departure for the Hard Rock Hotel brand, reenvisioned as a joint venture between the Rank Group—the parent company—and Sol Meliá Hotels & Resorts, an international chain.

While older Hard Rocks in resort locations such as Orlando and Las Vegas are targeted toward young vacationers and feature over-thetop architectural follies like oversize electric guitars jutting from the rooftops, this urban address in the heart of Chicago is geared more toward the business traveler, with 11 function and meeting spaces plus a 3,000-square-foot ballroom. And rather than present another franchise of the Hard Rock Café, the hotel this month unveils its final stage, the upscale China Grill.

After its exterior restoration plus the addition of a sleek fourstory annex, the Chicago Hard Rock is the architectural equivalent of Mick Jagger in a bespoke suit. Originally designed by the Burnham Brothers (helmed by Hubert and Daniel, Jr., the sons of legendary architect Daniel Burnham) as a corporate headquarters for the originator of the Eveready battery, the Carbon and Carbide Building shines again as a notable Chicago landmark. Considered the younger Burnhams' finest work, the Art Deco-influenced, 40-story building now shows off its dark green terracotta tower embellished with gold leaf rising above a base of black marble and bronze trim.

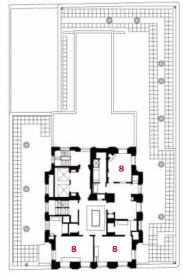
The 1929 terra-cotta facade (opposite, left) and brass-and-marble elevator lobby (near right) were restored. A new four-story addition (opposite, right) accommodates the China Grill, ballrooms, and meeting spaces. The lobby (below) and corridors (far right) offer a glamorous edge with mirrored surfaces and slick, Modern furniture.







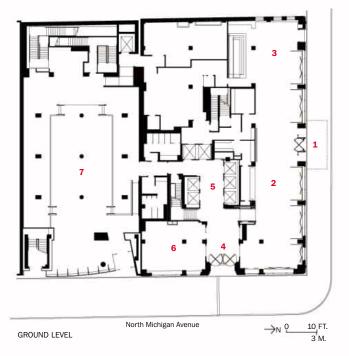
- **1.** Main entrance
- 2. Guest reception
- **3.** Bar
- 4. North Michigan Avenue entrance
- **5.** *Historic elevator lobby*
- 6. Retail
- 7. Restaurant
- 8. Guest room




TYPICAL TOWER LEVEL



TYPICAL GUESTROOM LEVEL





The skyscraper had been a rental-tenant office building when in the mid-1990s the owner decided to convert it to a hotel. Its grand exterior details had been covered by grime over the years to the point that its green luster had faded to black, and original interior plasterwork was damaged. Some spaces had been carved into smaller offices and street-level stores. A challenge to contemporary hotel infrastructure, the poured-in-place concrete floor plates were a mere 2.5 inches thick. "For this building to work as a hotel, we needed to build a fourstory addition with higher ceilings to accommodate a ballroom, conference areas, and dining spaces," says project architect Marcel Eberle.

Solution

Rather than slavishly mimic the Burnham edifice, Lagrange's new addition is a jewel box that combines a structurally glazed curtain wall and zinc detailing framed by black granite walls that evoke the

original building's marble base. Above the restaurant sits a doubleheight ballroom with a cutout window overlooking diners below and Michigan Avenue beyond. The original elevator lobby has been restored, while a new marquee on South Water Street is inspired by original Burnham details. Typical floors were fitted out with 17 guest rooms. As required by the building's landmark status, hallways on two floors were restored to a 1920s-era look with marble wainscotting and faux transoms above doors.

Commentary

Brought in 11 months before the opening, Yabu Pushelberg opted for a sexy, 1970s-retro style with shiny surfaces and receding perspectives. With mod leather and chrome furniture and a charcoalheavy palette, the interiors strike a tinnier note than the Jazz Age facade. Still, this Burnham landmark has been burnished in a fashion befitting its classic status.

The Base Bar (opposite and below), tucked off the lobby (near right), plays with perspective by collaging mirror and metal along the ceiling and walls. Carpets with an undulating pattern and leather and chrome furnishings evoke 1970s rock-androll glamour, "almost a Playboy Club vibe," says Glenn Pushelberg. Guest rooms (far right) feature zebrawood millwork, tinted mirrors, and faux-fur throws.







PHOTOGRAPHY: © ERIC LAIGNEL

James Hotel Scottsdale, Arizona

DEBORAH BERKE & PARTNERS ARCHITECTS DRENCHES A DESERT HOT SPOT IN COLOR MIXED WITH MODERNISM.

By Ingrid Whitehead

Architect: Deborah Berke & Partners Architects—Deborah Berke, AIA, principal in charge; Stephen Brockman, project manager; Jenn Duhamel, Shirley Leong, Terrence Schroeder, project team

Architect of record: DLR Group Client: James Hotels

Engineers: Paul Koehler Consulting Engineers (structural); Professional Consulting Engineers (mechanical/electrical)

Consultants: Ten Eyck Landscape Architects (landscape); Renfro Design

Group (lighting) General contractor: Howard S.

Wright Construction

Size: 136,000 square feet

Cost: Withheld

Completion date: January 2004

Sources

Curtain wall/glazing/aluminum lobby doors: Binswanger Glass Acoustical ceilings: Decoustics Resilient flooring: Kamway Reception chairs/table/sofa: DBPA Reception desk/shelves: Ace Styline Restaurant chairs: Janus et Cie Banquet pods: DBPA

Barstools: Design Within Reach;

Guilietta

Lighting: David Weeks for Ralph Pucci (chandelier); Rico Espinet for Robert Abbey (bedside, table lamps); Hallmark Lighting (floor, desk lamps)

For more information on this project, go to Projects at www.architecturalrecord.com.

Famous for its luxurious resorts and spas, abundant golf courses, and upwards of 330 days of blazing sunshine per year, Scottsdale, Arizona, a suburb of Phoenix, is an oasis in the heart of the Sonoran Desert. Yet New York restaurateur Steve Hanson and Equinox Gym founder Danny Errico saw the city, with resort hotel rooms priced at an average of \$300-\$400 per night, as a place that needed a more moderately priced boutique hotel, not to mention something other than adobe and cacti. "There was this gigantic void in Scottsdale," says Hanson, who is president of the B.R. Guest restaurant group, which owns the W Hotel's Blue Fin. as well as Fiamma Osteria and Ruby Foo's, among others, in New York, and Fiamma Trattoria in Las Vegas. Hanson and Errico brought in New York firm Deborah Berke & Partners Architects to design Scottsdale's James Hotel, the first of a planned chain around the country.

Program

"They're young, contemporary travelers who don't distinguish between business and pleasure trips," says Deborah Berke, AIA, of the hotel customers she set out to please. "They're moving up the ladder," adds Hanson, "but they understand value as well as style." With that customer in mind, Hanson found a 1970s-era hotel on a 7-acre site adjacent to Scottsdale's historic Old Town. The building was partially gutted and



totally renovated to produce 200 rooms; 10,000 square feet of flexible event space; a 350-seat Fiamma Trattoria restaurant (Hanson brought in his Fiamma executive chef Michael White); a 2,700-square-foot, stateof-the-art fitness center; as well as a bar and two pools.

Solution

"The existing structure was a real hybrid," says project architect Steven Brockman. "There was concrete, steel, and even some wood framing." The architects kept much of what was there, but, as Brockman says, "We worked with light, color, water, and landscape to add luxury where there wasn't any before." Even the porte cochere (in photo above) had previously existed, but the architects added dramatic lighting to give the guests a grand entrance.

With the existing buildings forming a campus, Berke kept the envelopes of the 325-square-foot rooms in five 3-story buildings. These are accessible to each other and the building containing all public spaces by outdoor corridors, maintaining the campus feel and blurring the boundaries between indoors and out.

Room renovations created an ambience of clutter-free luxury, evidenced by 42-inch plasma screen TVs, a 15-foot work space with shelves against one wall, and custom-made platform beds.

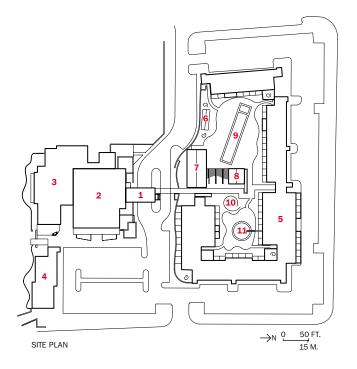
Berke, known for sparse, white, Minimalist design, played against type with the interiors. "We went for color," she says, "intense color."

Luis Barragan-inspired purple and fuchsia paint sets off the restaurant's outdoor fireplace, while over-the-top Sheetrock columns in red line the double-height lobby. A white wall at the lobby's end projects James Cagney and James Dean movies around the clock: a not-soA Barragan-inspired fountain pours into the outdoor pool (right), which has the word "play" inscribed in tile at the bottom. Berke fashioned the poolside slatted-teak cabanas draped in muslin (far right and below), where at night guests can treat themselves to private, moonlit massages.

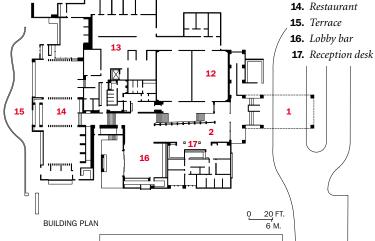








- **1.** Porte cochere
- 2. Main building/lobby
- **3.** Dining area
- **4.** Executive wing
- **5.** Guest-room buildings
- **6.** Massage pavilion
- **7.** Fitness building
- 8. Pool bar
- 9. Large pool
- 10. Yoga circle
- 11. Small pool
- 12. Ballroom 13. Kitchen





Berke designed the furniture in the restaurant (left) and bar (below) with 1950s bold patterns and loud colors. The David Weeks-designed chandeliers provide subtle lighting in the restaurant, although most of the lighting comes from multiple, hidden sources. In the bar, a vertical neon tube is concealed by each "fin," resulting in a wall glowing with ambient light.

subtle reference to the hotel's name. ("It's also named after James the butler," says Hanson.)

Commentary

With rooms from \$100 to \$285, depending on the season, the James is an affordable retreat. Still, if you just want to stop by for a quiet drink, make sure you're on the guest list, as New York's infamous "velvet rope" seems to have been imported along with the owner and architect. Celebrities such as Paris Hilton and Mike Tyson have been spotted, and much of the crowd seems less black-clad New York stylish than surgically and chemically enhanced Barbie and Ken. The bar and restaurant are packed every night, though, and with the success of the Scottsdale James, owners Hanson and Errico are ready to start the hunt for their next sites, planned for Chicago, Los Angeles, and Miami's South Beach. According to Hanson, the budget will stay slim, and the owners plan to find slightly undesirable existing buildings to renovate, rather than build from the ground up.


The general feel of the hotels as well as the room templates are set for the next installments, but the public spaces will change according to site and location. "And we won't go for such intense color next time," says Hanson. "That worked well for Scottsdale, but we'll definitely tone it down for the next James." ■



Rooms lack clutter but stay functional, with a 15-foot desk extending along one wall (right). A luminous corridor leads from the lobby to the restaurant (far right). A line of bright-red columns (below) demarcates the lobby, providing a backdrop to the crisply rectilinear Berke-designed lounge chairs, upholstered in faux suede. The reception area is defined by a lowered soffit and sculptural columns.







PHOTOGRAPHY: © LEO TORR

Bulgari Hotel Milan

ANTONIO CITTERIO AND PARTNERS LAYS ON LUXURIOUS MATERIALS IN THE DEBUT BOUTIQUE HOTEL BACKED BY A FAMED ITALIAN JEWELER.

By William Weathersby, Jr.

Architect, interior designer:

Antonio Citterio and Partners-Antonio Citterio, Patricia Viel, principals; Flaviano Capriotti, Ella Dinoi, Lavinia Sciacchitano, Thore Schaier, Tilman Schmidt, Francesca Simen, Diego Di Paola, Carmine d'Amore, project team

Architect of record: Ruggero Ercoli Client: Bulgari Group Consultants: Angelo Ferraresi (engineer); Sophie Agata Ambroise (landscape design); Metis Lighting

General contractor: Pace 80

(lighting design)

Size: 75,000 square feet Cost: Withheld

Completion date: April 2004

Sources

Masonry: Colora Stone: Rigo Marmi Wood: Corbetta Glazing: St. Gobain

Doors: Astec: Brevetti Sisti: B&B Italia Contract; Lualdi Porte Acoustical ceilings, custom

millwork, paneling, furniture: B&B Italia Contract

Wall covering: Braendli Mosaic tile: Trend

Plumbing fixtures: Sanitec Group;

Inda; Hansgrohe; Fusital

For more information on this project, go to Projects at www.architecturalrecord.com.

Just off Milan's chic shopping boulevard Via Montenapoleone on a quiet street behind La Scala, the Bulgari Hotel, designed by Antonio Citterio and Partners, is an oasis of calm in the fashion capital. Adapted from a former convent that incorporates a building dating to the 18th century, the 58-room hotel surrounds a lush garden whose framework was plotted in the 1300s. The hotel still retains the feeling of a cloister, albeit a sybaritic one. A spa lap pool is lined with gold mosaic tile, while public areas are wrapped in exotic materials such as African marble, Turkish stone, and Burmese teak. Yet with the lavish surfaces counterpoised by the architect's rigorous rectilinear geometry, the effect seems almost restrained.

"I wanted to play with typical perceptions of luxury and quality," says principal architect Antonio Citterio. "Some high-end international hotels can seem vulgar, with too much overscaled furniture and overly ornate finery to signify opulence. With Bulgari, we explore the richness of every natural material, and let each speak for itself."

Program

Bulgari joins other top Italian fashion brands, including Armani, Krizia, Versace, and Ferragamo, who have recently spun-off hotels. And the jeweler is jumping in on a grand scale. Parent company Bulgari Group has teamed with the Ritz-



Carlton Hotel Company, which will manage its properties, and plans to launch six additional hotels internationally by 2008.

In Citterio, the client has enlisted a high-profile star of Italian design, known for his integrated approach to architecture, interiors, and furnishings. Among other projects, the architect has designed interiors for De Beers LV, B&B Italia [RECORD, March 2003, page 209], Valentino, and Cerruti. His awardwinning product designs encompass furniture, lighting, plumbing, and


cutlery. The Bulgari in Milan takes advantage of Citterio's wide-roving design eye; the architect selected or designed everything, down to spa sponges and custom coat hangers.

Situated on the Via Gabba, the hotel presents a new abstract, Modernist facade in juxtaposition to the street's Art Deco apartment buildings. The facade, which Citterio calls a "blank field," is pierced by tall, oak-framed windows lined with black granite eaves, and is intended to express

The white marble facade is punctuated by a cantilevered bronze canopy and oak window frames with black granite eaves (opposite). The hotel encompasses an 18th-century structure and surrounds a garden (right and far right) bordered by teak decking. The lobby is wrapped in black marble (below).













Citterio designed or selected all the furniture and accessories in the guest rooms (above), down to bath sponges and custom coat hangers. A freestanding travertine tub is separated from the sleeping quarters by a gold-mesh screen (above and left). A restroom is distinguished by a black marble lavatory designed by the architect (bottom left).

"refinement and lightness in contrast with the massive neighboring stone buildings," he says.

As guests approach the hotel, its garden can be glimpsed through a wall of shrubbery. The 18th-century section of the facade has been restored, its blocky cornice echoed by the adjacent march of new windows. A cantilevered bronze canopy balances the composition.

In the lobby, coffee-colored walls of veined teak complement a fireplace and floors clad in black Zimbabwe marble. Low-slung contemporary furniture is upholstered in black leather or natural cotton. Tall, narrow windows overlook the entry court as well as the garden.

The Bulgari restaurant features a lenticular ceiling suspended over a bronze bar. A large oval balcony of black resin overlooks four landscaped terraces, which serve as extensions of the interior space. Teak decking provides a visual connection to interior paneling.

Guest-room corridors are sheathed in graphite-dyed oak and fabric-upholstered walls. Doors to guest rooms, which Citterio likens to the portals of jewelry vaults, are almost a foot thick to provide acoustic privacy. In each room, bleached oak surfaces are combined with bronze detailing and natural cotton upholstery. Freestanding black-granite or travertine tubs are separated from sleeping chambers by screens of gold mesh.

Commentary

Designed by Sophie Agata
Ambroise, the garden itself is a gem.
Evergreens climb a helix-shaped
pergola, and pathways are bordered
by roses and box-tree topiaries. A
meditation "room" has a hedge of
red beech surrounding a parterre
of lilies of the valley: Urban luxe is
translated into botanical lushness.

With all furniture and accessories designed by the architect, it might as well be called the Hotel Citterio. Many products—from linear chrome lamps to bathroom faucets—are familiar from design catalogs. It is perhaps a fitting collection: Since Citterio lives just 300 feet away, he calls the Bulgari his "home away from home."







6.0 Professional

packaging may vary from retail version.

Dell Precision™ workstations with Adobe® Acrobat® 6.0 Professional software – you couldn't have designed it better yourself.

Featuring high-performance processors, certified OpenGL graphics, and up to 16GB of memory, Dell Precision workstations are capable of handling most complex engineering software and documents. But it gets even better when you add the latest Adobe® Acrobat® 6.0 Professional, with features to help streamline your document exchange, review and mark-up, as well as get your projects to market fast. Best of all, Dell Precision™ workstations are ISV-certified to run industry-leading CAD applications and backed by dedicated 24x7 service and support. No wonder it's the number one selling workstation in the nation.* Dell Precision™ workstations with Adobe® Acrobat® 6.0 Professional software – the engineering package that was engineered for professionals like you.

*Based on Q1 '04 IDC Workstation Tracker results March 2004.

NEW DELL PRECISION " 370 WORKSTATION

Maximum Performance, Single Processor Workstation

- Intel® Pentium® 4 Processor 530 with HT Technology (3.0GHz, 1MB L2 Cache, 800MHz FSB)
- Microsoft® Windows® XP Professional
- Adobe® Acrobat® 6.0 Professional
- FREE Upgrade to 1GB DDR2 SDRAM for the price of 512MB Dual-Channel DDR2 SDRAM⁴⁵
- 80GB SATA (7200 RPM) Hard Drive; 48x CD Burner
- FREE Graphics Card Upgrade to 128MB ATI FireGL™ V3100 PCI Express™ x16 Graphics Card for the price of 64MB NVIDIA® PCI Express™ x16 Graphics Quadro NVS 280
- 3-Yr Next Business Day On-Site Service³; System Not Pictured

Monitor Not Included Lease as low as \$45/mo. (48 pmts*) E-VALUE Code: 01123-S40816a

- 12x DVD+RW/+R⁵¹ add \$190
- 3-Yr Same Day (5X10) On-Site Service; add \$199
- 19" Dell" UltraSharp" 1901FP Flat Panel Display, add \$699

NEW DELL PRECISION 670 WORKSTATION

Maximum Scalability, Dual Processor Capable Workstation

- Intel® Xeon™ Processor (3.0GHz, 1MB L3 Cache, 800MHz FSB)
- Microsoft® Windows® XP Professional
- Adobe® Acrobat® 6.0 Professional
- FREE Upgrade to 1GB DDR2 SDRAM for the price of 512MB Dual-Channel DDR2 SDRAM45
- 80GB SATA (7200 RPM) Hard Drive; 48x CD Burner/DVD Combo Drive
- FREE Graphics Card Upgrade to 128MB ATI FireGL™ V3100 PCI Express™ x16 Graphics Card for the price of 64MB NVIDIA® PCI Express™ x16 Graphics Quadro NVS 280
- 3-Yr Next Business Day On-Site Service³; System Not Pictured

Monitor Not Included
Lease as low as \$72/mo. (48 pmts*)
E-VALUE Code: 01123-\$40826a

- 20" Dell" UltraSharp™ 2001FP Digital Flat Panel Display, add \$989
- 2nd Intel® Xeon™ Processor (3.0GHz, 1MB Cache, 800MHz FSB), add \$1199

Combined offers valid 8/05/04 - 9/01/04.

Working more efficiently. Easy as





Click www.dell.com/smb/adobeoffer Call 1-888-895-3476

Call: M-F 7a-8b Sat 8a-5p, CT
Pricing, specifications, availability and terms of offer may change without notice. Taxes, fees and shipping charges extra, and vary and not subject to discounts. U.S. Dell Small Business new purchases only. In case of customers leasing under these promotions, please note that items leased will be subject to applicable end-of-lease options or requirements. Dell cannot be held responsible for pricing or other errors, and reserves the right to sancel orders arising from sinch errors. "Service may be provided by third-parry, Technician will be depatched, if necessary, following plane-absed troubleshooting, Subject to parts availability, geograpical restrictions and terms of service contract. Service contract. Service contract. Service contract. Service contract. Service contract contract and plane to Dell. "Monthly payment based on 48-month Fair Market Value ("FMV") Quickleases and does not include taxes, fees and shipping charges. Your monthly payment may vary, depending on your creditworthiness. Quicklease arranged by Dell Financial Services LP. ("DFS"), an independent entity, to qualified Small Business customers. Minimum transaction size of \$500 required. At the end of the FMV Quicklease, you care purchase the equipment for the then FMV, renew the lease or return the equipment to DFS. Please contact you DFS representative for further details. All terms subject to celar approval and availability, and are subject to charge without notice. "Maximum free memory 512Bs." "DVJ-HRW and DVD-HRW+HD rives: Discs burned with this drive may not be compatible with some existing drives and players; using DVJ-HR media provides maximum compatibility. Dell, the stylized E logo, E-Value, and Dell Precision are trademarks of Dell inc. Intel, Intel Centrino, Intel Xeon and Pentium are trademarks of Adobe Systems Incorporated in the United States and/or other countries. @2004 Dell Inc. All rights reserved.





Ceramic tile that mimics steel, lewel-like plastic laminates, light-transmitting concrete, embossed metal shingles and pre-finished wallboard.

Tomorrow's palette is as vast as the vision-

INSIDE

154 Color & Texture

179 Product Poviow



PRESENTED BY

BENJAMIN MOORE

JOEL BERMAN GLASS STUDIOS LTD

CENTRIA

L. M. SCOFIELD

LATICRETE

LONSEA

OWENS CORNING CULTURED STONE

OWENS CORNING BERKSHIRE SHINGLES

PORTOBELLO

PPG GLASS

PPG PAIN

SHERWIN-WILLIAMS

STO CORP.

High tech materials in new combinations have turned retail into theater, pediatric healthcare into a playground, and the home...into whatever you can imagine.



How does it look? How does it feel? How does it happen?

Designers are using new technology and chemistry to unlock nature's design secrets.

Hotel Side, Hamburg. Jan Störmer Architekten. Courtesy Sto Corp.

CONTINUING EDUCATION

Use the learning objectives below to focus your study as you read **Color & Texture**.

To earn one AIA/CES Learning Unit, including

one hour of health safety welfare credit, answer the questions on page 170, then follow the reporting instructions on page 246 or go to the Continuing Education section on archrecord.construction.com and follow the reporting instructions.

LEARNING OBJECTIVES

After reading this article, you should be able to:

- · Have a better sense of the trends in color and textures in design.
- Know the materials that can be used to achieve desired color and texture.
- · See the trends in color and texture in various project types.

Walk outside. Look around you. Now, look again.

Ask yourself, again, as you did when you were a child, "Why is the sky blue?" What until now we have taken for granted in nature may hold tomorrow's design secrets.

Already, we have captured the changing hues of the earth's oceans and turned them into glass. We have taken the same, fragile glass, suspended it in air, and walked upon it. We can turn lifeless concrete into a shimmering pool; a convention-center-size ceiling into a changing, afternoon sky; colorless clay into breathtaking kaleidoscopes of color. Soon, we'll be transmitting light through concrete block walls.

Secrets of nature are being revealed and utilized in unimaginable ways.

Architecture has long been influenced by science, but, perhaps never so overwhelmingly. Tomorrow's themes of color and texture will be not so much a matter of matching paint chips as creating entirely new combinations of materials, textures and colors—to create

dazzling visual displays that both delight and give flight to imagination.

Nowhere are the technologies of color and texture so evident as in the retail marketplace.

Prada commissioned 2001 Pritzker Architecture Prize winners Jacques Herzog and Pierre de Meuron and Rem Koolhaas' OMA to transform the retail experience into something like the milk bar in Stanley Kubrick's "A Clockwork Orange" in separate projects in the U.S., Japan and Italy.

"Prada Aoyama...sets out to redefine the traditional distinction between glass curtain wall, structure and façade, in the process eliminating the traditional differentiation between architecture, shop window and display. Everything is a display; everything is architecture. In fact, everything is a spectacle," says Studio International's Kwah Meng Ching.

Before Prada, Herzog and de Meuron employed printed, translucent walls to filter light to a factory and storage building in Mulhouse, France; employed twisted copper strips in an exterior cladding system to admit daylight to a railway utility building in their hometown of Basel, Switzerland; and at a library for the Technical University in

Eberswalde, Germany, created a mind-bending visual, using 17 horizontal bands of iconographic images silkscreen-printed on glass and concrete.

Prada commissioned 2001 Pritzker Architecture Prize winners Jacques Herzog and Pierre de Meuron and Rem Koolhaas' OMA to transform the retail experience into something like the milk bar in Stanley Kubrick's "A Clockwork Orange" in separate projects in the U.S., Japan and Italy.

Los Angeles architect Giorgio Borruso similarly turned retail architecture upside down with West Coast projects for boutique retailer Miss Sixty and Italian clothier Fornarina.

What is successful in retail, U.S. designers generally agree, eventually makes its way into other markets, first into corporate and hospitality, eventually into institutional projects. At least portions of what Borruso is doing today at Fornarina, they say, will creep into U.S. General Services Administration RFPs 10 years down the road.



Polished porcelain tile. Courtesy Portobello.

"In terms of surfaces in general, whether we are talking color, texture, light transmittance—whatever characteristics, we are becoming much more interested in the complexity in surfaces, not just in the aesthetics, but in the structure," says Elva Rubio, who heads the Chicago design studio for San Francisco-based Gensler.

"For quite a while," says Rubio, "say, from the emergence of the post-modernist era through the end of the 20th century, we were interested in surface color and texture only in a superficial way. Now," she says, "everybody is thinking more deeply about the 'structure' of color. You can see it in retail; you can see it in architecture; you can see it in industrial design."

In their search for new visual imagery, today's designers have at their disposal an array of new products, a huge new palette of engineered colors and an almost incessant stream of new technology.

James Carpenter, whose "Lens Ceiling" at the Richard Meier-designed Phoenix federal courthouse was a 2003 Benedictus Award winner, says that the primary focus of his design is always "the exploration of the natural phenomenon of light in transmission, reflection and refraction as they influence architecture."

...we are talking color, texture, light transmittance—whatever characteristics, we are becoming much more interested in the complexity in surfaces...

Carpenter's inspiration for Phoenix, where his suspended lens forms the ceiling of the Special Proceedings Courtroom: a bubble of air resting gently on a surface of water. "The structure is so strong that people can walk on it to clean it," remarks a Benedictus juror; "an engineering and artistic marvel," says another.

Rubio says Gensler collaborates, in box-lunch sessions, with researchers in a variety of unusual disciplines in pursuit of out-of-the-box answers to seemingly elemental design problems, asking questions like, "What makes the sky blue?"

The answer, of course, is that things in nature are sometimes not what they seem, that the color of the sky is a result of refraction, not pigmentation, and that color can be a deceptive element.

In Chicago, trying to understand how they might "magnify" light to illuminate a cavernous public space, Gensler designers called in scientists to share results of studies of a Costa Rican butterfly.

"Pilots say they can see from the air the flash of the wings of the bright, blue Violet Morpho when it opens its wings in the jungle below," Rubio says.

When light strikes the butterfly's wings, researchers have discovered the light is somehow magnified, a trick of evolution, an iridescent "deceit" in the mating ritual of the Morpho. Gensler hoped to figure out how it might similarly "magnify" light to illuminate with fewer lumens.

The firm's exploration of design opportunities led it to discussions with Jay Harman, a former naturalist with the Australian Department of Fisheries and Wildlife, now CEO of an industrial design firm that calls itself PAX Scientific.

Harman logged thousands of hours studying the flow patterns of ocean and air currents, came to conclusions about the effectiveness of natural flow systems and from them is developing revolutionary designs for fans, turbines and pumps.

"Nature knows how to move fluids," says Harman. "Now PAX knows what nature knows."

Now Gensler knows what PAX knows, at least in part.

Their forecast for 2005?

This is what Andrea Piontek, senior color stylist for PPG Industries' paint division and a CMG member, has to say:

There won't be a huge directional change in color, but more of a value change. Values will move lighter, as colors will become washed with gray. Colors continue to cool down, while neutrals are influenced with yellow, to become complex. Reds are softened and neutralized, the greener blues are shifting to green, and blues influenced by the spa experience rejuvenate the palette to reflect comfort and security. In addition, soft fresh yellows infuse the palette to signify a positive outlook on the future.

So, there you have it...

The predominant residential color schemes in the coming year? Piontek says "Harvest Gold" is back in vogue:


Contrast will gain importance for color schemes, such as deep royal blue combined with spice make their spirits soar, and take inspiration from the cues of

nature. The monochromatic combinations that were safe in the past are retreating to make room for the contrasting combinations of color.

Neutrals will grow in popularity, as the term neutral continues to envelop more and more colors. In the past, neutrals were considered colors lacking color. That couldn't be further from the description today, as colors that are infused with gray move to the neutral category and are used in combination with a variable myriad of color.

There is a hot new color every month, since the cycles of color are shortening. Colors that were popular two to three years ago are making their way back to the market. The color that was known as "Harvest Gold" in the '70s is back again for the second time in five years, but it isn't the muddy color of the '50s '60s and '70s, but a clean vibrant color. Gold is a great accent color, like jewelry in a room; all colors look good with gold.





Providing you the opportunity to explore color and texture. Let your imagination lead you to your destination: Sto.




Sto is the innovative world leader in an exceptionally wide range of versatile cladding, coating and restoration systems, including hard coat stucco and architectural coatings.



In addition to the industry's best products, Sto offers **Sto Studio**, a service for color renderings and architectural treatments.

For over 25 years, **Sto Studio** has been a successful compliment to architects and design professionals, exploring real color and texture solutions for both new build and retrofit projects.

To find out about how **Sto Studio** can help with your projects, please contact us by calling 800-221-2397 or drop an eMail to stostudio@stocorp.com



3800 Camp Creek Parkway Building 1400, Suite 120 Atlanta, Georgia 30331 Tel: 404-346-3666

Toll Free: 800-221-2397 Fax: 404-346-3119

www.stocorp.com



CIRCLE 60 ON READER SERVICE CARD OR GO TO WWW.LEADNET.COM/PUBS/MHAR.HTML



The impact of color

Researchers have understood since early in the 20th century that color can have a significant impact on behavior. Fast food restaurants now know that red and orange increase appetites. Casinos understand that the same colors have the effect of making people gamble with greater abandon. A Washington State University study concludes that people can tolerate more pain, recover more quickly from surgery and use fewer drugs when they are surrounded by green.



QuadPlex in Frankfurt/Main. Architect: Marcel Kaschub. Courtesy Sto Corp.

Our color choices also are influenced by climate. Northern homeowners overwhelmingly choose medium-to-dark color schemes with dark woods because they feel "warmer." Southern homeowners strongly prefer pastel color schemes with light woods to achieve the opposite effect.

In forecasting what they believe will be tomorrow's sought-after colors, members of organizations like the Alexandria, Va.-based, 1,500-member Color Marketing Group (CMG) rely on world events, economic indicators, demographic change, and perceptions of pressure in the workplace.

"We are watching a merger of technological and human influences in both color and textures," says Doty Horn, director of color and design for Benjamin Moore & Co. "We are also seeing a lot of residential influence in the areas of offices and health care."

Paint manufacturers, like those in almost every other area of construction, have grown increasingly responsive to the demand for "green" building projects. Last year, Benjamin Moore obtained both GreenGuard and Greenseal certification for its line of low-emitting interior paints. This interior line of products, which consist of a primer and three finish coats, are "green" because they emit virtually zero VOCs and low odor. The company has successfully removed solvents that are responsible for the odor of traditional paint. Both oil-based and conventional latex paints are solvent-based.

Benjamin Moore has successfully removed all solvents that are responsible for the odor of traditional paint, as well as contributing to placing harmful VOCs into the environment. The products are high in hiding, odorless during application, rapid-drying, and clean up easy with water. They are also VOC compliant, and allow for a quick return to service/occupancy.

The products are available in three finishes: flat, eggshell and semi-gloss. Each finish comes in a pure white has a high light reflectance value (LRV) of 90. Tinting bases in each finish will produce an additional 1,100 custom shades, giving clients a wide choice of colors.

Among the new tools to make color choices easier are "personal color viewers," available online, which enable users to see their room and click through thousands of different color choices and combinations to see the effect prior to purchase.

Color samples allow you to "try on" a color before committing to the time and expense of painting an entire room. Interior designers and professional painters do a "brush out" when deciding on color when deciding between several shades of a particular color, or to see how a color is influenced by lighting.

Ask William "Billy" Rosbottom about architects and color and he quickly cites Terence Riley, a partner in Keenen/Riley Architects, New York, and Curator of Architecture and Design at the Museum of Modern Art.

Prosperity manifests itself in richer, textured designs with greater depth and complexity...

"Architects are afraid of color for a couple of reasons," Riley contends. "The first is our fairly well-justified fear of fashion. Who wants a building that turns out to be like an avocado refrigerator, the equivalent of permanent bell-bottoms. The second reason is the unjustified belief that color is not critical. Not enough architects approach color in an intellectual way; we are trained that the ideas are in the lines."

Rosbottom, a former interior designer for a Los Angeles environmental design firm, today manages Sto Studio Atlanta, one of 25 Sto studios worldwide. Sto manufactures a broad range of both organic and inorganic silicate and synthetic



LOOKS ARE STILL EVERYTHING.

The goal for Salt Lake City's new main library building was to reflect and engage the city's imagination and aspirations. Achieving this required a sweeping and sunlit design, a desire to embrace the view of the nearby Wasatch Mountains, and a call to a member of the PPG Certified FabricatorSM Program.

Bringing this level of open, compelling design to a public library also brings an elevated concern for UV protection and heating costs - all of which can complicate an already tight schedule. But by specifying Solarban® 60 solar control low-E glass through a PPG Certified FabricatorsM, you get the right glass from a qualified, local supplier - delivered at the right time.

Specifically engineered to look like clear, uncoated glass while controlling solar heat gain and minimizing energy costs, Solarban 60 glass - used on its own or with spectrally selective tinted glasses - is an ideal choice whenever you need glass that looks great - and performs even better. Call the PPG Solutions Hotline today for a sample or the name of a PPG Certified FabricatorSM near you: 800-377-5267.



Glass Technology
Since 1883

www.ppgglazing.com



CIRCLE 62 ON READER SERVICE CARD OR GO TO WWW.LEADNET.COM/PUBS/MHAR.HTML



plasters and admixtures including a marble powder suitable for polished finishes from satin to high-gloss.

Rosbottom believes that color, too often, is discounted by design professionals

"Architects," he says, "very often, have so much on their plates—code decisions, leaking windows, difficult roof membrane systems and HVAC decisions that are critical to the performance of their building—that they can't focus on something so integral as color. Color is too often seen as peripheral," Rosbottom insists.



As the durability and cost-effectiveness of concrete make it increasingly popular for interior floors, architects are looking for ways to upgrade its appearance. Chemically reactive stains can be used to color newly cured concrete or to rehabilitate and update existing slabs. Courtesy L. M. Scofield.

Prosperity manifests itself in richer, textured designs with greater depth and complexity, Rosbottom contends. But even in austerity, customizeable, textured finishes can provide elegant solutions.

St. Paul's Walker Art Center was in the midst of a fund drive for a planned \$90 million expansion in 2001 when the U.S. economy came untracked. In place of natural stone, Herzog and de Meuron opted for a austere EIFS cladding system, but textured the exterior with a relatively new combination finish in which an initial 1-mm-aggregate texture is topped by a finer finish. The result is a seamless surface similar in appearance to limestone, but which looks almost marbelized. The finish gives Walker a look of permanence, even elegance, at a cost considerably less than the cost of stone.

The Walker's new wing, scheduled to open in 2005, will nearly double the size of the facility and incorporate four new galleries, a 385-seat theater, a restaurant and, most importantly, a meandering concourse dotted with seating, conversation nooks and new-media bays that Kathy Halbreich, Walker's director, hopes will be as magnetic as traditional town squares.

Creative surface coatings are undergoing great popularity, says Rosbottom, "and their special character helps define a room's atmosphere."

Trendiness vs. timelessness

Lewis Dominy, AIA, president of Dominy + Associates, a 23-person design firm in San Diego, has found an unusual niche. Church design and restoration accounts for three-quarters of the firm's volume. The lesson Dominy has learned is one that applies to all disciplines and markets: "trendiness," he says, is to be avoided at all cost, in favor of "timelessness."

To date, Dominy has worked on 120 churches, mostly in Southern California, occasionally in Arizona and New Mexico. He says he has learned to guess, before being told, the date of a church's last restoration.

...trendiness is to be avoided at all cost, in favor of timelessness.

"Colors and patterns define the period," Dominy says. "The churches of the 1970s were dominated by orange colors; those of the 80s, by mauve. We now try very hard not to be too strong with color. As a rule, the more permanent the element the more neutral we are with color."

"In the current issue of *Faith and Form* (the magazine devoted to religious architecture)," says Dominy, "is an article studying Richard Meier's Jubilee Chapel in Rome, a display of travertine and white. It is gorgeous in its simplicity. That is sometimes the hardest thing to do."

At the Solana Beach Presbyterian Church in San Diego, Dominy is using cream-colored Brazilian tile with verde green accents to create a 6,000 sq. ft. pinwheel pattern on the floor that is the focal point of the sanctuary. "We looked at slate and a number of other materials," he says. We decided on porcelain tile for a number of reasons: First of all, tile permits you to have very small grout joints. It is also extremely hard. It is durable and it has a lot less 'texture' than natural materials. All those elements make tile verv attractive from a maintenance standpoint.



Polished porcelain tile. Courtesy Portobello.

Enjoys the office grind.





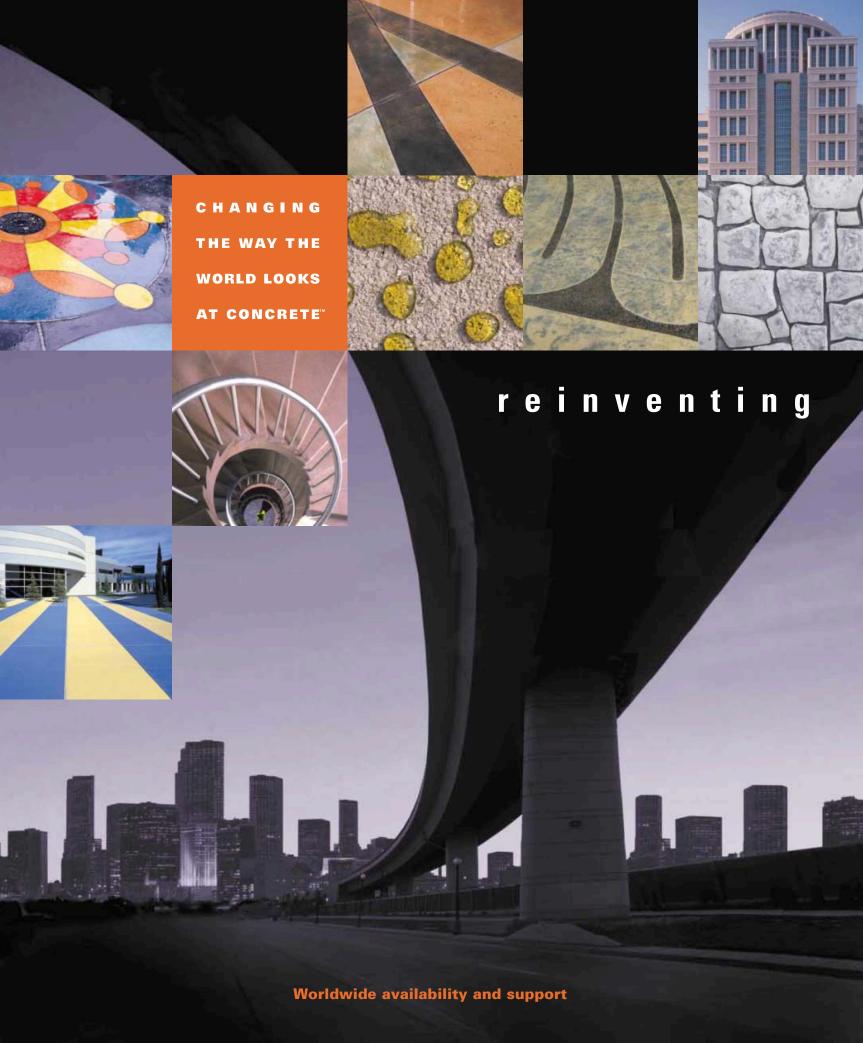
LONSEAL

FLOORING

LEAVE AN IMPRESSION

WWW.LONSEAL.COM 800 832 7111

CIRCLE 63 ON READER SERVICE CARD OR GO TO WWW.LEADNET.COM/PUBS/MHAR.HTML









with color and texture



Concrete has long been one of the most versatile and cost-effective building materials available for enduring beauty. Today, the established advantages for durability, workability and sustainability are more important than ever. And now, concrete can be used in even more creative and environmentally sound ways for a full spectrum of construction projects.

Scofield is reinventing concrete coloring and cementitious resurfacing materials for use indoors and out. We are continuously improving performance by creating systems that bring more than color to concrete construction. We're engineering systems with controlled curing rates for extreme

weather conditions and compatible stain-resistant treatments to repel spills and harsh environmental conditions. We are supplying new, beautiful fast-track cementitious overlays and resurfacing materials that are suitable for imprinting to replicate any texture or pattern imaginable. Sometimes the final placement can look like anything but concrete.

Just as we have since 1915, we are pioneering new concrete systems for enhancing the built environment by coloring, texturing and improving performance in architectural concrete.

COFIEL 1 800 800 9900 or www.scofield.com For project details and technical information, visit www.scofield.com/reinventingconcrete

© L. M. Scofield Company 2004 – All rights reserved. CHANGING THE WAY THE WORLD LOOKS AT CONCRETE, SCOFIELD, and 🛱 are trademarks of L. M. Scofield Company.

"Our energy laws here in California also allow us energy credits for using tile. When used on southern exposures, it acts as a heat sink," Dominy says.

"It's important to note that there are different types of porcelain, including dishes and dolls, which can be very fragile," says Carl Harris, director of the architectural division of tile manufacturer, Portobello America.

"However, when we speak of porcelain tile used in both residential and commercial applications, we are speaking of a



Tile and stone application. Courtesy LATICRETE.

product that uses selected clays and other minerals such as kaolin (a clay hardener) and feldspar that create, through the manufacturing process, a very tough and long-lasting product."

"Ceramic tile otherwise known as 'Gres' tile uses different clays and manufacturing processes that do not create as durable or as long-

lasting a product. Generally, porcelain tile is significantly harder than even natural stones such as granite and certainly marble," Harris says.

"Typically, tile manufacturers are able to combine two to four shades of color in any given tile. New manufacturing processes enable us to now incorporate up to eight shades within a single tile—the end result being a greater breadth and depth of color and the ability to replicate with exactness the appearance of natural stone," Harris says. "Many of the new tiles are named after natural stone, and you can't tell the difference between tile and stone."

Harris says a survey of 1,000 architectural specifiers and principals conducted early last year revealed that 78 percent of architects make no distinction between ceramic and porcelain tile.

"That surprised me," he says. "In the manufacture of porcelain tile, the material is compressed to 450 tons/sq. in., making porcelain incredibly dense, durable and almost wholly impervious to water. Porcelain outperforms ceramic in every area. Pour water onto the back of a ceramic tile and it will absorb a great amount; pour water onto the back of a porcelain tile and it will bead up. Its absorption rate is less than one percent."

The newest generation in colorful field-applied fluoropolymer coatings, allows the weathered exterior of Torregia in Monterrey, Mexico, to shine with a vibrant red. Courtesy PPG Glass.

New colors, new materials, new looks

Such is the influence of color, that the glass division of PPG Industries has built a marketing campaign and modified its architectural glass product line to bring to mind the myriad moods of the sea.

Its four-color collection of spectrally selective glasses is designed to provide color options and at the same time improve thermal performance.

Spectrally selective glass generally has a light to solar gain ratio (LSG) of 1.25 or higher. LSG is the ratio of solar heat gain coefficient (SHGC) to visible light transmittance (VLT). Spectrally selective glass allows more visible light into a building while reducing heat gain.


Manufacturers in general are achieving tremendous color effects...

Thomas O. Gray, AIA, of Pittsburgh-based IKM, Inc., says the distinctions between "green architecture" and conventional architecture are slowly disappearing and that spectrally selective glass, once relatively uncommon, is now gaining broad acceptance by the architectural community.

'Not only are these products very attractive, but they have very good solar performance characteristics and can be coupled in a thermal unit with low E coatings to further enhance their performance,' says Robert Struble, PPG flat glass division communications manager.

"The new possibilities are seemingly endless," says Jay de Sibour, senior account manager for the New York-based Material ConneXion. 'We are seeing new polymers every day and, because of materials technology advances, new applications for many existing materials.


"Manufacturers in general are achieving tremendous color effects," says de Sibour, "whole new looks through methods like pearlescence, flourescence, interference colors that change with the source of light—all sorts of new effects; people are incorporating them into any number of materials to create differentiation. Fiber optics are another fascinating design medium, being incorporated in a variety of new applications."



Your customers will fall in love with our Berkshire Collection Shingles. And who could blame them? Berkshire shingles give a home the kind of beauty that makes a statement. They provide the rich look of slate and are offered in a sophisticated palette of twelve colors including New Bedford Bronze, Dover Mist and Concord. Every Berkshire Collection roof also comes with a Limited Lifetime Warranty, which could be the most beautiful thing of all. To find out more, visit www.owenscorning.com/berkshire or call I-800-GET-PINK.







No one offers more textures and colors of ledgestone than we do. So you can use one of today's hottest looks to make the kind of visual statement that will leave your clients at a loss for words. To see all of our ledgestone textures and colors or to see the rest of the Cultured Stone® product line, request a copy of our new Design Solutions® Portfolio by calling 1-800-255-1727 or by visiting www.culturedstone.com.





Concrete floor in the atrium of the Monsanto Center for Research at the Missouri Botanical Gardens in St. Louis. Courtesy L. M. Scofield.

From real to surreal

LED lighting displays are among the most potentially influential of the new design technologies, says Seattle-based color consultant, and CMG member Leatrice Eiseman, author of Colors for your Every Mood.

"It's astonishing to me how many new applications are emerging incorporating LED lighting since it was incorporated into the (Ellerbe Becket-designed) Target headquarters building in downtown Minneapolis," Eiseman says.

"The luminescence LEDs provide, especially now that the color blue has crept from the automotive industry to more general uses, is captivating," she says.

"In health care, we are seeing designers using special effects and colors in a variety of new ways," says de Sibour. "The new children's wings are incorporating interactive materials: thermochromatics that change color with touch, reticulars and holograms. We have taken an intimidating environment and made it enjoyable, distracting, interactive. Pediatric health care has become a playground.

"Look at the use of interference colors," he says. "We've seen metallic cars with colors that change for a long time. Now we're seeing that move into kitchen appliances and table tops."

At this summers NEOCON World's Trade Fair, the hit of the show was a yet-to-be-released, color-shifting, hologramlike surface that can appear violet from one angle, a silvery blue from another.

But what makes the product—due to be available in 2005—especially appealing, says Tony Sain, Lonseal, Inc., is a UV surface finish that gives the line its name and which makes the flooring as easy to clean as wiping a whiteboard clean.

The ease of maintenance, Sain says, is achieved by applying a 100-micron-thick, UV-cured, urethane wear layer on top of the traditional PVC wear layer used by nearly all manufacturers. The result, he says, is a "gorgeous, highdesign flooring that is also highly durable that can take traffic and from which scuff marks can be wiped away with incredible ease."

The trend toward color-shifting surfaces will become pervasive in the coming year, Sain predicts. "In our industry you also are seeing other innovative applications, especially advances in embossing technology which will have some fascinating new looks."

The flooring in Borruso's Fornarina store in Mandalay Place is another new product, a flooring line with a bumpy texture that some users say feels as though they were walking on "a bed of pearls."

Sain says Lonseal has tested and is considering the launch of a wall-covering line.

"Retail design has become very exciting, and it is pulling other markets along with it," Sain says. "Even institutional design, in reality, is becoming very high design, not just dull gray surfaces anymore, but floors with wood-grain, interiors, overall, that have the look and feel of nature."

Stone, whether natural or cultured, is an attention-getter, the likely focal point of any project.

Stone, whether natural or cultured, is an attention-getter, the likely focal point of any project. The "look" and "feel" of nature was also the goal of early cultured stone manufacture, which has become one of the fastest-growing niche industries in construction. Today, cultured stone is available in dozens of "textures," and more than 120 colors that no longer merely mimic nature, but use it as a starting point for more fantastic creations.

"We started out making replicas of stone that had either grown too expensive to be practical to a wide audience or became rare because quarries were either depleted or shut down," says Bob Heath, former president of Cultured Stone, now vice president of marketing for Owens Corning's Cultured Stone division.

"But we've evolved way beyond that," says Heath. "Today's new products are designed to meet specific demands for a size and shape and color and go far beyond what is available in nature."

In fact, Owens Corning's two most popular colors are colors that don't exist in any quarry, says Heath. One is a color combination created from a blend of more than a dozen colors and can be blended to match a builder's specific needs. The other, once exclusively a ledgestone, is now available in a variety of textures and a nearly unlimited range of colors.

CLICK FOR ADDITIONAL REQUIRED READING

The article continues online at:

archrecord.construction.com/resources/conteduc/archives/0408color-1.asp

To receive AIA/CES credit, you are required to read this additional text. For a faxed copy of the material, contact Marissa Wyss at (212) 904-2838. The following quiz questions include information from this material.



Joel Berman Glass Studios Ltd

Color+Texture

Available in transparent, frosted and opaque, the new Color + Texture collection offers unlimited colors to create unique effects and designs for a variety of interior and exterior applications.

Call for product information: info@jbermanglass.com / www.jbermanglass.com US + Canada 1 888 505 4527 Ext. 249

AIA/ARCHITECTURAL RECORD CONTINUING EDUCATION Series

LEARNING OBJECTIVES

- Have a better sense of the trends in color and textures in design.
- Know the materials that can be used to achieve desired color and texture.
- See the trends in color and texture in various project types.


INSTRUCTIONS

Refer to the learning objectives above. Complete the questions below. Go to the self-report form on page 246. Follow the reporting instructions, answer the test questions and submit the form. Or use the Continuing Education self-report form on <code>Record's</code> website—<code>archrecord.construction.com</code>—to receive one AIA/CES Learning Unit including one hour of health safety welfare credit.

OUESTIONS

- **1.** Spectrally selective glass generally has a light-to-solar-gain ratio (LSG) of:
 - a. .25
 - **b.** .40
 - **c.** 0.75
 - d. 1.25 or higher
- **2.** Porcelain tile generally achieves its hardness through use of:
 - a. engineered polymers
 - b. kiln firing at 980 degrees
 - c. kaolin and feldspar
 - d. cementitious additives
- **3.** Gensler has sought inspiration for design in:
 - a. a study of butterflies
 - b. ocean and air currents
 - c. both of the above
 - **d.** neither of the above
- 4. The Material ConneXion says new designs are being created through all but which of the following:
 - a. pearlescence
 - **b.** flourescence
 - c. iridescence
 - **d.** interference
- **5.** Churches of the 1970s, Lewis Dominy says, were characterized by:
 - **a.** orange colors
 - **b.** a predominance of avocado refrigerators
 - c. undersized naves
 - **d.** the absence of pews
- **6.** A distinctive feature of the new Minneapolis Target headquarters is:
 - **a.** faux limestone balustrades
 - **b.** LED lighting
 - **c.** its titanium exterior
 - **d.** Asian marble cladding
- 7. A new UV line of flooring takes its name from its resistance to ultraviolet rays.
 - a. true
 - **b.** false
- **8.** The two most popular colors of cultured stone are:
 - a. Berkshire Limestone and Sierra Nevada Redstone
 - b. Sangre de Christo Red and Sassuolo Marble
 - **c.** Colors that don't exist in nature
 - d. Litho Gray and Allegheny Ash
- **9.** Generally speaking, aggressiveness is associated with what color?
 - a. red
 - **b.** pink
 - c. black
 - d. yellow
- **10.** Ceramic and porcelain tiles are very similar in density.
 - a. true
 - **b.** false

When it comes to your vision, you don't make compromises. From concept to completion, you demand excellence from the products that play a part in bringing your designs to life. Products with a reputation of excellence and a proven history of superior performance. Products that continually set new standards for innovation and quality. Products with a history of meeting the demands of professionals like you. Products that carry the Pittsburgh Paints name. Because, when it comes to the products you select to help bring your visions to life, Deformance.



PPG

PPG High Performance Coatings

PITTSBURGH PAINTS

CIRCLE 68 ON READER SERVICE CARD OR GO TO WWW.LEADNET.COM/PUBS/MHAR.HTML

Color & Texture

StoLook Exterior Plaster

Architectural color can significantly increase property values. However, architects and designers often get bogged down with more mundane details of construction. Sto Studio offers color renderings and aesthetic options for those driving the design and construction process. For more than 25 years, Sto Studio has been providing this unique service to clients in the United States, Europe, and Asia. Whether for new construction or renovation, Sto Studio supports you through a collaborative effort, always resulting in the public's perception of the project's enhanced value.

Sto Corp. 800-221-2397 www.stocorp.com



Oceans of Color

Oceans of Color is an ocean-inspired collection of spectrally selective tinted glasses from PPG with exceptional solar control characteristics and high visible light transmittance. Four attractive green to blue/green tints - Atlantica™, Azuria™, Caribia™ and Solexia™ glasses - feature light to solar gain (LSG) ratios of up to 1.56; and as high as 1.84 when combined with Solarban® 60 Solar Control Low-E Glass in an insulating

glass unit. Oceans of Color is available through the PPG Certified Fabricator™ Program (CFP), a network of 28 qualified and audited regional glass fabricators who can deliver high-performance glass products to meet the most demanding schedules.

PPG Glass 800-377-5267 www.ppgglazing.com



Textured Surfaces

Rich, saturated, jewel-tone colors bring drama and warmth to painted surfaces, while echoes of those shades are trans-lated into textiles, accents and fixtures. The focus is on attention to detail. Texture is a vital element - and it's being applied everywhere, from floors to walls. For over 135 years, Sherwin-Williams has satisfied the coating and color needs of painting contractors, designers, specifiers, property managers and builders. Sherwin-Williams provides fast, flexible, responsive local service and personalized, expert advice. More than 2,700 stores and 1,500 sales representatives make Sherwin-Williams North America's largest single-source supplier of high-quality paints, stains, masonry coatings and brand-name wall and floor coverings.

Sherwin-Williams 800-321-8194 www.sherwin-williams.com



Roofing Collection

Evoking a natural slate look, the unique colors and sophisticated styling of the Berkshire Collection impart rich texture and immediate appeal to a roof. The dimensional premium laminate shingles offer a combination of colors found in natural slate, as well as a unique designer palette a total of twelve options that enhance and personalize any exterior design. Berkshire shingles are just one element of Owens Corning's Roofing Collection, which features innovative products that incorporate the design elements necessary to create high-performance structures with identity and appeal.

Owens Corning Berkshire Shingles 800-GET-PINK

www.owenscorning.com



Manufactured Stone Veneer

Drystack Ledgestone, one of more than 20 Cultured Stone® wall textures, employs variations in stone thickness to create interplay between light and shadow and imparts great visual interest. Available in five colors: Caramel, Mist, Suede, Chardonnay and Cedar. Weather Edge Ledgestone, the largest of Cultured Stone's six ledgestone products, replicates the look of natural stone weathered by years of exposure to the elements. Available in three colors, Fox Valley, Wisconsin and Silverado, Weather Edge Ledgestone is ideal wherever a large-scale ledgestone with heavy visual weight is required. Owens Corning Cultured Stone® manufactured stone veneer provides a beautiful and affordable alternative to natural stone. Cultured Stone® veneers differentiate and communicate personal style when used on home exteriors, interiors and landscaping. The individual stones are manufactured from hand-selected natural stones to help architects create upscale exteriors, dramatic entryways and inviting hearths.

Owens Corning Cultured Stone 800-255-1727 www.culturedstone.com



MegaSeal

A new paint flooring concept from PPG Industries is able to blend virtually any color with special effects additives, like color flakes, glitter, baseball cards, coins - you name it - embedded in a clear topcoat to create a completely unique look for any retail, commercial, industrial or institutional environment. The patented MegaSeal product from PPG Industries is a durable, innovative epoxy floor coating that can be custom-tinted to virtually any color, allowing you to customize the flooring color for any setting rather than specifying the expected gray. The two-component, selfleveling epoxy coating also provides a seamless, hygienic finish making it is easy to clean and maintain its just-painted, glossy look longer. Extremely hard wearing and durable, MegaSeal is ideal for high-abuse settings including restaurants, retail stores, gas stations, production facilities and airplane hangers.

PPG Paint 800-441-9695 www.ppg.com



- Shorter lead-time and quicker, easier installation
- Superior thermal and moisture protection

For new construction or retrofit, discover Dimension Series today.

North America 1.800.752.0549

International 1.412.299.8240



www.CENTRIA.com

Color & Texture

Exterior Steel Cladding Systems CENTRIA Formawall® Dimension Series® factory formed metal wall panels offer the look of exotic metal or precast with all of the benefits of a lightweight metal panel. The Durallure® Finish System offers the natural look of unpainted metal with a spangle-free finish. The patented aluminum-zinc metallic coating process provides long-term corrosion resistance. Durallure, a lower-cost solution to add the beauty of natural metal to any building, is available in smooth, embossed or smooth striated finishes. The Duracast® Finish System's acrylic coating contains natural aggregate for the look and feel of precast. Duracast is ideal for new or retrofit construction.

CENTRIA

412-299-8000 www.centria.com



Lonfloor Nova UV

Revolutionizing our popular Lonfloor UV-cured urethane finish, a breathtaking,

www.lonseal.com

SpectraLOCK PRO Grout. PRO offers the high performance, color uniformity, durability and stain resistance of an epoxy grout with extraordinary ease of use. PRO meets the performance specifications of NASI 118.3, inhibits the growth of stain-causing bacteria, mold and mildew with Microban® antimicrobial product protection. A unique design component, LATICRETE SpectraLOCK Dazzle components add metallics, pearl and glow-in-the-dark enhancements to the PRO grouts, creating up to 220 color options. These high-end design elements stimulate limitless imaginative applications of tile and stone with SpectraLOCK PRO Grout.

LATICRETE 800-243-4788 www.laticrete.com

Concrete Coloring Admixture

CHROMIX® Admixtures for Color-Conditioned™ Concrete by the L.M. Scofield Co. deliver permanent, non-fading, UV-stable concrete color. Unlike raw pigments, CHROMIX Admixtures provide consistent color through the whole slab, from batch to batch and from project to project. They also improve the durability and performance of the finished concrete. Now available in 48 standard colors and over 400 special-order colors, they offer designers an almost unlimited color palette for vertical and horizontal projects.

L. M. Scofield 800-800-9900 www.scofield.com

Galvanized series with the addition of a tough 100-micron, factory applied, light-shifting range of colors and increased metallic chip patterning, the awe-inspiring Lonfloor Nova UV makes maintenance a breeze. Its luminous light-shifting sheen creates a sophisticated surface look. Its flexible sheet construction facilitates sterileseam welding in a multitude of commercial and institutional applications. Lonfloor Nova UV's grit resistant urethane wearlayer makes cleaning as easy as wiping a whiteboard clean. Based on technology similar to our Lonstage UV line Lonfloor Nova UV's sheet-vinyl construction dramatically reduces lifecycle costs.





Porcelain Tile

Mix and Match! Portobello America offers a collection of five lines that can be interchanged at will. Use a single color in both natural and polished finishes to achieve a subtle effect, or mix color and texture for a dramatic artistic statement. Portobello products are available in a wide range of colors and textures giving designers a palette of over 60 different tiles. A process of rectification, where tiles are calibrated and squared, makes this flexibility possible and allows for a grout joint of 1/16" on horizontal surfaces. Galleria d'Arte, shown here, offers seven different colors and two textures: natural and polished.

714-234-2344 www.portobelloamerica.net











Finishes are a new style basic. Now you can splash that style all

over your walls - and not worry about what else gets splashed.

Because Benjamin Moore has come up with a designer's dream: a soft, matte-finish paint that is as scrubbable as higher-sheen products such as an eggshell finish. The new Regal® Matte Finish

is an interior flat paint that is durable, washable and stain-resistant.

That means everything from fingerprints to grease spatters can be

areas where you want the durability of a glossier paint, without the

scrubbed off without leaving a mark. It's the perfect solution for

sheen. EcoSpec and Pristine formulas have eliminated solvent -

Regal® Matte Finish Paint

and won "green" certification.

www.benjaminmoore.com

Benjamin Moore

800-826-2623





Outgoing Orange { sw 6641 }



THERE'S INSPIRATION BEHIND EVERY DOOR. FIND IT.



Our COLOR system has more than 1,000 original colors to inspire you, and advanced selection tools to help you see the way. See your Sherwin-Williams Architectural Account Executive or call our Architect and Designer Answerline at 1-800-552-7579 for color and product information.



The Colors. The Paint. The Possibilities:

architecture

August 6, 2004

SUBMISSION DEADLINE September 3, 2004

interior architecture

August 20, 2004

SUBMISSION DEADLINE September 17, 2004

regional & urban design

September 10, 2004

SUBMISSION DEADLINE: October 8, 2004

the twenty-five year award

September 3, 2004



Photo courtesy of the National Gallery of Art, Gallery Archives, Washington, D.C.

QUESTIONS? Contact the Honors and Awards
Department at 202-626-7563. To submit your
entry fees online, visit www.aia.org/honorawards.



Celebrating the best in contemporary American architecture.



Environmentally-Friendly Building Strategies Slowly Make Their Way Into Medical Facilities

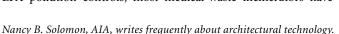
NEW GUIDELINES HIGHLIGHT THE RELATIONSHIP BETWEEN SUSTAINABLE DESIGN AND HUMAN HEALTH

By Nancy B. Solomon, AIA

irst, do no harm." This has been the motto of the medical profession since Hippocrates. Yet, over the past few decades, it began to appear as if the purchasing habits, facility operations, and, ultimately, building design standards of this sector might not always be consistent with its own professed values. While practitioners may be providing state-of-theart medical treatment to the sick, some of their products, systems, and structures may be compromising the overall health of their patients, staff, and outlying community.

The warning signs came as early as the 1980s, when used syringes washed up on Long Island and New Jersey beaches. Because of fears of infectious-disease transmission, medical waste

soon began to be segregated and burned. But in 1996, the U.S. Environmental Protection Agency (EPA) deemed incineration of medical waste to be the largest contributor of dioxin, a potent carcinogen, into the environment. The incinerators also released mercury, another serious threat to public health. In response to the incineration problem, Health Care Without Harm (www.noharm.org), a coalition of health-care, environmental, and community groups, was formed at this time to work toward reducing the industry's environmental impact. Due to stronger EPA pollution controls, most medical-waste incinerators have since



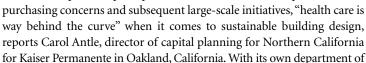


Children's Hospital of Pittsburgh (above), designed locally by the architecture firm Astorino, includes a vast garden (below). It is one of a few health-care facilities in the U.S. seeking a high LEED rating.

environmental stewardship, Kaiser has been trying to push the industry's sustainable-design envelope.

The reasons for this are many. Health-care architect Robin Guenther, AIA, of Guenther5 Architects in New York, cites, among other causes, the size of the "environmental footprint" facing medical facilities. "Health care was not ready to go after the building until it got those other aspects, such as medical waste and mercury, in order," she says.

Cost is also critical. In health care, very few building projects are adequately funded from the start, so there is always fierce competition for scarce capi-



ceased operation. Hospitals also began to look at other ways to minimize

toxins and waste. In 1998, for example, EPA, in conjunction with the

American Hospital Association (www.aha.org), began a program called

"Hospitals for a Healthy Environment" to encourage the phasing out of

mercury—from thermometers to fluorescent lamps—in health-care facil-

ities by 2005 and the cutting of health-care waste by 50 percent by 2010.

Despite—or perhaps because of—these serious operational and



CONTINUING EDUCATION



Use the following learning objectives to focus your study while reading this month's ARCHITECTURAL RECORD/ AIA Continuing Education article. To receive credit, turn to page 188 and follow the instructions. Other opportuni-

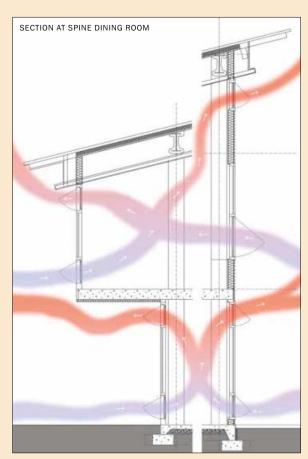
ties to receive Continuing Education credits in this issue include the following sponsored sections: "From Translucent to Opaque: Accessing the Unique Design Dynamics of Glass Block," sponsored by Pittsburgh Corning, page 193; and "Color and Texture," multi-sponsored, page 154.

LEARNING OBJECTIVES

After reading this article, you should be able to:

- 1. Describe the differing requirements of health-care and office buildings.
- 2. Explain the Green Guidelines for Healthcare Construction (GGHC).
- 3. List additional strategies for achieving environmental credits under GGHC.

For this story and more continuing education, as well as links to sources, white papers, and products, go to www.architecturalrecord.com.



Veterans Skilled Nursing Facility, Retsil, Washington

NBBJ designed ceilings that are 12 feet 4 inches tall to provide ample room for an interior convective current to develop (diagram, left): Hot air rises, is cooled by the precastconcrete planks, and then drops back down. The high ceilings also allow for 8-foot-high. double-hung windows along one wall of each bedroom. Low-emissivity coated glass and

installed interior roller shades reduce solar heat gain. Different types of exterior shading devices address particular solar conditions at various facade orientations.



tal dollars. There is a perception, although not always true, that sustainable strategies cost more up front. The fact that they may save money over the life of the building doesn't always sway decision makers: "If it's a trade-off between keeping the surgeon or the building-operations staff happy, the surgeon is going to win. Green initiatives can be vulnerable," explains Guenther.

Medical facilities are also highly regulated, so some hospital administrators and designers fear that environmental goals will become another layer of bureaucracy in a complex industry that is already burdened by many requirements.

In addition, the first version of the most popular rating system for sustainable design, the U.S. Green Building Council's (USGBC) Leadership in Energy & Environmental Design (LEED), was tailored to commercial construction, not health-care facilities. But hospitals, in particular, differ greatly from standard office buildings: They run day and night, seven days a week. They require multiple adjacencies, which traditionally necessitates compact floor plates. They require habitable spaces for procedures that would be adversely affected by natural light. They have to accommodate large equipment in significant quantities. And they need more frequent air changes and more rigorous cleaning procedures to prevent the spread of infection. In one way or another, these and many other health-care-specific conditions affect how well the facility can achieve typical sustainable goals.

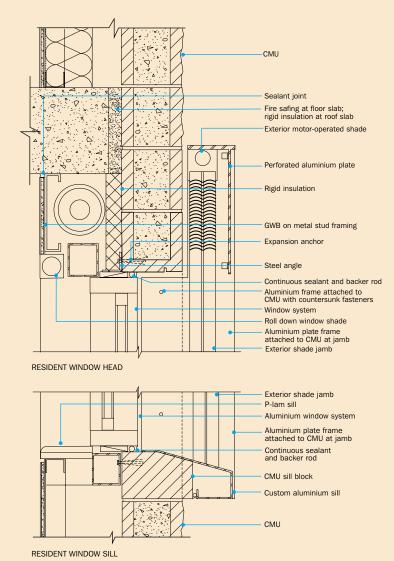
There are signs, however, that all this is beginning to change. Despite the admitted incongruity, 29 projects have now registered with LEED in the health-care category (including the Patrick H. Dollard Discovery Health Center, in Harris, New York, and Washington State Veterans Home Skilled Nursing Facility, in Retsil, Washington, described on these pages), as compared to none in 2000 when the rating system was introduced, and one hospital (Boulder Community Foothills

DESPITE THE ADMITTED INCONGRUITY, 29 PROJECTS HAVE NOW REGISTERED WITH LEED IN THE HEALTH-CARE CATEGORY.

Hospital, page 184) has already been certified at the silver level. "Overall, there is an enormous interest in sustainability within the health-care industry. And the interest is growing exponentially," observes Guenther.

Even more promising is the soon-to-be released Green Guidelines for Healthcare Construction (GGHC). Developed by a committee under the auspices of the American Society for Healthcare Engineering (ASHE), an affiliate of American Hospital Association, these guidelines address sustainable criteria specific to health care. Gail Vittori, codirector of the Center for Maximum Potential Building Systems, in





Austin, Texas, chaired the group of sustainable and health-care experts from around the country. The organization of the Green Guidelines follows very closely that of LEED for New Construction: It is divided into similar environmental categories, each of which has a few prerequisites plus a variety of strategies for credit.

But it is at the level of the strategies themselves that one begins to appreciate the differences. Some of the GGHC (www.gghc.org) categories include additional prerequisites. For example, "mercury elimination" is required in the "Materials & Resources" category and "asbestos removal or encapsulation" is necessary in "Environmental Quality," reflecting the fact that existing medical facilities have potentially harmful materials that need to be either removed or contained.

All categories have additional strategies: "Connection to the natural world," for example, has been added under "Sustainable Sites" to acknowledge the important role nature plays in healing. "Process water efficiency" has been inserted under "Water Efficiency" to reflect the fact that hospitals rely on nonpotable water in much larger quantities than potable water within the building itself. "Electronic purchasing and take back" has been included under "Materials & Resources" to encourage the recycling of hardware rather than allow equipment to enter the waste stream. And the elimination of "asthma triggers, formaldehyde, phthalates, and natural rubber latex" has been added as one of the credits for "lowemitting materials" within "Environmental Quality," highlighting the sensitivity health care has to people with compromised immune systems.

And some credits have been adjusted to more accurately reflect the realities of health care. For example, in "Energy & Atmosphere," GGHC gives credit for supplying 1 percent, 2 percent, or 5 percent of the total energy consumed with renewable sources, rather than the 5 percent, 10 percent, or 20 percent minimums stipulated by LEED, because health-care buildings are so energy-intensive. The Green Guidelines has also expanded the detailed descriptions of the credits. Most striking is the insertion of "Health Issues," which emphasizes the strong connections among ecological health, human health, and the built environment.

A voluntary, self-certifying system, GGHC could never serve the same role as does the LEED system of third-party certification. But its health-based approach adds a rich layer of information to the original LEED structure. "We wanted to be explicit that all of these strategies have health implications," explains Vittori. "It's a product that puts human health front and center." In doing so, ASHE believes the health-care industry will be even more motivated to provide high-performance healing environments to complement its high-performance medicine. Perhaps equally important, such an emphasis on the health-based benefits of sustainable solutions promises to advance the entire sustainable-design movement in all sectors of construction.



Boulder Community Foothills Hospital, Boulder, Colorado

Boulder Associates and Oz Architecture minimized the amount of water needed for exterior use, in large part by specifying plantings that are native to Colorado

(above) and other semiarid regions. Fiftyfive percent of all building materials were manufactured locally, of which more than half were also harvested locally. A master plan

for the existing 49-acre greenfield site (below left) emphasized carpooling, thus reducing paving to 75 percent of the parking area normally required (below right).







Last spring, spurred on by the groundwork already laid by the draft version of the Green Guidelines, USGBC established a committee, also chaired by Vittori, to develop a LEED Application Guide for Healthcare. GGHC will be a reference document in this process. According to USGBC, this guide will be available by next summer.


Thermal comfort

When the Washington State Department of Veterans Affairs first approached Seattle-based NBBJ regarding a replacement skilled nursing facility on its existing campus in Retsil, Washington, the agency wasn't focused on sustainable design. The department simply wanted a highquality structure that would provide the best care. To this end, the client and architecture firm undertook strategic planning sessions with current residents to elicit what they really needed. The overarching themes that emerged were dignity, privacy, and a greater sense of control over their lives. "They wanted to be able to make individual choices, such as operating windows," explains NBBJ project manager Elizabeth Jacks. They didn't want air-conditioning, as it made them feel cold.

So, when the design team began to assess site conditions, the concept of natural cooling logically arose. After all, the campus is located in a mild climate atop a bluff next to Sinclair Inlet. Breezes coming across the water assure a constant flow of cool air all year round. What better way to give the residents more control over their environment and a connection to the outside world then by allowing them to tap into this natural resource as they saw fit?

There was, however, one glitch: All health-care facilities in the state of Washington must meet the Washington Administrative Code (WAC 388-97), which references ASHRAE 55. This standard requires mechanical cooling—regardless of microclimate—and stipulates that all patient areas must not exceed 75 degrees for 97.5 percent of the year. Although ASHRAE is now working on a standard for natural ventilation, and LEED has a much different understanding of the acceptable range of thermal comfort, the designers had to work with the code as it now stands.

NBBJ accepted the dual challenge of first meeting the temperature requirements—which far exceed LEED standards—with passive-solar strategies and then demonstrating that such a solution satisfied the intent



Noise levels in commercial kitchens frequently exceed exposure limits set by OSHA

What can be done?

An Ecophon Hygiene™ acoustic ceiling may be the answer. Hygiene panels satisfy USDA/FSIS sanitary standards and are designed to withstand repeated washing (even power washing).

More important is the fact that Ecophon Hygiene panels will do something few other products can... quiet the kitchen.



877-258-7845 [toll free]

Ecophon CertainTeed, Inc.

145 Keystone Dr. , Montgomeryville, PA 18936

www.Ecophon-US.com



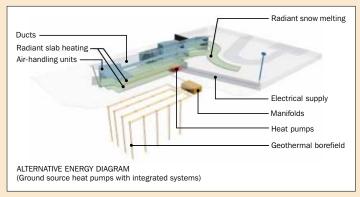


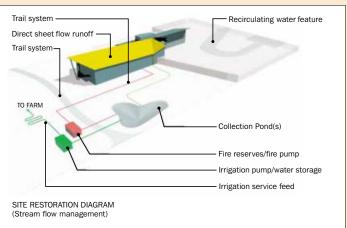
Patrick H. Dollard Discovery Health Center, Harris, New York

Guenther5 Architects incorporated many sustainable strategies, including testing nonchlorinated plastic floor tiles in another building to determine ahead of time how the

product would perform on radiant slabs. The ground-source heatpump system was the only energy-reduction strategy that had a measurable effect on the overall cost. The

building uses about 25 percent less energy than does a standard facility of this type, resulting in savings of approximately \$18,000 to \$20,000 per year (diagrams, right).







of the health-care code. Both the design and the final proof relied heavily on computer modeling of thermal conditions.

The facility consists of eight residential wings, one administrative wing, and a two-story connecting spine containing various communal functions. Cooling throughout the facility depends on the careful orchestration of various elements, including concrete structural systems for thermal mass, generous floor-to-ceiling heights, well-conceived window designs and placements, high-performance glazing, and appropriate shading devices.

The team did not eschew all mechanical systems: The building, for example, is heated with a two-pipe hydronic baseboard system and has a minimal ducted mechanical ventilation system to meet basic health standards. Feeding building geometries, solar angles, actual daily temperatures, and other data into a thermal modeling program, the mechanical engineers painstakingly demonstrated, room-by-room, that the temperature would not exceed the WAC threshold. Both the client and design team clearly had faith in their strategies, as the constructiondocument phase was 90 percent complete, early site work had begun, and key components were being bid out when the natural ventilation exemption was finally granted by the Washington Department of Social and Health Services.

According to Carl R. Tully, AIA, senior associate at NBBJ, the additional up-front costs associated with the design and construction of this passive cooling system are partly offset by the reduction in mechanical equipment. He estimates that the remaining costs will be paid back by operational savings in eight to 10 years. Scheduled for completion in January 2005, the 170,000-square-foot, 240-bed skilled nursing facility is aiming for LEED certification at the silver level.

Treading lightly on the land

The Boulder Community Foothills Hospital is a new medical center for women and children on the outskirts of Boulder, Colorado. The facility,







Proven Flooring Experiences



1-800-537-9527 www.roppe.com



At the Discovery Health Center, rainwater flows into a trough (above), which is both an irrigation system and a holding tank for the fire-suppression system.

which currently includes a 154,000-square-foot, 60-bed hospital and a 67,000-square-foot outpatient-services building, opened its doors in September 2003. The first hospital to receive LEED certification, it was awarded a silver rating by the U.S. Green Building Council in December 2003 and received an honorable mention in the 2004 ASHE/AIA Vista Sustainable Building Awards program.

The board of directors of Boulder Community Hospital, which has been centrally located in the city for decades but began expanding in the 1980s with satellite campuses to serve an ever-growing suburban population, knew they wanted a green building when they hired the design team. City government and a few local organizations had already undertaken environmentally-friendly construction programs, and the hospital administrators felt that they should, too. Oz Architecture handled the core and shell of the building, while Boulder Associates was responsible for the medical architecture. Both firms are based in Boulder.

Although the 49-acre site was a greenfield—"it was the only property still available in Boulder that could accommodate such a facility," explains Kristi Ennis, AIA, sustainable design director at Boulder Associates—the client pursued many other sustainable site strategies, including designating 32 acres of the campus as permanent open space.

Alternative transportation was emphasized. "The regional transit system is quite good," explains Ennis, "and the client already participated in its annual bus-pass program, which allows all employees to ride free at any time." The hospital invested in the construction and maintenance of a new bus stop, which the city's transit department initially dismissed as unnecessary but soon took over its upkeep when it became evident that the shelter was well used. The designers also encouraged employees to share rides by designating parking spaces for car pools, and to either bike or walk by installing bike racks, showers, and changing facilities. Such strategies, in addition to the hospital's current parking practices at its downtown campus, convinced the city to grant a deferred parking waiver at the new campus. This meant that the hospital only had to pave 75 percent of the parking area normally required, although it also had to set aside sufficient space for the additional parking in case it is ever needed in the future.

In terms of material selection, the architects aimed for multiple environmental goals. With the exception of mechanical and electrical components, 55 percent of all building materials were manufactured locally, of which more than half were also harvested locally. In terms of materials with either postconsumer or postindustrial recycled content, the architects significantly exceeded the amount suggested by LEED. And, although admittedly a challenge, they were able to identify low-VOC and formaldehyde-free products that also satisfied standard hospital requirements, such as high durability and easy cleaning.

The design team minimized the amount of water needed for exterior use, in large part by specifying plantings that are native to Colorado and other semiarid regions. As a result, the landscape design is expected to consume 50 percent less water than is typical of such campuses in the state.

Reduction of potable-water usage on the interior was more challenging, a common problem in health-care environments. Ennis explains that some alternative technologies, such as composting toilets, just do not seem appropriate for this building type. And in some situations, the staff can't accept certain limitations. The postpartum nurses, for example, did not want an electric eye controlling a faucet where they were going to bathe newborns because they needed full control of water quantity and temperature. The design team did install waterless urinals and electric-eye faucets in the public-toilet rooms, but they couldn't achieve LEED's recommendation of at least a 20 percent reduction in overall interior potable-water use in comparison to levels stipulated by the 1992 Energy Policy Act. Ennis adds that state laws governing water rights in Colorado made that goal even more difficult to meet in this particular project.

A highly efficient central utility plant was built not just for the new hospital and outpatient building but also for additional development planned for the campus. Variable speed pumps and variable frequency

REDUCTION OF POTABLE-WATER USAGE ON THE INTERIOR WAS MORE **CHALLENGING, A COMMON PROBLEM** IN HEALTH-CARE ENVIRONMENTS.

drives ensure that energy needed to operate the heating and cooling systems are a function of actual demand. Many other energy-efficient components—from roof overhangs to occupancy sensors—were also incorporated. And the building was fully commissioned by a third-party agent to assure that all systems were running as intended. Based on calculations by DOE-2 software, the project uses 27.6 percent less energy than a building compliant with ASHRAE 90.1-1999.

Health and the health-care environment

Established in 1948, the Center for Discovery is a not-for-profit healthcare agency serving children and adults with severe and multiple disabilities. It provides a holistic range of therapies and educational opportunities to this population on two adjacent residential campuses near the Catskill Mountains in upstate New York. About 220 children and adults live on-site, another 60 adults live in nearby community residences run by the center, and about 500 people from the greater community take advantage of its day programs and services.



Yet until recently, the center lacked a centralized clinic that could address all primary medical needs. Basic services were scattered across its properties, and many routine diagnostic and treatment procedures could only be obtained off-site. Transporting disabled residents—many of whom are confined to wheelchairs—as far away as Manhattan was inconvenient for the staff and stressful for the patients.

So, in 2000, Executive Director Patrick H. Dollard engaged Guenther5 Architects of New York in the design of an on-site ambulatory clinic. He didn't request a green building, but health-care architect Robin Guenther, AIA, who had been researching healthy materials for years and had recently been exploring geothermal heating systems, inquired if the center would consider alternative energy. The existing buildings ran off oil, but, says Guenther, "it was a year when everyone thought that oil prices were going to skyrocket." Needless to say, the client was intrigued. "So we started with energy," explains Guenther.

Incrementally, the design team began raising other environmental goals—from nontoxic materials to water-efficiency. It wasn't long before the executive director recognized that sustainable design was consistent with the organization's core values. The center had long believed that the environment contributed to the health of its patients, explains Guenther, but "the administrators had never really put it all together until the design of this building." With this new realization, the executive director decided that the proposed clinic should register with LEED, thus becoming the first health-care project ever to do so.

In health care, however, the client is not the only one who has to be convinced: The designs for Discovery Health Center had to be reviewed by New York State's Department of Health to ensure that the facility would meet the more stringent life-safety codes required for medical facilities and to receive approval for the cost of construction, which is governed in large part by reimbursement rates within the state.

According to Guenther, the Department of Health was concerned about establishing a statewide precedent for construction cost premiums for green features, so it undertook a rigorous financial review. The department initially rejected the idea of a geothermal system, despite the fact that it would pay for itself in 10 to 12 years, because the technology would increase the total cost by almost 2 percent. Fortunately, New York State Energy Research and Development Authority offered a grant that reduced the premium to less than 1 percent, thereby shortening the payback period to a standard 3-to-5-year time frame.

The ground-source heat-pump system was the only energyreduction strategy that had a measurable effect on the overall cost of construction. Energy savings were also achieved through a highly insulated building envelope, solar shading and daylighting techniques, and high-efficiency motors, fixtures, and lighting controls. The building uses about 25 percent less energy than does a standard facility of this type, resulting in operational savings of approximately \$18,000 to \$20,000 per year at current energy costs.

The 28,000-square-foot Patrick H. Dollard Discovery Health Center opened in April 2003. That same year, it became the first recipient of the Vista Sustainable Building Award, a program run by ASHE in conjunction with AIA's Academy of Architecture for Health. The firm is currently seeking LEED certification. ■



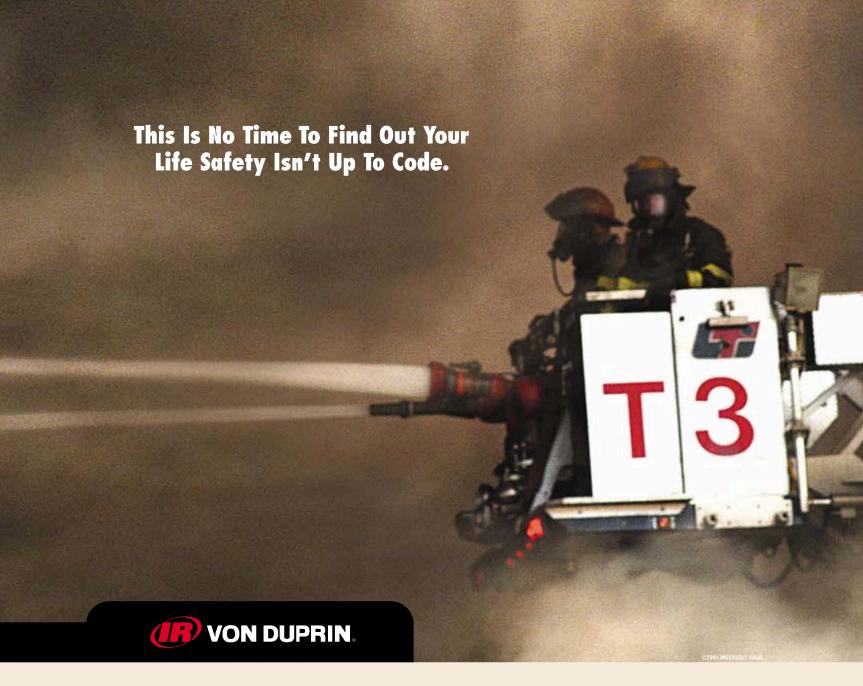
INSTRUCTIONS

- ◆ Read the article "Environmentally-Friendly Building Strategies Slowly Make Their Way Into Medical Facilities" using the learning objectives provided.
- ◆ Complete the questions below, then fill in your answers (page 244).
- ◆ Fill out and submit the AIA/CES education reporting form (page 244) or download the form at www.architecturalrecord.com to receive one AIA learning unit.

QUESTIONS

- **1.** Which design feature is good for office buildings, but not hospitals?
 - a. frequent air changes
 - b. compact floor plates
 - c. natural light
 - d. accommodation for large equipment
- 2. Which is a requirement for medical facilities regarding Materials & Resources?
 - a. electronic purchasing and take back
 - **b.** elimination of formaldehyde
 - c. efficient water processing
 - d. mercury elimination
- **3.** Which is a requirement for medical facilities for Environmental Quality?
 - a. mercury elimination
 - **b.** asbestos removal or encapsulation
 - c. efficient water processing
 - d. electronic purchasing and take back
- **4.** Which is a credit strategy for medical facilities under Sustainable Sites?
 - a. electronic purchasing and take back
 - **b.** connection to the natural world
 - **c.** elimination of formaldehyde

- d. efficient water processing
- 5. Which is a credit strategy for medical facilities under Materials & Resources?
 - a. electronic purchasing and take back
 - b. elimination of formaldehyde
 - c. connection to the real world
 - d. efficient water processing
- **6.** Which is a credit strategy for medical facilities under Environmental Quality?
 - a. efficient water processing
 - b. elimination of formaldehyde
 - c. connection to the natural world
 - d. mercury elimination
- **7.** The connection between ecological and human health and the built environment is emphasized by the insertion of which category?
 - a. Energy & Atmosphere
 - **b.** Environmental Quality
 - c. Sustainable Sites
 - d. Health Issues
- **8.** The issue of energy was a major concern in which project?
 - a. Dollard Discovery Health Center
 - b. Washington VA Skilled Nursing Facility
 - c. Boulder Community Foothills Hospital
 - d. U.S Green Building Council
- **9.** Transportation was a major concern in which project?
 - **a.** Dollard Discovery Health Center
 - **b.** Washington VA Skilled Nursing Facility
 - c. Boulder Community Foothills Hospital
 - d. U.S Green Building Council
- **10.** Operational windows was a major concern in which project?
 - **a.** Dollard Discovery Health Center
 - **b.** Washington VA Skilled Nursing Facility
 - c. Boulder Community Foothills Hospital
 - d. U.S Green Building Council





Von Duprin 98/99 Series. The world's most specified exit device.

More than a century ago, Von Duprin invented the first exit device to improve building safety and prevent senseless deaths. Facility managers are still challenged with the inherent conflict of maintaining a secure building and providing safe emergency egress. Understanding complex fire codes, changing building uses and ADA laws can be difficult, yet is critical to life safety. No one understands these issues like we do. Our network of 24 Security & Safety ConsultantSM offices and Security Centers throughout the U.S. and Canada is providing needs assessments and offering integrated solutions. These include biometric, electronic and mechanical security, as well as software network integration—all designed to ensure your building is safe and secure.

To find out more about Von Duprin life safety solutions, visit *irsecurityandsafety.com* or call 1-877-840-3621 to contact one of our 24 Security & Safety Consultant offices.





Sure, you overcome puzzling design problems.



But if your woodwork project isn't AWI Quality Certified, how can you be sure the pieces fit together?

Fitting a square peg into a round hole is part of a designer's job. But sometimes a solu-

tion requires assurance it won't fall to pieces. So when you specify the woodwork portion of your next project, make sure it is Quality Certified, **ensuring compliance with the AWI Quality Standards**. And if things become jumbled, you get complete support and satisfaction. Call **800-449-8811**, or visit **www.awinet.org**, to register your woodwork project and receive a Project Number to include on contract documents. For the design professional and project owner, AWI's Quality Certification Program gets you squared away.

Tech Briefs

Studies of their health impact heat up debate over halogenated flame retardants

Concerns about the health and environmental effects of halogenated flame retardants, which are used in building materials, furniture, textiles, and electronics, have recently prompted calls for the compounds' phaseout.

Halogenated flame retardants, which contain bromine and chlorine—elements that are useful in suppressing fires—have been found to cause neurological, developmental, and reproductive damage, as well as other illnesses, in lab animals, and to persist in the environment. Recently, researchers have zeroed in on a class of flame retardants known as polybrominated diphenyl ethers (PBDEs), as a number of international studies by academic and government institutions have noted increasing levels of PBDEs in human breast milk. Of the various classes of PBDEs on the market, pentaBDE is commonly used in furniture and carpeting, octaBDE in electronics, and decaBDE—the top form produced in the U.S.-in electronics and textiles.

In the June 2004 issue of Environmental Building News (EBN), a newsletter published by BuildingGreen of Brattleboro, Vermont, executive editor Alex Wilson argued that the potential health and environmental damage caused by PBDEs and related chemicals warrant their elimination from the design, construction, and furnishing of buildings. "In looking at their history, I was astounded to find that one whole class of compounds had been banned in the 1970s, yet we didn't even consider that the replacement compounds might be quite similar chemically and toxicologically," he said in a phone interview. Wilson's editorial highlighted the hazards of PBDEs, and went on to caution that all halogenated flame retardants should be avoided pending rigorous life-cycle toxicity testing and proof of safety.

Growing body of evidence

Some furniture companies, in line with earlier commitments to sustainable design. have already begun seeking alternatives. Herman Miller and Interface have pledged to eliminate halogenated flame retardants from their products. In 2002. Steelcase wrote PBDE flame retardants out of its design standards for new products, and is weeding penta- and octaBDEs out of its product line, according to a company spokeswoman. Several furniture manufacturers are also participating in an EPA-led initiative to identify environmentally safe flame retardants. "It's a very complex topic, and it's important to do the right thing [on the basis of] valid information," said Randy Carter, Steelcase's principal engineer for codes and approvals.

Regulators in the U.S. and Europe have stepped into the fray. The European Union has called for eliminating penta- and octaBDE, as have California and Maine, and New York is reportedly weighing restrictions on PBDEs as well. EBN's Wilson notes that European firesafety codes consider the toxicity of retardants, whereas U.S. codes don't. When EPA announced last November the voluntary phaseout of penta- and octaBDE by the **Great Lakes Chemical Corporation** (the only U.S. producer of the compounds), the agency issued a statement acknowledging that "there is growing evidence that the PBDE chemicals bioaccumulate and are persistent in the environment," and called for further study, but noted that the agency "has not concluded that PBDEs pose an unreasonable risk to human health

Miller's Eames lounge chair and ottoman (above) will use fabric free of PBDEs. These and other halogenated flame retardants have come under increasing scrutiny for negative health effects.



The U.S. Green Building Council has yet to address halogenated flame retardants in its LEED rating system, although the group is open to pursuing the issue, according to vice president and LEED program director Nigel Howard.

Trade groups, however, maintain that PBDEs have not been proven hazardous as a group. "BuildingGreen's position is kind of a whitewash, because it doesn't differentiate between types of PBDEs," said Peter O'Toole, U.S. program director for the Bromine Science and Environmental Forum, a chemical industry group. The group has argued that while rising levels of penta- and octaBDE in the environment and in humans bear watching, another form, decaBDE, has yet to be proven unsafe. He cites a recent risk assessment by the European Union, and findings by the National

Academy of Sciences, the Voluntary Children's Chemical Evaluation Program, the World Health Organization, and the U.S. Consumer Products Safety Commission, in making the case for decaBDE's safety. EBN's editorial stated otherwise, citing a recent study from Sweden, among others.

However individual compounds are addressed in the near term. halogenated flame retardants are likely to remain under the microscope. EBN's editors encouraged architects and builders to design in a manner that minimizes the need for flame retardants. Some of the strategies they outlined include encasing plastic-coated wiring in metal conduit, protecting foam insulation with fire-resistant barriers, using sprinklers more extensively, and replacing some plastics in construction with cements, metals, or ceramics. Ted Smalley Bowen



With our new software in place, everyone's interests are in balance.

AIA Contract Documents balance the interests of contractors, developers, lawyers, and architects. And with redesigned software,

they also offer world-class simplicity. We've included familiar icons, toolbars, and pull-down menus to make navigation streamlined and intuitive. Microsoft® Word and PDF file-saving let you create, share, and manage documents with ease. You

can share them on your network or through
e-mail as either Word or PDF files. Special
dialog boxes help you enter data guickly

and accurately. Enhanced storage and retrieval lets you call up project data so it can be automatically incorporated into

new documents. The software uses the standard
Microsoft® Word "track
changes" function thoughout. Plus, variances from
AIA standard contract
language in any document
can be displayed in a
special report. It's all here.

And it's all easy. See for yourself. Simply download the software at www.aia.org. For more details call 1-800-365-2724.









PITTSBURGH CORNING PRESENTS

From translucent to opaque: Architect: Smith, Hinchman & Grylls, Inc. Accessing the unique design dynamics of glass block

Glass block is a unique building material. It has a dynamic relationship with light — both natural and artificial. As light changes so do the material's appearance and the surrounding environment. A great range of light and privacy is available depending on the pattern and transparency of the glass block. Used creatively, this building material can produce dramatic aesthetic effects.

CONTINUING EDUCATION



Use the learning objectives below to focus your study as you read From Translucent to Opaque: Accessing the Unique Design

Dynamics of Glass Block. To earn one AIA/CES Learning Unit, including one hour of health safety welfare credit, answer the questions on page 197, then follow the reporting instructions on page 246 or go to the Continuing Education section on archrecord.construction.com and follow the reporting instructions.

LEARNING OBJECTIVES

After reading this article, you should be able to:

- · Identify the structural properties of glass block when used as a building material.
- · Understand the unique performance abilities of glass block, such as fire resistance, heat and light transmission, sound resistance, vandal resistance, and earthquake resistance.
- Grasp some of the economic and aesthetic implications of specifying glass block in specific building projects.

The transparency of light depends on the pattern, type, and size of glass block used. The result is maximum light transmission to increasing degrees of privacy, diffraction or refraction. Even with the most opaque block, or using glass blocks as accent pieces, the result is the same — a visual connection from inside to out, or connecting to inside spaces. This sensory stimulant offers more than just aesthetics — it is considered a necessary component of a psychological and physiological healthful living and working environment. This brick made of glass also provides energy efficiencies, sound control, security and even visual texture.

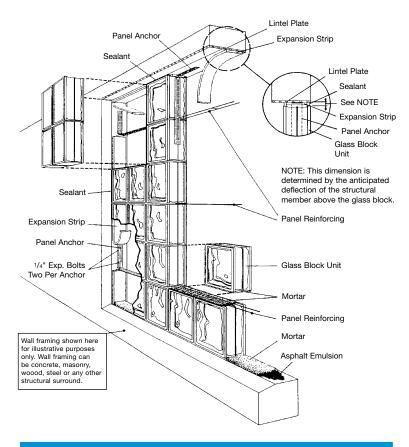
Glass block can be used in residential as well as commercial projects, as non-load bearing walls, windows, or partitions. An astonishing range of applications is possible with a corresponding variety of aesthetic results. Consider some interior uses: as a contemporary shower stall, a kitchen island, a backsplash in the kitchen, or as the sidelights at the front door. Yet, before building aesthetics and even design can be considered, it is crucial to become familiar with the technical properties of glass block. Working with glass block requires a certain level of skill and a thorough understanding of the material.

STRUCTURAL PROPERTIES

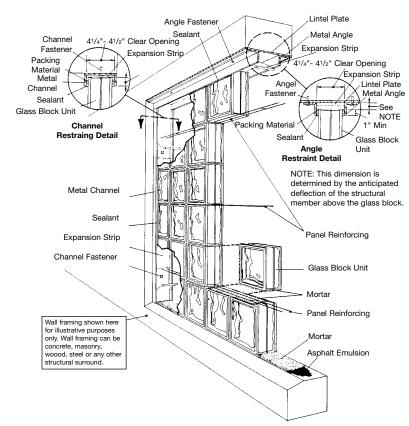
Glass block is manufactured through a simple, yet exacting process. Silica sand, soda ash, and limestone are mixed and melted in tanks heated to 2,300 degrees Fahrenheit. From those tanks a precise amount of molten glass is poured into a half-block mold. Two halves are sealed together, creating a partial vacuum within the unit, and then fed into an oven to slowly cool and, in the process, strengthen. This is the annealing process. Each block is then treated with a special edge coating of polyvinyl butyral to increase mortar bond and allow for expansion and contraction. Each block is tested for clarity and consistency.



Panel Anchor Construction



Channel-Type Restraint Construction



The unit can be hollow or solid and come in a variety of sizes, shapes, patterns, and textures. The most commonly used units are square (6-, 8-, or 12-inch sizes). Rectangular units (4x8-inch and 6x8-inch) are also available, as are bull-nosed edge blocks for finishing horizontal and vertical panels, and various corner and angular blocks.

What makes the choice of block all the more complex — and delightful — is the wide range of patterns. Clear block with its smooth face offers high visibility and light transmission. Wavy and fluted patterns allow for moderate levels of visual privacy while maintaining high light levels. Even greater privacy comes with stippled, diamond, and tightly ribbed designs. Fibrous glass inserts are also available to provide maximum privacy and further temper light and heat transmission.

Generally, two thicknesses are available. The standard 3 7 /8-inch glass block includes the largest selection of patterns, sizes and shapes. Each 3 7 /8-inch thick glass block is designed to provide stability and durability, as well as high insulation values, sound transmission, and fire resistance ratings. Thinner 3 1 /8-inch block is specifically designed for prefabricated panels of limited size, particularly windows.

In exterior applications, maximum wall areas are based on design wind pressure. Twenty pounds per square foot is a commonly accepted value for wind load resistance for wall construction. The maximum area for exterior panels constructed of standard block is 144 square feet, with a maximum height of 20 feet or a maximum width of 25 feet. This panel is designed to withstand a 20 psf wind load — equivalent to about a 78-mph wind — with a 2.7 safety factor. If larger panels are required, horizontal and/or vertical stiffeners or shelf angles and expansion joints need to be incorporated to maintain the maximum areas recommended per component panel. Design of these structural members must be based on the design wind load and to an L/600 deflection (where L equals the distance between supports).

Interior walls are designed to a lateral load of 5 psf. Interior glass panels are permitted to be larger (up to 250 square feet) than similar exterior panels because of the lower load levels.

Non-Load Bearing. Sometimes referred to as "bricks," glass blocks do not have the load-bearing capabilities as do other masonry products. In fact, glass block can only carry the load of its own weight. Therefore, where panels are inserted into openings, provisions must be made to support the construction above. The available structural support systems assure that the load from the surrounding wall is not transferred to the glass panel and that the possible deflection of the supporting members does not crack the panel.

At the same time, adequate provision must be made for differential movement between the glass and the surrounding wall. It is recommended that expansion joints in the surrounding wall be located at the sides and top of each glass panel. This will isolate the panel and prevent a movement crack in the wall from projecting through the glass panel.

Mortar considerations. Unlike other masonry products (i.e., brick, concrete block, etc.), glass block is non-porous and does not absorb any moisture. Because of this, the consistency of glass block mortar must be stiffer (like peanut butter) than the wetter mortar used with other masonry products. All head and bed joints must be completely filled with mortar, and all joints struck smooth to prevent penetration and migration of moisture.

All model building codes allow the use of Type "S" or "N" mortar with glass unit masonry construction. Type "S" mortar is recommended for exterior applications. Type "S" consists of 1 part Portland Cement, $^{1}/_{2}$ part lime, and sand equal to 2 $^{1}/_{4}$ to 3 times the amount of cementitious material (cement plus lime), all measured by volume. (For exterior glass block panels, an integral type waterproofer is recommended.) No antifreeze compounds or accelerators should be used.

During final cleaning, common mortar-removing chemicals (muriatic acids of any strength) should not be used. Not that these chemicals are detrimental to glass; however, if they are strong enough to remove mortar off the faces of the block, they are also strong enough to remove the thin cement/lime film off the mortar joints, thereby exposing the sand aggregate. Rough joints such as these are highly susceptible to water intrusion.



Panel reinforcement. Horizontal joint reinforcement is important to control cracking due to expansion and contraction. This joint reinforcement should be spaced no more than 16 inches on center and extend horizontally the length of the panel. Hot-dipped, galvanized, 9-gauge steel, ladder-type reinforcement is made of two parallel wires with butt-welded cross wires at regular intervals.

Joint reinforcement should also be placed in the bed joint immediately above and below openings in the glass block panel. For curved walls, the inner wire is cut periodically so the reinforcement can be bent to the radius of the curve. The reinforcement is pressed into the partially filled mortar joint, then covered with the remaining mortar and trowelled smooth. Mortar joints should not be furrowed.

Expansion strips, made of dense fibrous glass, polyethylene, or mineral wood replace mortar at the jambs and head and at intermediate structural locations to allow for panel expansion and contraction.

Panel framing. Three methods for framing glass block panels are recommended to accommodate lateral support along the top and sides of each panel — panel anchor, channel, and chase systems. These supports are designed to resist the applied loads, or a minimum of 200 pounds per lineal foot of panel, whichever is greater.

Panel anchors: Panel anchors tie glass block panels into the surrounding frame at head and jamb locations. Anchors are used along the jambs and at the head, or they can be used in combinations with channel construction where one type of detailing is at the jambs and the other at the head. Anchors are normally placed a maximum of every 16 inches on center. This means that for an 8-inch block, panel anchors would be placed in every other course.

Channel framing: Either a metal channel or metal angles combined to form a channel can be used. The channel opening (for a nominal 4-inch-thick block) must be 4 1 /4 inches to 4 1 /2 inches wide by a minimum of 1 3 /8 inches deep to allow for a 1-inch minimum recess of glass block into the channel and for placement of the expansion material inside the channel. It is critical that the channel opening be square, not tapered as in standard channels, so as not to pinch the edges of the glass block. The oversized opening allows the insertion of packing material and sealant between the recessed faces of the glass block and channel legs.

Chase method: A recessed chase can be inserted into concrete or masonry jambs and head, eliminating the need for anchors or metal channels. The dimensions described must be similar to those described above for metal channels.

Expansion joints. To accommodate movement of the glass, expansion joints at least ³/8-inch thick are required along the top and sides of glass block panels. These joints are filled with a resilient material such as polyethylene, which allows the panel to expand and contract. In exterior walls, joints must be well caulked to prevent water penetration.

At the bottom of the panel, a water-based asphalt emulsion is placed on the sill prior to laying the first mortar bed. This provides a slip plane for the panel and also prevents water from being drawn out of the glass block mortar by absorbent sill materials, such as concrete, brick, wood, or other porous products.

Curved walls. Curved panels require additional structural support where the curved section joins a straight section and at inflection points in multi-curved walls. One method is to connect the panel to a structural member with panel anchors. Installing a steel plate in a vertical head joint can provide a less visible support. Also, panel reinforcing should be modified to follow the contour of the curve by periodically cutting the innermost parallel wire and bending appropriately.

The inside minimum radius of a curved wall is influenced by the size of block being used. Creating a tighter curve means creating a thinner inside joint, which is not recommended, and a thicker outside joint, which may not be aesthetically pleasing.

PERFORMANCE

These unique properties of glass block translate into special performance characteristics regarding fire resistance; resistance to surface condensation, light, heat, thermal and shading performance; sound transmission; and earthquake resistance.

Fire-resistance. Presently, no glass block assemblies qualify as fire-rated wall assemblies. Unlike the wall assembly test that measures a material's integrity, stability and thermal transmission, the glass block window test only determines the ability of the assembly to remain structurally sound and prevent passage of smoke and other noxious fumes during the fire test. Therefore, all assemblies must meet standards set for windows (ASTM E 163) rather than walls (ASTM E 119).

All UL fire-rated glass block on the market meets a 45-minute or longer duration test. Thicker faced and solid units are available with ratings of 60 minutes and 90 minutes. Basically, the window assembly test consists of exposing a panel to a fire under controlled temperature conditions in a furnace. The panel is removed from the furnace after 45 (or 60 or 90) minutes and immediately subjected to a standard water hose steam test to determine impact and thermal shock effects. A glass block window assembly passes the hose stream test if at least 70 percent of its glass block do not develop openings through both faces of the block.





Top: Lawrence College, Appelton, WI Bottom: Scioto Downs, Columbus, OH / Architect: Kellam and Associates, Inc.

For curved construction, 45-minute fire ratings can be obtained provided that the maximum allowable curvature does not exceed a ratio of 2:1 with respect to length of radius to length of assembly width (i.e., chord length), and only installed within masonry fire-rated walls.

Surface condensation. Resistance to surface condensation is considered impressive for hollow glass block because of the double face and partial vacuum construction of hollow glass block. In fact, standard glass blocks are considered condensation-free to minus 15 degrees Fahrenheit and thin blocks to minus 8 degrees Fahrenheit. This compares to a single-glaze flat glass, for which condensation can occur when the exterior temperature reaches 33 degrees Fahrenheit.



Light and heat transmission. While light transmission in glass block is nearly equal to that of flat glass, its thermal values are much higher.

For example, the following figures apply to light transmission:

- Flat sheet glass 90 percent of visible light that strikes is transmitted
- Solid glass block 80 percent is transmitted
- Standard and thin block 75 percent
- *Tightly ribbed patterns* 50 percent
- Fibrous glass inserts and thick-faced block 50 percent to 55 percent
 As the thickness of the glass block increases, so does heat transmission
 values (U values):
 - Sheet glass U-value = 1.04
 - Solid glass block U-value = 0.87
 - Thin block U-value = 0.57
 - Standard block U-value = 0.51

Thermal resistance, or R-value, is the inverse of U-value. Regarding R-value, glass block can more than double the resistance of single-glazed, ¹/8-inch-thick plate glass. The solid glass block R-value is 1.15, while the ¹/8-inch-thick plate glass value is 0.96. With hollow glass block and its inherent partial vacuum, a jump in R-value occurs: The R-value of thin glass block is 1.75 and the R-value of standard glass block is 1.96.

The differences between the shading coefficient of glass block and flat sheet glass is also significant. Thin glass block can reduce the shading coefficient of

1.00 for $^{1}/8$ -thick flat sheet by 35 percent to 0.65 (and down to 0.45 for tightly ribbed patterns). Contributing to this, experts say, is the louvering effect of glass block's horizontal mortar joints, which helps reduce light transmission from the higher sun. The size and orientation of the block can, therefore, affect the amount of shading that occurs.

Sound transmission. Sound transmission class (STC) is a rating that provides an estimate of the sound-absorbing performance of the partition for general building design purposes. The rating is designed to correlate with subjective impressions of the sound insulation provided against the sound of speech, radio, television, music and similar sources of noise in offices and dwellings. STC value represents an average of sound transmission losses between the 125 Hz and 4,000 Hz frequencies.

The sound-reducing characteristics of glass block are most notable in the hollow block with its partial vacuum (35 STC to 40 STC). With thick-faced and solid block, the STC is 48 and 53, respectively. This compares with about 29 STC for flat sheet glass (1/8-inch thick), 45 STC for single wythe 4-inch brick wall and 50 STC for 6-inch solid c.m.u. wall system.

Impact resistance. Glass blocks are inherently stronger than conventional glass because of the thickness of the faces and the mortar that binds the blocks together. As a result, glass blocks are more difficult to break and, therefore, provide resistance and are a deterrent to forced entry and vandalism.

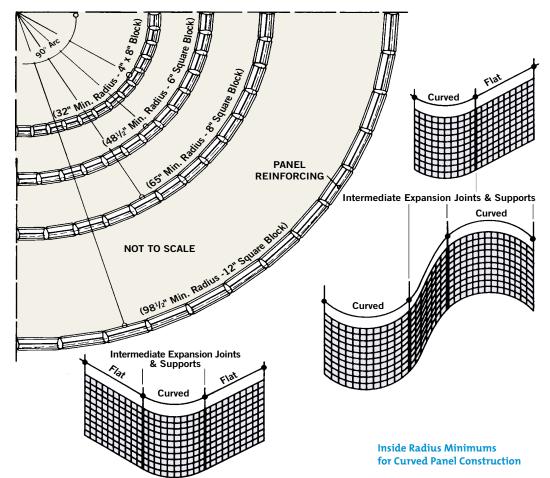
Solid 3-inch glass block units provide the greatest resistance to breakage

and are ballistics-tested and qualified to UL levels 1, 2 and 6. Even greater resistance to forced entry can be achieved by using metal grid systems that accommodate the solid units.

In the case of mortared systems, single blocks can be replaced at minimal expense compared to conventional glass, which requires replacement of the full pane or panel.

Earthquake resistance. Glass block panels inherently have two attributes that make them safe in earthquakes. One is their rigidity relative to a tall building's rigidity. When used in tall buildings, the glass block panels experience earthquake motions that cycle back and forth very slowly relative to the vibrational frequency of the glass block. Thus, the glass block's ride during an earthquake is a smooth ride. The building acts like the soft shock absorbers in cars that soften passengers' ride from the irregular imperfections in the road.

The second attribute of the glass block is the rigidity of the glass block panel relative to the rigidity or short buildings or residences. The critical vibrational frequency is greater than the more severe vibrational frequency of the earthquake ground shaking. Therefore, the g-forces from the earthquake are not amplified or turned into the ground motion as other architectural items such as chandeliers or bookshelves.



CLICK FOR ADDITIONAL REQUIRED READING

The article continues online at:

archrecord.construction.com/resources/conteduc/archives/0408pitt-1.asp

To receive AIA/CES credit, you are required to read this additional text. For a faxed copy of the material, contact Pittsburgh Corning Glass Block Technical Service at (800) 871-9918. The following quiz questions include information from this material.



AIA/ARCHITECTURAL RECORD CONTINUING EDUCATION Series

LEARNING OBJECTIVES

- · Identify the structural properties of glass block when used as a building material.
- Understand the unique performance abilities of glass block, such as fire resistance, heat and light transmission, sound resistance, vandal resistance, and earthquake resistance.
- Grasp some of the economic and aesthetic implications of specifying glass block in specific building projects.

INSTRUCTIONS

Refer to the learning objectives above. Complete the questions below. Go to the self-report form on page 246. Follow the reporting instructions, answer the test questions and submit the form. Or use the Continuing Education self-report form on *Record's* website—

archrecord.construction.com—to receive one AIA/CES Learning Unit including one hour of health safety welfare credit.

QUESTIONS

- **1.** What is the maximum square footage for an exterior wall built of standard glass block without the use of horizontal and/or vertical stiffeners or shelf angles and expansion joints?
 - **a.** 4 square feet
 - **b.** 12 square feet
 - c. 144 square feet
 - d. 350 square feet
- **2.** Since glass block is nonporous and does not absorb any moisture, the consistency of the mortar used must be?
 - a. Wet
 - **b.** Soft (like butter)
 - **c.** Stiff (like peanut butter)
 - d. Dry
- **3.** What should horizontal joint reinforcement do?
 - a. Control cracking due to expansion and contraction
 - **b.** Be placed no more than 16 inches on center and extend horizontally the length of the panel
 - **c.** Be pressed into the partially filled mortar joint, then covered with the remaining mortar and trowelled smooth
 - **d.** All of the above

- **4.** Two of the three panel framing methods include panel anchors and channel framing. The third method is?
 - a. The plug-in method
 - **b.** The running method
 - c. The catch method
 - d. The chase method
- Curved panels require additional structural support where the curved section joins a straight section and at inflection points in multi-curved walls.
 - a. True
 - **b.** False
- **6.** All UL fire-rated glass block on the market meets a 45-minute or longer duration test meeting what standard?
 - **a.** ASTM E 163
 - **b.** ASTM E 119
 - **c.** ASTM E 02
 - **d.** ASTM E 30
- Glass block can more than double the thermal resistance of single-glazed, 1/8-inch-thick plate glass.
 - a. True
 - **b.** False
- **8.** Solid 3-inch glass block units that have been ballistics-tested and qualified provide what level(s) of ballistics?
 - a. No resistance
 - **b.** UL level 1
 - **c.** UL levels l and 2
 - **d.** UL levels 1, 2, and 6
- **9.** To evenly light glass block with "wall washing" techniques, the light source should be placed how far in front or behind a glass block panel?
 - **a.** 1 inch to 3 inches
 - **b.** 6 inches to 12 inches
 - c. 12 inches to 18 inches
 - **d.** 1 foot to 2 feet
- 10. In commercial projects, what are the rewards of using glass block besides aesthetics?
 - a. Reduce vandalism
 - **b.** Reduce construction costs
 - c. Reduce lighting costs
 - **d.** All of the above

About Pittsburgh Corning

Pittsburgh Corning is a manufacturer of applied glass technology and systems. Located in suburban Pittsburgh, the company has been a major producer of glass block for commercial and residential use since 1937.

The glass block products are the culmination of more than 60 years of expertise and innovation in designing and manufacturing glass block. The crystal clear glass is designed to meet and exceed an extensive series of internal and industry quality control standards including

ISO – 9001:2000. A wide variety of Pittsburgh Corning glass block patterns, shapes, and sizes, and the full line of proven accessories encourages the design of majestic curves and bold waves as well as elegant design touches.


For more information on glass block products, contact the Pittsburgh Corning Glass Block Resource Center at (800) 624-2120 ext. 700; or visit the website at www.pittsburghcorning.com.



(800) 624-2120 ext. 700 www.pittsburghcorning.com

CIRCLE 78 ON READER SERVICE CARD OR GO TO WWW.LEADNET.COM/PUBS/MHAR.HTML

Inner strength.



From the outside CarbonCast™ precast components don't look like anything special. The difference is the C-GRID™ on the inside: an innovative carbon fiber reinforcing technology that makes CarbonCast architectural and structural systems lighter, stronger and more durable than conventional precast—at no additional cost. And because they're lighter in weight and inherently energy efficient, CarbonCast components are also greener. CarbonCast is brought to you by AltusGroup—precast industry leaders guaranteeing coast-to-coast delivery, consistent quality and uniform design standards no matter where your project is located. For more information call 880-GO-ALTUS or visit our web site: www.altusprecast.com.















E C-GRID

C-GRID is a trademark of TechFab, LLC



he world's leading architects and builders select natural Indiana Limestone for monumental structures that inspire and endure. For nearly a century, Indiana Limestone Company has been the source for high quality Indiana Limestone—the most widely used building stone throughout the nation. Here are the reasons why:

Natural Beauty.

■ The distinct, natural beauty of Indiana Limestone is readily apparent when set in place and it ages gracefully with a natural patina.

Versatility.

■ Indiana Limestone enhances a variety of architectural styles from contemporary to traditional. It is unmatched in its ease of shaping and versatility of finish.

Durability.

■ In continuous use since 1827, Indiana Limestone has stood the test of time. Major buildings such as the Biltmore Estate (over 110 years in use) prove the durability of the product.

Cost Effective.

■ Providing long term value, Indiana Limestone—The Nation's Building Stone has always been cost effective and virtually maintenance free.

Consistency.

■ The ability to match product for future expansion is evidenced by the National Cathedral in Washington, DC where the initial stone was laid by Teddy Roosevelt in 1907, and the final stone set in 1990. Throughout an 83-year span, the Indiana Limestone industry has provided a consistent match of stone.

Be inspired. Choose Indiana Limestone, because great projects require great materials.



www.IndianaLimestoneCompany.com







Bisecting geometric shapes articulate a new vision in building mounted illumination.



CIRCLE 81 ON READER SERVICE CARD OR GO TO WWW.LEADNET.COM/PUBS/MHAR.HTML



PHOTOGRAPHY: © FRANK OUDEMAN

Lighting

From a workplace in Tokyo to a nightclub in New York City, lighting supports the illusion of infinite vistas

BRIEFS

A survey of light-emitting diode specifiers reports that while architects, lighting designers, and engineers say they are now more likely than before to use LEDs, bringing down costs and increasing white-light output remain concerns. The 136-page study, conducted by Zing Communications, surveyed 3,225 specifiers. For information, go to www.lightsearch.com.

Lightolier is celebrating its centennial in 2004. Originally incorporated as the New York Gas Appliance Company by Austrian immigrant Bernhard Blitzer, the manufacturer was an innovator in early fluorescent designs, flexible fixtures, and track lighting, and this year introduced its next generation of HID lighting. Consultant Dan Blitzer, great-grandson of the founder, has written a history of the company, including a time line of technical innovations. Go to www.lightolier.com.

CONTENTS


- **203** Creative Uses
- **CAD Center, Tokyo** Satoshi Ohashi; Lightdesign
- 211 Discovery Communications, Silver Spring, Md. Smith Group
- 214 Powder, New York City Focus Lighting
- **221** Lighting Products

he CAD Center in Tokyo is not your average workplace. The domain of a fast-growing business that has branched out from architectural computer graphics to specialties that include virtual-reality simulation, the facility presents a brave new world filled with imaginative images and some seemingly boundless vistas. Working with consultant Hiroyasu Shoji of Lightdesign, architect Satoshi Ohashi has designed public and meeting spaces that welcome clients into an ethereal realm imbued with low-level, dramatic illumination. Guests can follow a zigzag of blue fluorescent light along its way across a ceiling, stand before a glowing blue presentation wall slashed with red lasers, or lose themselves in a virtual-reality theater whose ceiling and floor seem to merge and eliminate a horizon line—with the help of lighting and carefully positioned projection screens.

Designer Karim Rashid and consultant Paul Gregory of Focus Lighting, who previously collaborated on the Morimoto restaurant in Philadelphia [RECORD, November 2002, page 164], have teamed up again to design Powder, a New York City

nightclub that weds constantly changing lighting with adventurous, amorphous forms (right). Here, too, there is a fluidity of light and space at play. An arcing perimeter wall, lit by MR16s fitted with dichroic filters, creates the illusion of a boundless sky.

Colorful illumination also distinguishes the Discovery Communications headquarters in Maryland, designed by SmithGroup. Its architectural forms are not as otherworldly as those of Powder or CAD Center, yet the complex presents a dynamic visual presence



benefiting from exterior lighting by LEDs and metal halides. The fixtures enhance the lines of a tower and sweeping roof, while drawing the eye inward to interior surfaces visible through glazing. And besides its use of new lighting sources, SmithGroup is also breaking new ground regarding collaboration. Since 1997, the firm has supported an in-house lighting practice headed by Rodrigo Manriquez and Jeff Gerwing, who were both trained as architectural engineers. Frequent collaborators with SmithGroup architect colleagues, the four-person team in Detroit also consults on projects designed by outside firms. Currently working on everything from sports stadiums to museums, the studio has grown into a valued resource close at hand. William Weathersby, Jr.

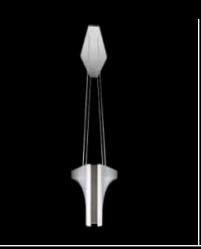


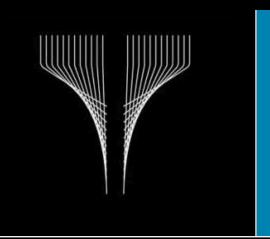


A dynamic sculptural form resulting from graceful arcing lines that trace a ruled surface.

Elegance and performance enhanced by the slender icable power/suspension system.

Designed by Lewis. Tsurumaki. Lewis






Rotare

Ivalo Lighting Incorporated 2300 Computer Avenue, Suite I-2 Willow Grove, Pa 19090 Tel (215) 830-1408 Fax (215) 659-1006 www.ivalolighting.com

BARRETT/HEDRICH BLESSING PHOTOGRAPHY: © CHRISTOPHER

Creative Uses



Indirect illumination enhances an office's lobbies and retail corridor

Seeking to improve the rentalmarket attractiveness of a 2-millionsquare-foot, 1980s office complex in downtown Chicago, client Equity Office Properties commissioned IA Interior Architects to renovate the ground-floor public spaces of the complex's two adjacent buildings on Wacker Drive. More than 25,000 square feet of lobby space, connected by a retail corridor, required a face-lift. Lighting orchestrated by consultant Stefan Graf, principal designer of Illuminart, was a central element of the makeover.

A key objective of the project was to secure the renewal of a 600,000-square-foot lease for the anchor tenant, the Mercantile Exchange, during a market downturn. "The entire complex lacked a unifying identity," says principal architect Tom Powers. "We wanted to enhance the sense of arrival for guests and tenants."

Another concern, he says, was to upgrade lobby security while allowing its mechanics and operations to remain unobtrusive. Rounding out the program, existing retail tenants wanted to dress up the corridor of shops to attract more business.

Indirect lighting drives the new ambience. "The existing illumination was mostly from downlights that created pools of light and shadow," Graf says. "We used lighting to indirectly wash the vertical architectural surfaces so pedestrians can clearly identify visual cues and easily navigate through the space."

In the retail area, curved white drywall canopies lower the scale of the ceiling in front of the stores on both sides of the corridor. Light boxes that display colorful commercial images are incorporated into canted steel columns that frame each store. Two 40-watt compact fluorescent fixtures are concealed within the top of each column, casting illumination on the canopies above. Light from these fixtures is brighter than the surrounding illumination and creates a glow above the graphic images. Though some light is reflected off the ceiling, the effect is subtle, and brightness is centered along the storefronts.

Atop each storefront, horizontal panels of translucent glass, framed by stainless steel, conceal linear fluorescents that provide

Metal halides and fluorescents are among fixtures lighting the retail area (left), reception lobby (below), and security stations (bottom).



additional ambient light.

Recessed downlights placed in the corridor's uppermost ceiling, which has new, reddish acoustical tile, were fitted with long-life PAR20 metal-halide lamps housed in adjustable fixtures.

In the elevator lobbies, new acrylic numerals sit atop steel platforms to identify the complex's two addresses, 10 and 30 South Wacker Drive. Concealed fluorescent strips make them glow. Nearby, each security station is a collage of wood and translucent, backlit panels edged in steel. The units have the look of sculpture, attractively masking a sometimes laborious inspection and entry-approval process. William Weathersby, Jr.



A zigzagging line of fluorescents leads guests into the Media Space, creating an illusion of expansiveness within the below-grade facility (below and ceiling plan, right).





At CAD Center, Satoshi Ohashi and Lightdesign create new offices in Tokyo that mirror the city's kinetic energy



By Leanne B. French

hen commissioned to design a new 14,700-square-foot headquarters for CAD Center, a multimedia technology company in Tokyo, architect Satoshi Ohashi found inspiration in the kinetic, light-box energy of the surrounding streetscape. The progressive spirit and growth of the company, which has expanded its specialty from architectural computer graphics to include virtual reality, Web design, and digital visualization, reminded the architect of an urban microcosm—vibrant and in flux. Reflecting upon this metaphorical link between client culture and city, Ohashi set out to transform three floors of standard-issue office space into a self-contained, glowing metropolis.

Seeing his role akin to that of a city planner, Ohashi says he focused on "infrastructure and lines of flow" to support the company's workforce of 120 employees and to allow for inevitable changes and growth. Built in four phases, the headquarters encompasses a first floor with an entry lobby, administrative space, and a gallery to showcase the company's projects. A creative studio on the second floor houses computer graphics workstations, while a below-grade-level Media Space buzzes with high-tech presentation rooms, a motion gallery, and a virtual-reality theater.

Both cleverly practical and unexpectedly illusory, the office landscape encourages mobility and creativity. Plug-and-go workstations accommodate changing project teams, while enclosures seem fluid with sliding doors, "graffiti walls" for jotting down ideas, and wall planes curving upward to meld into ceilings. Above it all, lighting elements travel in contours that, like routes traversed on an urban superhighway, seem to direct workplace circulation.

Lighting consultant Hiroyasu Shoji of Lightdesign teamed with Ohashi on illumination that is both "welcoming and unusual," he says, not unlike CAD Center's virtual creations. At the entry, recessed blue linear fluorescents create a mysterious, intriguing ambience. Halogen spotlights in the gallery nearby draw visitors toward computer graphics projected on acrylic panels that function as multimedia canvases. A "Sky Wall" illuminated in blue, the company's signature color, sets the mood, particularly at night, when the glowing space is accented by slashes of red laser light. "The blue creates a cooler, perhaps 'digital' sense of space and depth," says Ohashi, "at times conveying the feeling of the sky within an interior environment."

On the second floor, a "cyber city" of computer workstations is connected by a continuous vellow, S-shaped border overhead that integrates power cables and equipment for lighting and sound. Here, architectural elements are mined for multiple purposes: Walls function as both partitions and surfaces for projecting digital video, overhead steel storage lockers display print graphics, and sliding acrylic panels can be flipped to become marker boards. High-color-temperature (8,000K),

Leanne B. French is a freelance writer based in New York City. She frequently writes about lighting and interiors for RECORD.



high-output (1,000 lux) blue fluorescents and mini-halogen pinlights illuminate the general work areas. Each workstation is also lit by a clip-mounted lamp designed by Tolomeo Pinza.

A virtual landscape unfolds in the basement-level Media Space. A zigzagging brushstroke of continuous light along the ceiling leads visitors toward the virtual-reality theater, motion gallery, and presentation rooms. The meandering course of curved fluorescent tubes, complemented by walls edged with light rails, lends a sense of expansiveness to the below-grade space, which measures 24 feet wide by 92 feet long. Halogen spotlights and pinlights are on presets to create varied moods.

To support participants' virtual-reality experience within the Media Space, hardware wizardry is concealed within the infrastructure, and screens are placed precisely. A subtle, almost imperceptible downward slope in the ceiling, paired with an upward pitch of the floor in front of the virtual-reality screens, creates the illusion that the intersecting edges of the walls, ceiling, and floor disappear. Through such carefully planned architectural gestures enhanced by lighting, Ohashi and Shoji have transformed this everyday technology workplace into a dramatic, soaring, self-contained world. ■

Project: CAD Center, Tokyo Lighting designer: Lightdesign-Hiroyasu Shoji, principal lighting designer; Michiko Yokota Architect: Satoshi Ohashi Architecture—Satoshi Ohashi, principal architect; Miki Agata, Hiroshi Amano, project team

Sources

Fluorescents: NIPPO; Mitsubishi/Osram

Halogens: Ushio Spax; Ardee Light Desk lamps: Yamagiwa/Artemide **Lighting controls:** Lutron

For more information on this project, go to Projects at www.architecturalrecord.com.





WET LOCATION DOWNLIGHTS

Lucifer's Naiad is small, graceful...and rugged. The new Naiad Polymer is machined in solid polymer and reinforced with stainless steel, making it impervious to wind, weather and the corrosive effects of salt water. The Naiads are versatile, low-profile downlights adjustable to 45° and perfectly suited for showers, baths, steam rooms, under eaves, and other beachside applications.



Naiad Polymer Round



Naiad Polymer Round (only)
Patent application pending



Naiad Stainless Square



Naiad Stainless Round

Tuneable[™] Lighting

LUCIFER

LIGHTING COMPANY

7 CIRCI

CIRCLE 83 ON READER SERVICE CARD OR GO TO WWW.LEADNET.COM/PUBS/MHAR.HTML



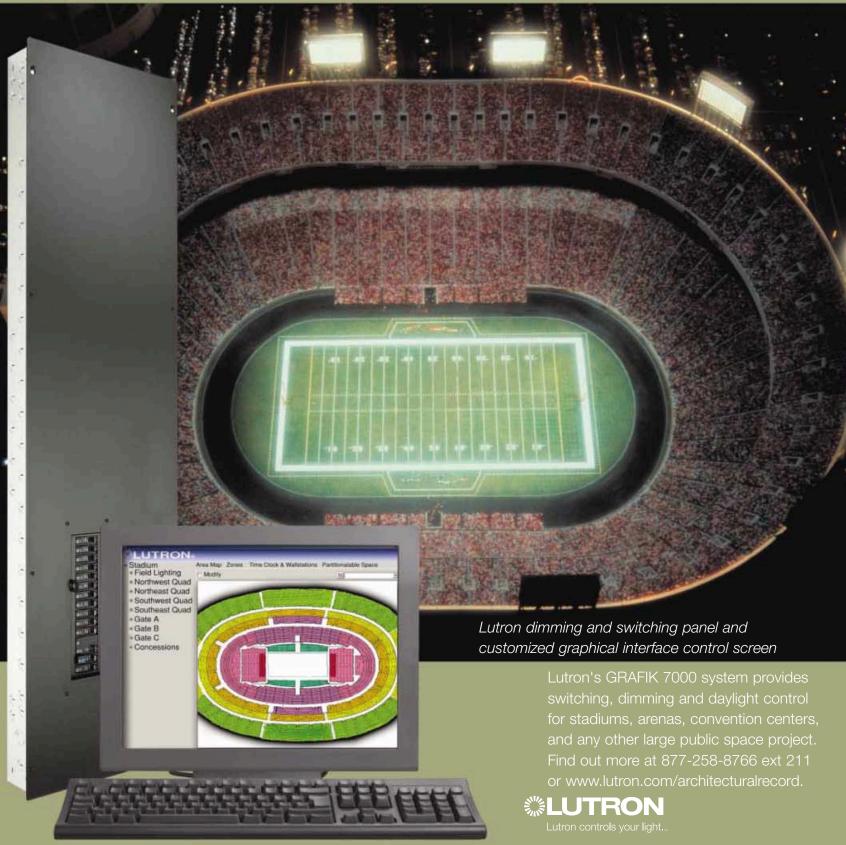


Gardco site luminaires flow from poles, effortlessly, minimally, elegantly. The styling is confident, subtle, satisfying from every vantage. Their illumination is uniform, glare-free, site-specific. From 10' to 40', 50 to 1000 watts, Gardco designs are thoughtfully proportioned for roadways, parking lots and pathways and are the original high performance luminaires.



Complete lighting control solutions for stadiums and arenas

With Lutron's flexible and reliable lighting control system, you can control the lighting throughout an entire stadium or arena. The system is easily customizable so that event after event, you can create excitement in the seats, and confidence in the control room.





SmithGroup bathes the **Discovery Communications** headquarters in changing color with the newest sources

By Charles Linn, FAIA

ynthia Johnson, AIA, of SmithGroup, describes the site of the new world headquarters for Discovery Communications in Silver Spring, Maryland, as a linchpin in the revitalization of this Washington, D.C., suburb. Its corner-lot location links a busy regional transit hub with one of the town's most important zones for offices and retail, so thousands of commuters pass it every day. "We knew this building would become an icon for the community, as well as for Discovery," says Johnson, the principal in charge of the project.

The expectation that the 580,000-square-foot building would become a local landmark meant the facade would have to do more than fade to black at night to remain center stage. And more than a static display of lighting was called for by a media company whose properties include cable offerings like the Discovery and Travel Channels.

"We used light to paint a picture," explains SmithGroup's inhouse lighting designer Rodrigo Manriquez. He and colleague Jeff Gerwing illuminated the curving forms along the roof line, the wall around the building's main entry facade, and an adjacent stair tower Discovery's headquarters was designed by SmithGroup, whose lighting team lit the facade with LEDs.

using several different lighting devices. Vertical stripes of color backlight the edges of the fivestory-high window wall, which projects out from the exterior surface of the curved frontentry facade. This light is furnished by rows of recently developed high-brightness LED lamps

that are sealed inside weatherproof housings. The illumination they create is concentrated by a series of linear parabolic reflectors and bounced onto the facade's reflective-metallic-finished steel panels.

The light that is visible inside the metal-mesh-covered stairtower windows is produced by a row of floor-mounted LED projector fixtures located under each window, and by strips with LEDs inside mounted over them. Both the interior and exterior fixtures house red, blue, and green LEDs. Almost any color of light can be made by individually varying the intensity of any of the three LED colors. A DMX-control system slowly cycles both the interior and exterior fixtures through five different scenes, each lasting about three minutes. The front





Metal-halide lamps illuminate the light tube (above two) used as a symbol of the oncecommon broadcast antenna. In the atrium, backlit stringers (right) make stairs appear to

float. Uplights in the floor of each landing light the underside of the platform above it.

surface of the stair tower is also grazed by blue metal-halide lamps in recessed inground uplights.

The tall, antennalike bar of lighted material mounted on the building to the right of the stair-tower windows is made of four lengths of proprietary plastic and aluminum tube, placed end-to-end. A special reflective film allows light from a metal-halide lamp, which is fed from the midpoint of each piece of tubing, to be reflected evenly along its length. The long life of the metal-halide and LED sources ease maintenance concerns while providing a colorful overlay to Discovery. ■

Project: Discovery Communications World Headquarters, Silver Spring, Maryland

Architect, lighting designer:

SmithGroup—David R. King, FAIA, design principal; Cynthia Johnston, AIA, project manager; Jeffrey Gerwing, Rodrigo Manriquez, lighting specialists

Interior designer: Gensler **Lighting programmer:** Washington **Entertainment Technologies**

Electrical engineer: Flack and Kurtz

Sources

Light tubes: TIR Systems LED cove fixtures, light panels:

Color Kinetics


Inground uplights: Hydrel Blue metal-halide lamps: Venture Lighting controls: Martin

Proscenium DMX

For more information on this project, go to Projects at

www.architecturalrecord.com.





Focus Lighting sprinkles a little bright magic over **Powder**, a nightclub designed by Karim Rashid

By Alice Liao

ccording to designer Karim Rashid, dancing in the dark is a thing of the past when it comes to urban nightclubs. While dimly lit spaces and megasize dance floors were the norm in the 1980s and '90s, Powder, a New York City venue designed by Rashid for the new millennium, has free-flowing interiors and luminous walls to create an environment that celebrates going out on a more intimate scale. With atmospheric, multihued lighting that wraps a variety of seating areas for lower-key social interaction, "Powder is something of the antithesis of what nightclubs are typically about," he says.

Vibrant illumination by Focus Lighting sets the mood for Powder and amplifies its dramatic architecture. "The lighting at Powder enhances the futuristic shapes of the interior and plays a major role in

Alice Liao is a freelance writer based in Teaneck, New Jersey. She is a regular contributor to the special lighting section of RECORD.

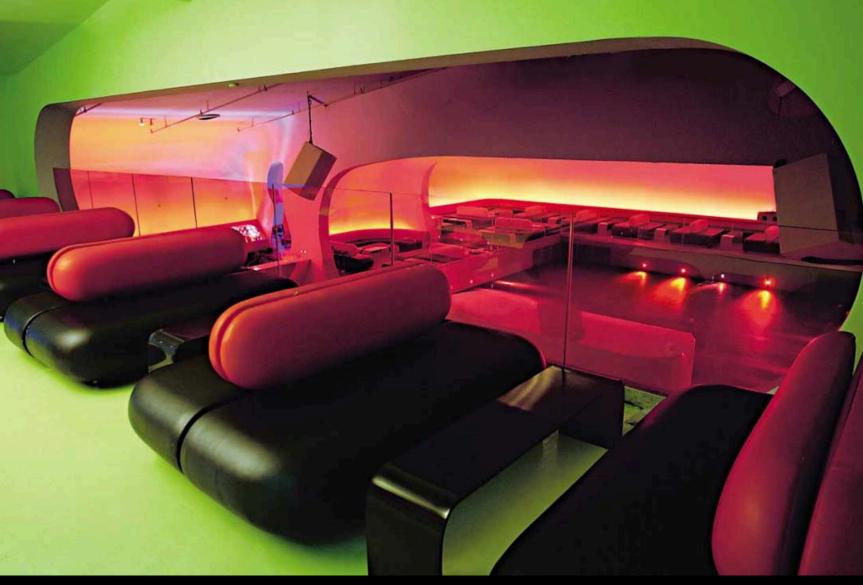
activating people's imagination, making them feel that they are moving into a different world," says principal lighting designer Paul Gregory.

Situated in New York City's Meatpacking District, the 11,000square-foot venue occupies the first floor of a 16,000-square-foot entertainment complex, which also includes a photography studio and a special events space. (The club itself has been a big draw for film and music companies renting the facility for premiere and launch parties.) Once a factory and later a garage, the raw space featured a pitched


Project: Powder, New York City Lighting designer: Focus Lighting-Paul Gregory, principal designer; Diana Ades, project designer; Gwen Grossman, assistant designer; Terrence Connolly, project manager


Interior designer: Karim Rashid-Karim Rashid, principal designer General contractor: Fernandez Construction

Electrical contractor: Mario Lozada



Dichroic filters and MR16 fixtures add punch and drama to the lime-green VIP lounge on the mezzanine level of Powder (opposite and above). Contrasts in color and intensity define the amorphous landscape of the club (right).





MR16 monopoint fixtures, fitted with color filters and concealed in ceiling coffers, bathe guests in amber light

(above). Glass pendants with halogen sources are randomly spaced to suggest stars (below).




roof and large trusses that made creating a futuristic environment a challenge, Rashid says. Further complicating the assignment was the project's tight budget. Although average building costs of a typical New York nightclub range from \$200 to \$250 per square foot, Powder was completed for a mere \$80 per square foot. "I almost thought it impossible," Rashid says.

The transformation from industrial site to hip nightspot was achieved with an architectural envelope that eschews sharp lines and corners for an overall amorphous feeling. While the layout of the club—bars

WITH MELDING, COLORED PLANES, "I WANTED TO DEVELOP A SPACE THAT FELT LIKE INFINITY," SAYS KARIM RASHID.

and lounges grouped around a central dance floor—may be familiar, the entire space is contained by an arcing perimeter wall that fuses seamlessly with the ceiling, giving the appearance of a boundless sky. Portals and whimsically shaped cutouts promote a spatial fluidity while contributing to Powder's ethereal ambience. "I wanted to develop a space that felt like infinity," Rashid notes.

Although an early schematic concept suggested illuminating the interiors with white or a faintly tinted light, in the end the design team opted for a dynamic scheme of saturated hues and shifting contrasts to alter the perception of the interiors. According to Gregory, immersing the



portfolio[™] EMH SERIES [Recessed Downlight]

A state of the art electronic ballast allows more light with lower power consumption. The EMH Series maintains excellent CRI, color stability, and long life of ceramic MH lamps over a wide range of input voltage fluctuations and between multiple fixtures. The EMH Series boasts long lamp life (9,000 - 15,000 hours). Center-beam optics in adjustables ensure maximum output with no flashback. With active safety features, the ballast automatically shuts off if it senses an end of lamp or voltage problem and resets when power to the ballast is switched off. With up to 95 lumens per watt these fixtures are ideal for large, high traffic indoor or outdoor areas.



shaper[™] 674

[Decorative Wall Sconce]

Shaper specializes in Standard, Modified and Custom Surface, Interior & Exterior Wall, Pendant, Bollard and Post Top luminaires. Our new 674 Wall Luminaire compliments commercial, hospitality and retail applications. The 674 housing and decorative trim are shown in solid brushed stainless steel and are available in many other materials and finishes. Available with linear T-5, high lumen CFL or incandescent lamps. Custom colors and design options such as perforated stainless or color inserts available upon request. Contact shaperlighting.com for more




RSA[™] PROFILE SERIES

[Machined Alumimun Track Fixtures]

MACHINED FIXTURES include such unique high-tech features as lockable horizontal and vertical aiming, auto-extending lamp holders, bayonet-action accessory bezels and front loading lamps and accessories. These products are 100% machined 6000 series aluminum construction and manufactured in the U.S.A. Standard finishes include white, black or natural aluminum which accents the quality of the craftsmanship. Machined Fixtures are available in both closed back and open back configurations. Both styles offer the same superior features but with an individual appeal. Low voltage and metal halide models are offered with integral transformers/ballasts.







Lighting the back wall, striplights behind the banquettes produce an even wash of light from floor to ceiling (left and below left). Colors shift in gradual fades. Mounted below risers, T8 fluorescents with color sleeves add sparkle to the bar (below right).





club in color "helps inspire clubgoers to feel a connection with the space."

In the entry stairway, guests are welcomed into a corridor whose walls have been painted pink and then accented from above with trackmounted MR16 fixtures. Tucked in a pocket at the rear of each stair tread, single-lamp T8 fluorescent strips with pink filters guide guests up the stairs while intensifying the mood.

Farther inside the club, vertical surfaces and the curved perimeter walls are bathed in smooth washes of colored light, reinforcing the illusion of boundlessness. Because the design concept required the back wall to be illuminated with fixtures concealed within the 10-inchwide trough behind banquette seating, mock-ups were conducted with a 10-foot-tall foam core model and plaster to determine the arc and finish of the wall and to find a lamp whose beam performance and reflector would ensure uniformity from floor to ceiling.

As a result, MR16 striplights equipped with red, green, and blue dichroic filters are integrated into the architecture to light the back wall, arches, and other vertical surfaces. The fixtures cycle slowly through a spectrum of colors, ranging from rich ambers and reds to lavender and turquoise. For the larger portal openings surrounding the dance area, color-changing wall washers lamped with metal-halide sources are recessed in the floor.

MR16s also add visual interest to the dance floor, where they are recessed in steps and along the edge of the floor. In a bar area, the fixtures suffuse a series of ceiling coffers with a golden glow. All MR16 lamps were specified with screw bases to facilitate maintenance.

"It's really the beauty of a sunset versus a starry night," says Gregory, comparing Powder to other clubs. "And you know how beautiful people's faces look in the pink and amber light of a sunset." ■

Custom MR16 socket strips: LitelabRecessed MR16 fixtures: Halo Framing projectors: Theatrical Square Lighting

Low-voltage linear lighting: Lucifer

Glass; High End Systems

Lighting Dichroic glass: F.J. Gray & Co. Fluorescents: Lamar Lighting; Mercury Lighting

Lamps: Osram Sylvania; GE; Ushio **Dimming controls:** ETC Lighting

Controls

For more information on this project, go to Projects at www.architecturalrecord.com.

INVUE



CIRCLE 87 ON READER SERVICE CARD OR GO TO WWW.LEADNET.COM/PUBS/MHAR.HTML



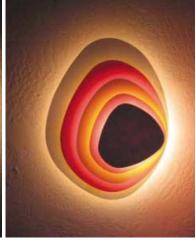
EVOLVED FORM, DETAILED DESIGN & SITE PERFORMANCE

ASCENT enhances the rectilinear form with a housing that blends effortlessly to traditional or ambitious architectural settings. Available in wattages up to 400 watt Metal Halide, Pulse Start Metal Halide and High Pressure Sodium. Also available in Compact Fluorescent.



Lighting Products





▲ Glowing landscapes

At this year's ICFF, blankblank launched the heliocentric lighting series, an extension of designer Rob Zinn's artwork based on a patented theory of reflective light. Zinn, who studied and taught at New York's Pratt Institute, has created surreal fixtures featuring layers of plastic and acrylic in elliptical shapes lit by 20-to-35-watt halogen lamps. All socket systems are UL-listed; the wall-sconce fixtures are planned to be listed as well. Custom colorways and sizes will be available for larger commercial orders. The company is currently developing a cylindrical floor and table light that will be available in modular sections. blankblank, Sacramento, Calif. www.blankblank.net circle 200





■ Modern Murano glass fixtures

Alt Lucialternative, founded in 1963 as an art glassworks, currently produces handblown-glass light fixtures that blend traditional and experimental techniques. The Moody S pendant (top), designed by Manuel Giuliano, features chrome-plated metal and a blown crystal diffuser, partly glazed in two different sizes. Alt Lucialternative's sister company, Muranodue, is also linked to Murano's ancient glassmaking tradition. Muranodue's Blade fixture (bottom) is available in two hanging-lamp versions and a wall version. Designed by Paolo De Lucchi and Giorgia Paganini, Blade features an aluminum frame and glassplate diffusers. Eurofase, Toronto. www.eurofase.com CIRCLE 202

▼► La bella luna

Oxygen Lighting's Lunetta family, produced in Spain, features a luminous frosted-glass sphere, a playful tribute to the moon. The pendant version (right) includes a thin, square, bent-steel-tube frame that looks as if it's floating in space on an angle, enclosing the 13½" glass orb. A thin aircraft cable runs down the center of the pendant from the canopy and holds the square frame with a satin nickel hook, while the pendant's cord is made to appear free-form. The Lunetta table lamp (below) is designed to be used as a small accessory item or luminous sculpture that can be placed on a shelf, desk, or table. The 6"-wide sphere sits off-center in a square metal cage on four legs. Oxygen, New York City. www.oxygenlighting.com CIRCLE 201





◄ Improving foreign relations

The LC-Euro Collection by Litecontrol features 16 products from four new European partners: Fagerhult of Sweden; Hacel of England; and Waco and Dark of Belgium. Made in the production facilities of the European companies, the lights are then shipped unassembled to the U.S., where Litecontrol reengineers and assembles every product to meet American standards. The Butt fixture from Waco (left) and the Juice light from Dark (below) are two examples of indirect/direct ADA-compliant wall fixtures available from the collection. Litecontrol, Hanson, Mass. www.litecontrol.com CIRCLE 203



Lighting Products

► The first member of the family

Rotare is the first in a series of five new families from Ivalo Lighting that will be introduced in the next 16 months. Designed by the New York Citybased architectural firm Lewis.Tsurumaki.Lewis, the direct/indirect pendant required a CATIA finite element analysis to successfully realize the demanding form. Rotare features a lustrous automotive paint surface and curves from a vertical at the ends to a horizontal in the center, following the sweeping rotation of a




ruled surface. Rotare was designed with two T5HO lamps and a frosted lens that diffuses the downward component of the light. Ivalo Lighting, Willow Grove, Pa. www.ivalolighting.com CIRCLE 204



Lumid partnered with the Friedmutter

Group of Las Vegas and Kaplan Partners Architectural Lighting of Los Angeles on this cone-shaped, custom-made wall for the Sushi+Sake Restaurant at the Green Valley Ranch Casino in Henderson, Nevada. The luminous wall is composed of sections of translucent polymer, connected by joints of MDF and a steel structure and railing. Attached to the interior polymer surface is an optical film that picks up light from two illumination centers controlled through Lumid's internal DMX computer control system and Lightingtools LED technology. The wall measures 24" long x $4\frac{1}{2}$ " high x 36" wide and displays a spectrum of colors that change almost imperceptibly. Lumid, Montreal. www.lumid.com CIRCLE 205

For more information, circle item numbers on Reader Service Card or go to www.archrecord.com, under Resources, then Reader Service.





▼ Lighting the great outdoors

Shaper, a division of Cooper Lighting, offers a new Architectural Outdoor series consisting of post-top luminaires, bollards, and companion wall luminaires. The Post Top series' shade options (left) range from traditional curved and truncated styles to architectural domes and double-wedge configurations. Invue Lighting Systems, also a division of Cooper, introduces the Icon architectural area luminaire (right). Icon offers solutions for full cutoff compliance, spill light control, and path of egress illumination, and is offered in two arm choices combined with multiple housing sizes and lamp options, and precision-built segmented optical systems. Cooper Lighting, Peachtree City, Ga. www.cooperlighting.com CIRCLE 207



For more information, circle item numbers on Reader Service Card or go to www.archrecord.com, under Resources, then Reader Service.



Lighting Products

▼ Light of the year

Awarded Best New Product of the Year at this year's Lightfair, io's Line (below) is a low-voltage linear accent luminaire that utilizes 1-watt, high-brightness LEDs. Available in 10-, 30-, and 60-degree, as well as asymmetric, beam distributions and lengths up to 108", Line is ideal for interior and exterior building-grazing or wall-washing effects and may be surface- or wall-mounted. Stick is io's solution for accent lighting from within tight architectural details. Ideal for niche, cove, handrail, and casework lighting, it may be ordered in incremental lengths from 6" to 96". io Lighting, Melrose Park, Ill. www.iolighting.com CIRCLE 208





▼ Pick the better switch

Aspire is a contemporary-styled line of electrical devices from Cooper Wiring Devices. With a signature curve motif and contrasting matte and low-gloss finish, the Aspire series comes in three distinctive, two-tone neutral color combinations: White Satin, Desert Sand, and Silver Granite. The concave shape of the switch guides the finger along the surface. Cooper Wiring Devices, Long Island City. N.Y. marketing.cooperwiringdevices.com/aspire CIRCLE 209

► Smarter skylight

Unlike passive skylights, the ADS-600 active daylighting system employs a mirror array that tracks the sun precisely throughout the year, directing light from the brightest part of the sky down and into interior



spaces. The mirrors conduct low-angle sunlight efficiently, and also shade the intense light sometimes found at high sun angles. The system runs on energy generated by a single photovoltaic cell. So-Luminaire, Carlsbad, Calif. www.soluminaire.com CIRCLE 210

For more information, circle item numbers on Reader Service Card or go to www.archrecord.com, under Resources, then Reader Service.



it's a wall.



Break the mold with complete design freedom using translucent, frosted and opaque panels. Countless colors, textures, patterns and gauges will impact any application. Solid thinking.



Call for samples: 800.726.0126 or visit us at www.3-form.com





PureFX[™] is a revolutionary lighting system that utilizes Ledalite's MesoOptics® technology to purify and control light. It offers the perfect blend of brightness, control and energy efficiency - making happier people and a healthier environment.

For more information visit: www.ledalite.com



6"X4

2X4





Lighting Products

► Energy-efficient retail lighting solutions

Along with Advance Transformer, Philips has introduced the smallest ceramic-metal-halide system in retail lighting. The new 20-watt Mini MasterColor (top) is 50 percent smaller than competitive products, offering retailers more design freedom and lower operating costs. The long life of the bulb (9,000 hours) means fewer lamps need to be changed, and the smaller size means it requires less packing, materials, mercury, and energy to make. Another new product for the retail market is the MasterColor CDM-R 111 (bottom). which brightly highlights retailer's product and window displays without glare while saving them money on energy and maintenance. Philips Lighting, Somerset, N.J. www.lighting.philips.com CIRCLE 211





► Next generation LED

Osram Opto Semiconductors has introduced its "lead-free" 2-watt Golden Dragon LED. Packaged in a proprietary surface-mount technology LED, the Golden Dragon LED is now available in a full spectrum of colors: red, yellow,

green, blue, and standard white. The LED has an extremely low thermal resistance and a product life of more than 50,000 hours. Osram Opto Semiconductors, San Jose, Calif. www.osram-os.com CIRCLE 212



▲ Seamless lighting fixture

The Seamlessline T6 fluorescent integral lighting fixture offers "seamless" direct and indirect lighting. The fixtures can be installed in a line to create uniform

brightness and eliminate dark zones. The UL-listed fixture offers an average lamp life of 20,000 hours, nine lamp colors, four ways of connecting, and line-voltage options of 120 or 277 volts. Featured in high-profile projects including the

Roppongi Hills Mori Tower and the Grand Hyatt in Tokyo, Seamlessline won a Best of Category Award at this year's Lightfair. Nippo Electric, New York City. www.nippo-web.com/us circle 213

For more information, circle item numbers on Reader Service Card or go to www.archrecord.com, under Resources, then Reader Service.

SatinTechTure TM an Arrangement Etched in Glass

Beauty and flexibility mean as much to the architect as the jazz musician.

SatinTechTure, Bendheim's exclusive new line of architectural glass, provides extraordinary elegance and design flexibility.

SatinTechTure etched glass styles can enhance a variety of architectural designs for commercial, retail, and residential applications. Whether the approach is traditional or contemporary, pragmatic or elegant. The crisp refined designs offered within the SatinTechTure line encompass both architectural and organic types.

Maintenance-Friendly.

Bendheim's exclusive etching process produces a permanent surface which prevents the absorption of grime, resists staining, and makes the glass easy to clean.

Now in stock for immediate delivery, SatinTechTure is available in tempered and laminated forms.

BENDHEIM since 1927 www.bendheim.com


Bendheim East Bendheim West 800-835-5304 888-900-3064

New York Showroom 212-226-6370





THE BEST THING THAT'S HAPPENED TO CATHEDRAL ROOFS SINCE THE HUNCHBACK.



The innovative cross-ventilated insulation panel for cathedral & vaulted ceilings, post & beam and steep slope roofing...

Nothing whips up emotions like boiling oil or efficient building design. Cool-Vent is a real bell ringer with 92% open air space between layers of NexGen Chemistry™ polyiso and either APA/TECO rated OSB, or plywood. Cool-Vent's integral spacer design delivers 75% lateral air movement to extend roofing materials performance while providing efficient interior insulation. And our prefabricated system can reduce construction costs as much as \$10,000 for

every 25,000 sq. ft. installed. Quasimodo could never offer so much protection for churches, or schools, or even the log home sanctuary your crazy cousin Esmeralda is building.

888.746.1114 www.hunterpanels.com



Products Glass & Glazing

The **glass and glazing** options featured this month have a variety of attributes to help architects achieve the aesthetic or technical goals of projects ranging from medical centers to train stations. Energy-efficiency, privacy, and **products** that maximize views and daylight are common issues. Rita F. Catinella

Solar-control glass helps maximize the view of a riverside convention center

The Grand River Center is an 86,000-square-foot meeting and convention center located on the Mississippi River in Dubuque, Iowa. The building is a signature element in the city's larger America's River development, which also includes The National Mississippi River Museum and Aquarium, the Mississippi Riverwalk, and the Grand Harbor Resort and Waterpark, Designed by David Greusel of HOK Venue, Kansas City, Missouri, Grand River Center is designed to take advantage of its exceptional river views.

The center includes a 2.200square-foot, special-purpose



reception and meeting space that cantilevers dramatically over the river levee: a 30.000-square-foot exhibit hall; a 12,000-square-foot,



multipurpose ballroom; and 12,000 square feet of divisible meetingroom space on two levels.

Dramatic glass walls, crafted from alternative bands of Solarban 60 and Solarban 80 Solar Control Low-E Glass from PPG, stretch from floor to ceiling. The two types of

glass were selected for their solar control characteristics, which dramatically reduce heating and cooling costs while allowing for the transparency demanded by the building's riverside setting. PPG Industries, Pittsburgh. www.ppg.com CIRCLE 214

Blue glass waterfalls bring both light and serenity into a Brooklyn mausoleum

Artwork in Architectural Glass (AAG) supplied 32 Wide Spartina texture cast-glass panels, measuring 106" x 47" each, for two waterfalls in a mausoleum at the Green-Wood Cemetery in Brooklyn, New York.



The glass texture prevents splashing.

The texture of AAG's %"-thick Wide Spartina panels was developed specifically for waterfall applications—the water runs smoothly from one deep-blue, ribbed-glass panel to the next, eliminating any splashing or spitting issues. The project was completed last March by architect David Grider of Platt Byard Dovell White in New York City in collaboration with Lynbrook Glass & Architectural Metals, of Hauppauge, New York.

According to Grider, the waterfall not only relates directly to the shingled-glass treatment of the facade, but "acts like a prism to capture and reflect both sunlight from above and incandescent light from below," diminishing the sense that the visitor is several floors below grade. AAG, Good Hope, Ga. www.artworkinglass.com circle 215



Glass block links five-story medical center

The Hillman Cancer Center is the University of Pittsburgh Medical Center's flagship cancer treatment and research facility. The designers of the 350,000-square-foot facility, IKM Incorporated, were faced with

The Hillman Center's atrium.

the challenge of creating a space that would be warm and comforting enough for patient care while remaining a highly functional research facility. To accomplish this goal, IKM linked the patient care pavilion with the research pavilion via an atrium spanning five stories. The atrium uses Pittsburgh Corning glass block to create a separation between the research and clinical wings, allow natural light to penetrate all the floors and both pavilions, and create

appropriate levels of transparency and privacy for the treatment, laboratory, and office areas. Pittsburgh Corning Glass Block, Pittsburgh. www.pittsburghcorning.com

CIRCLE 216

Products Glass & Glazing

► Fire-rated door-glass option

Marshfield DoorSystems now provides PyroEdge-20 fire-rated clear glass as part of its Expressions del Sol factory-installed glazing collection. Tested and rated to meet or exceed all local, regional, state, and federal code requirements, PyroEdge-20 fire-rated glass offers a clear 1/4" tempered glazing, rated for 20-minute positive and neutral pressure applications without hose stream testing. The glass is distortion-free and up to 10 times stronger than wired glass. Like other Expressions del Sol glazing options, it can be etched to feature custom artwork or logos. Marshfield DoorSystems, Marshfield, Wis. www.marshfielddoors.com circle 217



▼ Pushing the cast-glass envelope

A cast-glass sculptural wall for the American College Testing headquarters in Iowa City, Iowa, designed by Flad & Associates of Madison, Wisconsin, was an ambitious project for Meltdown Glass. The 22 panels of ½" tempered glass, which weigh 300 pounds each, were cast to form a single flowing composition with fused dichroic



glass. Several of the panels are movable and recess into the wall to allow access from a conference area to an eatery for employees. Meltdown Glass Art & Design, Chandler, Ariz. www.meltdownglass.com CIRCLE 219



■ Adjustable glazing system

Controlite panels consist of proprietary translucent half-cylinder Rota-blades built into translucent, light-transmitting polycarbonate panels. When fully open, they allow for a maximum of 60 percent light transmission; when closed, they allow a minimum of 6 percent. The angle of the Rota-blades is completely adjustable through a manual, motorized, or a fully automated system that works automatically to maintain the desired light level throughout the day. CPI, Lake Forest, III. www.cpidaylighting.com CIRCLE 221

► Custom window film

GlassFilm Enterprises offers a custom-designed window film that enables graphic and photographic images to be converted into a decorative film for interior or exterior glass. The material is created using a proprietary ink-to-film process, which allows for color, black, or white images. Film resembling intricate ironwork was used as a privacy screen and window decoration for The Butcher Shop wine bar in Boston (right). Also available from



GlassFilm is Lumisty, a film that morphs from transparent to translucent as the angle of view changes. GlassFilm Enterprises, Boston. www.glassfilmenterprises.com circle 218




◄ Canadian crafted curtain wall

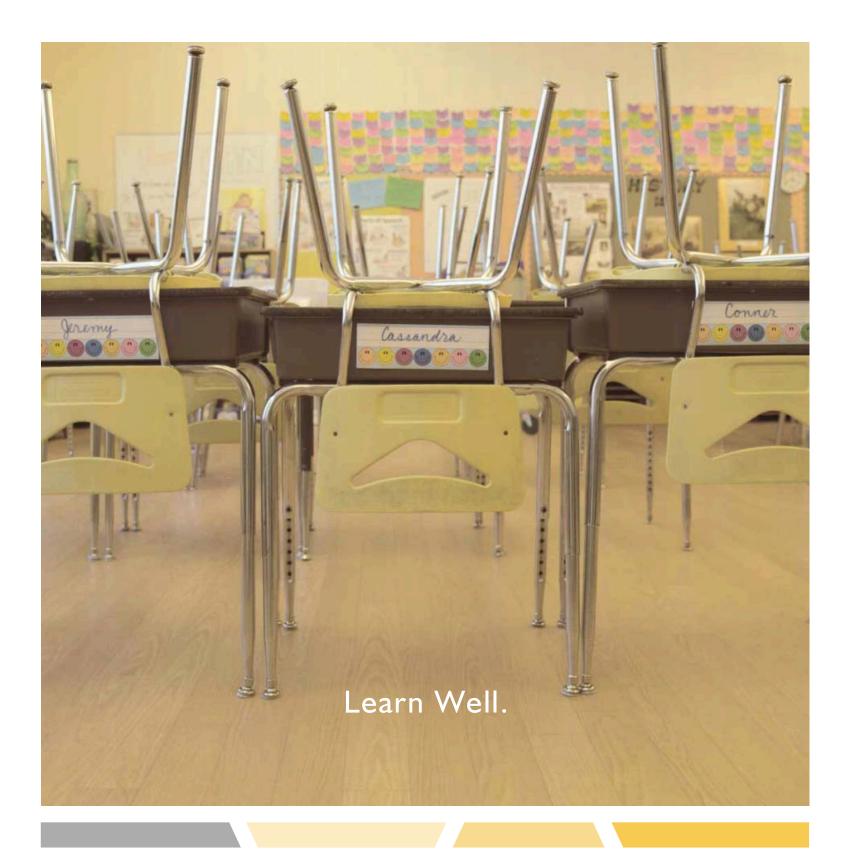
Mon-X is a Canadian company that provides a range of products, including entrances, sconces, railings, and columns, in materials such as custom glass, stainless steel, bronze, and aluminum. Shown here is a glass wall for the Dongbu Kangnan building in Seoul, designed by Kohn Pedersen Fox Associates of New York City. The wall covers an area of approximately 3,445 square feet and is composed of ½"-thick thermofused glass set in a stainless-steel curtain wall. Mon-X, Montreal. www.monxinternational.com CIRCLE 220

► Powerful photovoltaics

RWE Schott Solar's semitransparent building-integrated photovoltaic panels for windows, facades, and skylights lower energy costs, provide glare protection, supply heat insulation, and reduce greenhouse gases. Independent studies show that the thin-film panels provide 20 percent more energy per rated wattpeak unit than other solar-cell technologies. The frameless panels have been integrated into the New York City's Stillwell Train Station canopy—the largest thin-film solar project realized in North America. Schott N.A., Elmsford, N.Y. www.us.schott.com CIRCLE 222









For all the right reasons.

WESTWOOD ELEMENTARY | ZIMMERMAN | MINNESOTA


The first LEED Certified educational facility in Minnesota—one of only a handful in the nation.

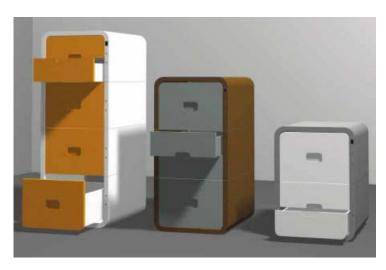
Stratica Eco-Polymeric[™] Plank Flooring. Convincingly delivers the warmth and appeal of natural woods, only better. Non-PVC and low-VOC, Stratica is the right choice for facilities where indoor-air-quality and sustainability are priorities. With a durable, wax-free, matte wearlayer, Stratica delivers outstanding performance with less maintenance for extended product lifecycles. To find out more about Westwood Elementary and Stratica, call 800 404 0102 or visit www.stratica.com.

Product Briefs

► Carpet couture

During the Milan Furniture Fair, Post Design launched Life's Commodities 2.004, a new collection of carpets handmade in wool by Nepalese craftsmen and featuring the visions of designers such as Massimo Iosa Ghini (right), Alessandro Mendini, and Karim Rashid. Each carpet is produced in a limited edition of 36. Upon request, carpets may be manufactured in a different size proportional to the standard size. Post Design, Milan. www.memphis-milano.com CIRCLE 223





▲ Security at the touch of a finger

Glide's clever range of products includes a solid teak cutting board that incorporates a digital scale inset into its flip side. The company's Mod Filing Cabinets (above) use a fingerprint sensor to control access to locked drawers. Each is individually controlled so users can be granted access to a single drawer, several drawers, or entire cabinets. Multiple cabinets can be controlled wirelessly by a single fingerprint sensor to create a complete and secure office system. Glide, New York City. www.glide-inc.com circle 225



▲ Chicago-style carpet Introduced in its namesake city during Neocon, Masland Contract's Chicago

Collection of commercial carpet is inspired by the rich urban landscape of Chicago. Designed by Eva Maddox and Eileen Jones of Perkins & Will, the seven styles of the collection interpret the city's defining elements, from Chicago-style windows to its park systems and bridges. It is available in

10 colorways for corporate environments. Masland Contract, Mobile, Ala. www.maslandcontract.com circle 227



Product of the Month **Ecoveil Solar Shade Cloth**

After six years in development, MechoShade Systems has launched the EcoVeil solar shade cloth, created with assistance from the sustainable-product development firm MBDC. Incorporating a new material con-

structed with a thermoplastic olefin-based yarn called EarthTex, EcoVeil can be recycled into new shade cloth as well as other EarthTex-based products, a process made easier once MechoShade implements a planned "take back" program for the shades. EcoVeil's coating, or "jacket," is essentially the same polymer as the core yarn, which allows it to be melted down, reprocessed, and made into new product. Traditionally, solar shade cloths are hybrids of a PVC jacket and fiberglass or polyester core yarns, which are combined into an unusable "muddy hybrid" that cannot be separated for reuse. MechoShade Systems, New York City. www.mechoshade.com CIRCLE 224



◄▼ Mining their assets

Harter has a new image—and a new collection of products to go with itthat reflects the clean-lined, functional furniture offered by the company in the 1950s through 70s. Harter has invited several designers to update the best of their past designs-including the multipurpose tables and lounge chairs shown here—using new technology and materials adapted to today's multifunctional workplaces and lifestyles. Harter, Middlebury, Ind. ww.harter.com CIRCLE 226




Product Briefs

▼ Outdoor furniture that's environmentally conscientious

All of the pieces in Modern Outdoor's furniture line are made from electropolished stainless steel; natural-composite-resin-infused paper surfaces; and Forest Stewardship Council-certified Ipe, a Brazilian hardwood that is three times as hard as teak. Three distinct lines comprise the collection, and each is suited for residential, hospitality, or



public spaces. The Etra line, with its larger plank style, includes a table. bench, chaise longue, trolley cart, and four chairs: Keniii, which features smooth slatelike black tops, includes a table, bench, and planter; and Talt (left), with its low-back aesthetic. includes tables, benches, a chair, side table, chaise longue, and trolley cart. Modern Outdoor, Lake View Terrace, Calif. www.modernoutdoor.com CTRCLE 228



◄ Reformulated silicone paint

Ultimate is a new line of premium exterior paints that use an advanced silicone paint technology new to the U.S. market. Reformulated for U.S. weather and exterior siding conditions, Ultimate allows moisture from behind to pass through the paint layer, virtually eliminating blisters or bubbles when applied properly. The paint uses ceramic pigmentation that resists UV degradation, which can lead to fading. Rodda Paint, Portland, Ore. www.roddapaint.com CIRCLE 229


► Neat little package

Based on a post-and-beam concept, Interval is a freestanding architectural structure that integrates full-height walls, ceiling systems, utilities, and furniture components into a single, modular package. Interval's construction features a flexible grid of beams, open on the upper side, to provide a route for cables and wiring. Where a ceil-



ing is required, for acoustic or aesthetic purposes, monolithic ceiling panels are used to enclose the space. Inscape, Ontario. www.inscapesolutions.com CIRCLE 230

For more information, circle item numbers on Reader Service Card or go to www.archrecord.com, under Resources, then Reader Service.





Navigate the 2003 I-Codes with ease! You'll save time researching regulations, writing proposals and recording your research.

I-Quest's Folio search engine allows you to:

- search code text
 - do multiple searches
 - bookmark frequently used sections and tables
 - · hyperlink between sections
 - · copy text and illustrations
- · highlight sections
- add your own notes

I-Quest Designer Collection includes the 2003 International Building, Existing Building, Residential, Fire, and Energy Conservation Codes plus ICC/ANSI A117.1-1998.

 Single-user version
 #801CDB03
 List \$230
 ICC Member \$184


 Five-user version
 #801CDB035
 List \$690
 ICC Member \$552



Other collections and individual codes are also available.

Order Now! • 1-800-786-4452 • www.iccsafe.org/arec3

DESIGN QUESTIONS?











CONCRETE ANSWERS.

Skyrocketing steel costs have many in the construction industry wondering how to keep project budgets from rising into the stratosphere too. High Concrete has the answers. High's innovative MEGA-Span "Total Precast" building system eliminates the need for costly steel structural framing. Using High's revolutionary MEGA-Tee—up to 16 feet wide—and concrete columns, girders and architectural spandrels, wide-open plans and elegant, safe buildings are easily and economically achieved. High can also lower project steel costs with new CarbonCast™ reinforced with C-GRID™ carbon fiber—precast that's lighter, stronger and more durable than conventionally-reinforced precast. Add to these innovations the expert assistance of High's full-service technical support staff, and architects, contractors and owners have the freedom to explore unique design solutions while ensuring that jobs are completed on schedule and on budget. Call High—the building team's precaster—to learn more about how to beat the rising price of steel with precast.

HIGH CONCRETE - INNOVATIONS & ANSWERS - CALL US AT 800-PRECAST



Product Briefs

► An update for a classic chair

The prototype for Nienkämper's HAB chair, designed by Toronto-based architects Brigitte Shim and Howard Sutcliffe, was a custom commission for a narrow boathouse residence that required the traditional Adirondack chair translated into a modern furnishing. An angular steel base supports a veneered, molded-maple-plywood version for indoor use or a folded aluminum version for outdoor use. The collection also includes a range of veneered maple-plywood-topped tables. Nienkämper, Toronto. www.nienkamper.com CIRCLE 231






Everlast Concrete used more than 6,000 square feet of Bomanite architectural concrete prod-

uct for this award-winning residence. Bomanite Thin-Set, a polymer topping normally installed

at a thickness of 3/8", was troweled on walls, fashioned into railing, layered to create a fireplace surround, and handsculpted to produce a wall that doubles as Modern art. Bomanite Micro-Top, a paper-thin cementitious material, was used to express the homeowner's vision for the foyer floor, while Patène Artectura stains were applied on nearly every surface of the home. Bomanite, Madera, Calif. www.bomanite.com CIRCLE 232



For more information, circle item numbers on Reader Service Card or go to www.archrecord.com, under Resources, then Reader Service.







Open for Business...Automatically.



Help your business pass the entrance exam by installing automatic doors.

Research proves that an overwhelming majority of consumers prefer automatic doors. And most consumers expect to find them in airports, hospitals, retail establishments, colleges/universities, hotels, and restaurants.

While customer preference is the primary reason to use automatic doors, there are many others.

Automatic doors provide access for everyone and create a positive first impression that tells your customers your business cares about their convenience.

And there is no need to sacrifice form for function. With so many different colors, finishes, and designs to choose from, it's easy to find an automatic door that enhances a business's unique style.

Automatic doors can be ADA compliant and allow you to welcome every person with an accommodating open door. Patrons appreciate and recognize the ease of access afforded by automatic doors.

You'll want to read about all 10 of the reasons why you should specify or buy automatic doors in our new brochure.

For more information or to receive a copy of our research on automatic doors, visit www.aaadm.com or write 1300 Sumner Avenue, Cleveland, Ohio 44115.

CIRCLE 104 ON READER SERVICE CARD OR GO TO WWW.LEADNET.COM/PUBS/MHAR.HTML



Our Living Machine® Systems Provide Clean Water for Your Clients and LEED Points for You. dharma

The pool enclosure at **El Monte Sagrado Living Resort and Spa®**, Taos, NM. El Monte Sagrado's Living Machine® and sustainable technologies are the future of environment and hospitality. www.elmontesagrado.com

Borrow the water you have. Use it and give it back to the earth. Dharma Living Systems can help.

Our creative team of LEED accredited engineers, architects and environmental design experts incorporate Living Machine® systems and many other innovative technologies into comprehensive green building projects.

Ecological Planning & Analysis Architectural Programming & Design Comprehensive Water & Wastewater Planning & Design



Dharma Living Systems, Inc. 125 La Posta Road, Taos, NM 87571 www.livingmachines.com www.dharmalivingsystems.com

Call 505.751.9481 for more information.

Living Machines is a division of Dharma Living Systems, Inc. Living Machine® is a registered trademark of Dharma Living Systems, Inc

Product Literature

Bathroom equipment catalog

Bobrick has released its 2004 catalog featuring the introduction of several products in the company's new line of Sierra Series Toilet Partitions.

Bobrick Washroom Equipment, North Hollywood, California. www.bobrick.com

Project photography book

HessAmerica has released Hess USA References, a 108-page book containing day and night photographs of notable lighting installations completed across the United States. HessAmerica, Gaffney, S.C. www.hessamerica.com/references CIRCLE 234

Easy-to-use product guide

The layout of Litecontrol's new product guide allows readers to easily access the product name, catalog number, mounting, distribution, general product information, and online Quick Find number for a range of products in a variety of categories, including suspended indirect, wall-mounted, recessed, and perimeter lighting. Litecontrol, Hanson, Mass.

NEW SITES FOR CYBERSURFING

This site showcases the work of young Australian product designers www.melbourne-movement.org



The InPro JointMaster Wizard helps specifiers determine the right architectural joint system **www.inprocorp.com**

An interactive site for designers to find innovative material solutions www.eastmaninnovationlab.com

This useful online glass resource includes a performance data calculator **www.oldcastleglass.com**

Interactive training program

The Building Better Homes interactive training program is based on the principles taught by building science expert Mark LaLiberte. For nearly 20 years, LaLiberte has conducted training sessions to help builders, architects, and remodelers learn to avoid hundreds of common construction callbacks and warranty claims. Building Knowledge, Minneapolis.









For more information, circle item numbers on Reader Service Card or go to www.archrecord.com, under Resources, then Reader Service.

Product Literature

Fluorescent buver's guide

Holophane has announced a new line of Optically Engineered fluorescent luminaires with the introduction of its new 2004 Fluorescent Buyers Guide. The new guide features the latest designs and technology for task-specific, energy-efficient lighting in the industrial "Big Box" retail, gymnasium, convention center, and commercial markets. Holophane, Newark, Ohio. www.holophane.com CIRCLE 237

Marble history brochure

Georgia Marble has released a new brochure on the history of the 120-year old company. The brochure, titled Georgia Marble, American's True Stone Source, includes modern and historic photos of the company's quarries, as well as color photos of prominent projects the company has worked on, including the Lincoln Memorial, The New York Stock Exchange Building, and Chicago's Buckingham Fountain. Georgia Marble, Tate, Ga. www.polycor.com/html/en/mar f.htm CIRCLE 238

Color collection brochure

Leviton's 40-page Day and Night/Night and Day Designer Color Collection

Brochure features the company's broad line of Decora designer-style and select traditional wiring devices in classic almond color and black. Leviton Manufacturing, Little Neck, N.Y. www.leviton.com circle 239

20th-anniversary catalog

In conjunction with the introduction of hundreds of new designs and the celebration of its 20th anniversary, W.A.C. Lighting has unveiled a 176-page catalog that features accent, task, ambient, and decorative lighting for the industry. Also available is a miniature version of the catalog and one that is CD-based for both MAC and PC platforms. W.A.C. Lighting, Garden City, New York. www.waclighting.com CIRCLE 240

Urethane millwork catalog

The comprehensive new catalog from Style Solutions features the addition of 223 new sizes and styles of urethane millwork pieces and 227 entirely new products. The 300-page catalog is broken into six product sections and also includes information on adhesives, customer service, delivery, and detailed installation instructions. Style Solutions, Archbold, Ohio. www.stylesolutionsinc.com CIRCLE 241



For more information, circle item numbers on Reader Service Card or go to www.archrecord.com, under Resources, then Reader Service.

YOUR SINGLE

SOURCE for metal wall needs



Transpired Solar Collector - Improves Indoor Air Quality

- Eliminates Air Stratification
- Reduces load on **HVAC System**
- Building Integrated **Design Facility**
- Maintenance Free
- Free Solar Heating
- Energy Incentives
- Government Incentives
- Potential LEED Points



- Sloped Walls

CIRCLE 106 ON READER SERVICE CARD OR GO TO WWW.LEADNET.COM/PUBS/MHAR.HTML

- Accent Walls

New Construction

Canopies


- and more

For design options and assistance please contact ATAS International, Inc.

ATAS International, Inc Ph. 1.800.468,1441

www.atas.com info@atas.com





Distinctive Architectural Forms



Taiyo Birdair CorporationToll Free (800) 622–2246
Tel (716) 633–9500
www.taiyobirdair.com



Innovative Solutions in Lightweight Structural Design

Imagine a roof as form and light. Taiyo Birdair, the leader in tensile structures, engineers, fabricates and constructs innovative roof, skylight and shade systems. From dynamic sports venues to security-conscious transportation facilities; from festive entertainment and retail centers to attractive healthcare facilities and museums, Taiyo Birdair has your solution.

Our structures are highly efficient forms, where structural performance, enclosure, and light transmittance are combined in a single building system. Taiyo Birdair works closely with architects and their clients as a complete design/build resource from concept through construction.

Use your imagination. Use our technology.

New York | California | Florida | Texas



ARCHITECTURAL R E C O R D

ATTENTION ALL BUILDING PRODUCT MARKETERS:

PLEASE SUBMIT YOUR NEW PRODUCTS TO ARCHITECTURAL RECORD'S PRODUCT REPORTS 2004

roduct Reports will again be a major editorial feature in the December issue of ARCHITECTURAL RECORD, presenting the most interesting and useful new building products that will be available to the architect, specifier, and designer in 2005. A panel of architects, consultants, and editors will select products for publication from those submitted by September 3, 2004—and we very much want your company to be included.

Like every **Product Reports** since our first in 1972, this feature, which is an A&D reference to product introductions of the previous year, provides our readers with the most up-to-date information available.

There's no entry fee. Just review the product categories listed under "Products" at www.archrecord.com to locate the section most appropriate for your product. Our panel will view each product category as a group, so please include an image of each submission in a slide, transparency, glossy color photo, or color printout of a digital image. If you send a CD, you must provide a labeled color printout of each image that is on the disk. Please make sure the digital image is a high resolution TIFF (300 DPI, at least 4 x 5 inches). If you have a sample of your product (no larger than 8 x 10 inches), please include it with your submission. E-mailed submissions will not be accepted.

Send the submission form (following page), image, sample, and descriptive material to:

Rita Catinella
ARCHITECTURAL RECORD
PRODUCT REPORTS 2004
Two Penn Plaza, 9th Floor
New York, NY 10121

If you have any questions, send a note to the Products Editor, Rita F. Catinella, at rita catinella@mcgraw-hill.com.


DEADLINE: SEPTEMBER 3, 2004

1. Product ca	tegory and section:
limited to thre	ets" at www.archrecord.com for possible listings. For multiple submissions, please photocopy form. Submissions are ee per main category—furnishings, lighting, etc. Do not tape slides to form. Only send products introduced after 003. Do not send a CD without including a color printout.)
2. Indicate ty	pe of image included with this form:
Slide/tra	ansparency Glossy color photo Color printout (with high res image on CD)
(Photography	returned only upon request.)
	to 60-word description of the building product, or a press release, catalog page, or insert ives pertinent architectural and performance information is included.
4. A sam	nple no larger than 8 x 10 inches is included (optional).
5. Please fill	in completely:
Name of ne	ew product:
Manufactur	rer's name (as it should appear in print):
Manufactur	er's mailing address:
Web site:	
	ber for reader inquiries:
Name of pe	erson who will respond to inquiries:
Name, title,	and phone of person submitting this form (for possible editorial follow-up):

6. Send this form, product photography, and descriptive material to:

Rita Catinella ARCHITECTURAL RECORD PRODUCT REPORTS 2004 Two Penn Plaza, 9th Floor New York, NY 10121





ENVIRONMENTAL COMFORT: SOMFY PUTS NATURE TO WORK.







Tubular motor

Soliris wind/sun sensor

Telis 4-channel remote control

As the world leader in the motorization and automation of windows and window coverings, Somfy makes a significant contribution to controlling the relationship between man and his natural environment. Through motors, controls and automation for solar protection and window systems, we contribute to continuous environmental comfort. Visual comfort, thermal comfort and natural ventilation deliver the best possible working and living conditions in buildings that are healthier and more economic to manage. We are working closely with project managers and developers in over 50 countries to create living architecture.

SOMFY SYSTEMS, INC. NORTH AMERICAN HEADQUARTERS

47 Commerce Drive - Cranbury - New Jersey 08512 Phone: US: 1-800-22-SOMFY


NJ: (609) 395-1300 Fax: (609) 395-1776


www.somfysystems.com

CIRCLE 108 ON READER SERVICE CARD OR GO TO WWW.LEADNET.COM/PUBS/MHAR.HTML



			-	-	uilding Strategies Slowly I			-		•		084EDITQ		
AIA/CES Credit: This article will earn you one AIA/CES LU hour of health, safety, and welfare credit. (Valid for credit through August 2006.) Directions: Select one answer for each question in the exam and completely circle appropriate letter. A minimum score of 70% is required to earn credit.														
1.	а	b	С	d	·	6.	а	b	С	d .				
2.	а	b	C	d		7.	а	b	C	d				
3.	а	b	С	d		8.	а	b	С	d				
4.	а	b	С	d		9.	а	b	С	d				
5.	а	b	С	d		10.	а	b	С	d				
Las	t Name			First Name						Middle Initial or Name				
Firn	n Name													
Add	ress			City						State	Zip			
Tel.			Fax					E-ma	il					
AIA	AIA ID Number Completion date (M/D/Y):													
Check one: \$10 Payment enclosed. (Make check payable to <i>Architectural Record</i> and mail to: Architectural Record/Continuing Education Certificate, PO Box 682, Hightstown, NJ 08520-0682.) For customer service, call 877/876-8093.														
Cha	rge my:	Uisa	Masterc	ard	American Express	С	ard#							
Sig	Signature						Exp. Date							
_	Check below: To register for AIA/CES credits: Answer the test questions and send the completed form with questions answered to above address, or fax to 609/426-5592.													
For certificate of completion: As required by certain states, answer test questions, fill out form above, and mail to above address, or fax to 609/426-5592. Your test will be scored. Those who pass with a score of 70% or higher will receive a certificate of completion.														
I he	Material resources used: Article: This article addresses issues concerning health and safety. I hereby certify that the above information is true and accurate to the best of my knowledge and that I have complied with the AIA Continuing Education Guidelines for the reported period.													
Signature						Date								







Get INSPIRED

for only

\$1.23

a week.

Subscribe Today and SAVE up to 45%

construction Architectural Record

□ U.S. 12 issues at \$1,17.00 **NOW \$64**

visit www.architecturalrecord.com

Send me 12 issues of Architectural Record for only \$64.
That's only \$1.23 per week and I'll **SAVE \$53 OFF** the cover price.

Save \$53.00

□ Canada/Mexico 12 iss	ues at \$132.00 NOW \$7	CAR38CBI off the C	cover price	
□ Outside North America		O/ II IOOINDI		
☐ Payment enclosed	Charge my: ☐ AmEx	☐ Mastercard ☐ Visa	☐ Discover	□ Bill me
Card No. Are you a registered architect	:? □ Yes □ No	Exp. Date	Signature	
Name		Title		
Firm Name				
Mailing Address				
City/State/Zip Code			Country	
E-mail	-877-876-8093	(outside the U.S. 609-42)	6-7046) fay your o	rder to 212-001-3150 or



BUSINESS REPLY MAIL

FIRST-CLASS MAIL PERMIT NO. 42 HIGHTSTOWN NJ

POSTAGE WILL BE PAID BY ADDRESSEE

CONSTRUCTION Architectural Record

P.O. BOX 564 HIGHTSTOWN NJ 08520-9890 NO POSTAGE NECESSARY IF MAILED IN THE UNITED STATES



Get INSPIRED

for only

\$1.23

a week.



CIRCLE THE NUMBER on the card which corresponds to the number under each advertisement, product, or literature item for which you want more information.



413-637-4343 FAX TODAY! To speed your inquiry, please FAX this card.

Go to www.leadnet.com/pubs/mhar.html to send your request electronically.

OR

ARCHITECTURAL RECORD READER SERVICE DEPARTMENT PO BOX 5412 PITTSFIELD, MA 01203-9974 **FILL IN YOUR NAME AND ADDRESS** BELOW-OR you can use the label on the magazine wrapper.



4				II.C	4111	IEG	LOR	CAL	REC	ORE	, K	AD	1.32	HIGH	TICE		KU.				
								INF	ORM	ATIO	N RE	QUE	STED								TO RECEIVE INFORMATION PLEASE ANSWER ALL QUESTIONS
01 21 41 61 81 101 121 141 161 181 201 221 241 261 281 PL	345	63 23 43 63 83 103 123 143 163 203 223 243 263 283	0.0 2.4 4.6 8.4 10.1 12.4 14.4 16.6 18.2 20.4 22.4 24.2 26.2 28.4	4 4 4 4 4 4 4 4 4 4 4 4 4 4 4	05 25 45 65 85 105 125 145 165 185 205 225 245 265 285				09 29 49 69 89 109 129 149 169 229 249 269 289					14 34 54 74 94 114 134 154 174 194 214 234 254 274 294	15 35 55 75 96 115 135 155 196 215 235 255 275 295	16 36 56 76 96 116 136 156 196 216 238 256 276 296	17 37 57 77 97 117 137 157 197 217 237 257 277 297	18 38 58 78 98 118 138 158 178 218 238 258 278 298	19 39 59 79 99 119 139 159 179 219 239 259 279 299	20 40 60 80 100 120 140 180 200 220 240 260 280 300	1. What is your job function? (check one) (i) Architect (2) Engineer (3) Designer (4) Specification Writer (5) Interior Designer (6) Contractor or Builder (7) Lighting Designer (8) Other 2. In what type of organization do you work? (9) Architectural or A/E Firm (10) Commercial, Industrial or Institutional (11) Contractor or Builder (12) Government Agency (13) Interior Design (14) Lighting Design (15) Other 3. Building Types you are currently working on? (16) Commercial (17) Educational (10) Industrial (10) Industrial (10) Industrial (11) Industrial (12) Surrent Planning (12) Surrent Planning (12) Both (13) Current Planning (12) Sourrent Planning (12) Future Planning (12) Sourrent Planning (12) Sourrent Planning (12) Sourrent Planning (13) Interior Design (14) Lighting Design (15) Other CHECK HERE TO START A SUBSCRIPTION
Cor	Company (required)								(29) 1 year \$79.00 (Canada/Mexico)												
Add	Address							(30) I year \$199.00 (International: outside of North America)													
Cit	/State	e		_																- 7	<u>пр</u>
Cor	intry	(if ot	her t	har	n U.S)															CAR38DRS/CAR38CRS/CAR38MRS/CAR38
Tel	ephor	ne ()												Fax	()	

The McGraw-Hill Companies



Illianidhaldlliandhlalalaladaidididd

http://archrecord.construction.com/ReaderService.asp

BUSINESS REPLY MAIL


FIRST-CLASS MAIL PERMIT NO 157 PITTSFIELD MA

POSTAGE WILL BE PAID BY ADDRESSEE

construction Architectural Record

PO BOX 5412 **PITTSFIELD MA 01203-9974**

NO POSTAGE **NECESSARY** IF MAILED IN THE UNITED STATES



ARCHITECTURA R E C



CIRCLE THE NUMBER on the card which corresponds to the number under each advertisement, product, or literature item for which you want more information.



413-637-4343 FAX TODAY! To speed your inquiry, please FAX this card.

Go to www.leadnet.com/pubs/mhar.html to send your request electronically.

ARCHITECTURAL RECORD READER SERVICE DEPARTMENT PO BOX 5412 PITTSFIELD, MA 01203-9974 **FILL IN YOUR NAME AND ADDRESS** BELOW-OR you can use the label on the

magazine wrapper.

The McGraw-Hill Companies



http://archrecord.construction.com/ReaderService.asp

BUSINESS REPLY MAIL


FIRST-CLASS MAIL PERMIT NO 157 PITTSFIELD MA

POSTAGE WILL BE PAID BY ADDRESSEE

construction Architectural Record

PO BOX 5412 PITTSFIELD MA 01203-9974

NO POSTAGE **NECESSARY** IF MAILED IN THE UNITED STATES



III......II.abilli.....Ib.b.b.b.b.b.b.b.b.b.b.b.b

ARCHITECTURAL RECORD READER SERVICE CARD INFORMATION REQUESTED 216 217 241 242 243 244 245 256 257 264 265 276 277 283 284 291 292 296 297

	(For Listing of Advertisers Refer to Ad Index)		(i4) Lighting Design
PLEASE PRINT	OR USE YOUR PEEL-OFF ADDRESS LABEL		(15) Other
Name			
Title			
Company (require	d)		
Address			
City/State			Zip
Country (if other	than U.S.)		
Telephone (·)*:	Fax ().
	*		

TO RECEIVE INFORMATION PLEASE ANSWER ALL QUESTIONS

3. Building Types you are currently working on?

☐ (16) Commercial

☐ (17) Educational ☐ (18) Healthcare

(19) Industrial

4. Reason for Inquiry?

(23) Current Planning

(24) Future Planning

☐ (22) Other

(25) Both

☐ (26) Yes

. What is your job function? (check one)

- ☐ (i) Architect
- (2) Engineer
- (3) Designer
- (4) Specification Writer
- (5) Interior Designer
- (6) Contractor or Builder
- (7) Lighting Designer

In what type of organization do you work?

- (9) Architectural or A/E Firm (10) Commercial, Industrial or Institutional

(ii) Contractor or Builder (12) Government Agency

CHECK HERE TO START A SUBSCRIPTION

5. Are you currently a subscriber?

J (27) No

(20) Multi-Family Residential

(21) Single-Family Residential

- ☐ (28) 1 year \$64.00 (Domestic)
- ☐ (29) 1 year \$79.00 (Canada/Mexico)
- (30) 1 year \$199.00 (International: outside of North America)

CAR38DRS/CAR38CRS/CAR38MRS/CAR38FRS

August 2004 Issue

~



- **Read** the designated article or sponsored section in the magazine and on *archrecord.construction.com*.
- **Answer** test questions on the separate Reporting Form for each article or section.
- **Fill out** each Reporting Form in the magazine or on the web site, and mail or fax with the processing fee to the address on the form to register for credit.
 - Certificates of Completion are available.
- **Earn** one learning unit for each self study course including one hour of HSW credit.

For CES credit questions, call 877-876-8093.

Address Authors

Carpet Unit Management

Address Unit Management


Addre

connecting people_projects_products

McGraw Hill Architectural Record ENR Regional Publications


Find us online at www.construction.com

The McGraw-Hill Companies



CIRCLE 111 ON READER SERVICE CARD OR GO TO WWW.LEADNET.COM/PUBS/MHAR.HTML





CIRCLE 113 ON READER SERVICE CARD
OR GO TO WWW.LEADNET.COM/PUBS/MHAR.HTML

gnature neck below: To register for AIA/CES credits: Answer the For Certificate of Completion: As required ur test will be scored. Those who pass with a score aterial resources used: Article: This article ad tereby certify that the above information is lidelines for the reported period. gnature AIA/ARCHITECTURAL RECORD CONTINUING EDUCATION ogram title: "From translucent to opaque: Ac (08/04, page 193) A/CES Credit: This article will earn you one AIA/CES rections: Select one answer for each question in the a b c d a b c d a b c d a b c d a b c d a b c d a b c d d a d d a b c d d a d d a b c d d a d d a d d d d d d d d d d d d d	e exam and completely of 6. 7. 8. 9. 10. First Name Cit Fax Con ck payable to Architecture, call: 877-876-809 merican Express test questions and sen by certain states, answer of 70% or higher will re dresses issues concerning rue and accurate to the cessing the unique de LU hour of health safety	circle approa	date (M/D/Y d and mail to bleted form with the string fill out th	A minimum so c c c c c c c c c c c c c c c c c c	core of 70% is required and a decore of 70% is required and a decore of 70% is required at I have complied at I have complete a	Zip Education Certificate address or fax to 609- Idress. or fax to 609- d with the AIA Con	9-426-5592. -426-5592.
a b c d a b c d	First Name Cit Fax Coo Ck payable to Architecture, call: 877-876-809 merican Express Itest questions and semion of 70% or higher will reduce the sent and accurate to the series issues concerning the unique distribution.	a a a a a a a a a a a a a a a a a a a	date (M/D/Y d and mail to bleted form with the strings of glands	c c c c c c c c c c c c c c c c c c c	d d d d d Middle Initial State E-mail I Record/Continuing te answered to above a and mail to above add at I have complied Date	Zip Education Certificate address or fax to 609- iddress, or fax to 609- d with the AIA Con	9-426-5592. -426-5592. htinuing Education
a b c d a b c d	First Name Cit Fax Con Ck payable to Architecture, call: 877-876-809 merican Express It test questions and sen by certain states, answe of 70% or higher will re dresses issues concerning rue and accurate to the cessing the unique di LU hour of health safety	a a a a a a a a a a a a a a a a a a a	date (M/D/Y d and mail to bleted form with the strings, fill out the strings, fill out the strings of glands and safety. bleted form with the strings of glands and safety. bleted form with the strings of glands and safety. bleted form with the strings of glands and safety. bleted form with the strings of glands and safety.	c c c c c c c c c c c c c c c c c c c	d d d d Middle Initial State E-mail I Record/Continuing Ite answered to above a and mail to above add at I have complied	Zip Education Certificate address or fax to 609- iddress, or fax to 609- d with the AIA Con	9-426-5592. -426-5592. htinuing Education
a b c d st Name m Name dress A ID Number eck one: \$10 Payment enclosed. (Make che ghtstown, NJ 08520-0682.) For Customer Servi arge my: Visa Mastercard A gnature eck below: To register for AIA/CES credits: Answer the For Certificate of Completion: As required ar test will be scored. Those who pass with a score aterial resources used: Article: This article ad ereby certify that the above information is idelines for the reported period. gnature AIA/ARCHITECTURAL RECORD CONTINUING EDUCATION Degram title: "From translucent to opaque: Ac (08/04, page 193) VCES Credit: This article will earn you one AIA/CES ections: Select one answer for each question in the a b c d a c d a b c d a c d a b c d a	First Name Cit Fax Con ck payable to Architectu ce, call: 877-876-809 nerican Express test questions and sen by certain states, answe of 70% or higher will re dresses issues concernir rue and accurate to the cessing the unique de LU hour of health safety	x mpletion ural Record 3. Card# er test quese exceive a ceing health a the best of th	date (M/D/Y d and mail to bleted form wi stions, fill out the fitticate of corn nd safety. of my knowle	Exp. Date that the control of the co	Middle Initial State E-mail I Record/Continuing Ite answered to above a and mail to above add at I have complied Date	Zip Education Certificate address or fax to 609- iddress, or fax to 609- d with the AIA Con	9-426-5592. -426-5592. htinuing Education
m Name dress A ID Number eck one: \$10 Payment enclosed. (Make che ghtstown, NJ 08520-0682.) For Customer Servi arge my: Visa Mastercard Agnature eck below: To register for AIA/CES credits: Answer the For Certificate of Completion: As required ar test will be scored. Those who pass with a score aterial resources used: Article: This article ad ereby certify that the above information is idelines for the reported period. gnature AIA/ARCHITECTURAL RECORD CONTINUING EDUCATION ogram title: "From translucent to opaque: Ac (08/04, page 193) VCES Credit: This article will earn you one AIA/CES ections: Select one answer for each question in the a b c d	Cit Fax Con Ck payable to Architecture, call: 877-876-809 merican Express I test questions and sendoy certain states, answer of 70% or higher will rediresses issues concerning true and accurate to the content of the	x completion ural Record 3. Card# cond the complete test quest exceive a cer ing health a the best of design dyr y welfare cr	date (M/D/Y) d and mail to pleted form wi stions, fill out to trificate of corund safety. of my knowle	Exp. Date that the control of the co	State E-mail I Record/Continuing Ite answered to above and mail to above add at I have complied Date	Zip Education Certificate address or fax to 609- iddress, or fax to 609- d with the AIA Con	9-426-5592. -426-5592. htinuing Education
dress A ID Number eck one: \$10 Payment enclosed. (Make che chtstown, NJ 08520-0682.) For Customer Service arge my: Visa Mastercard A gnature eck below: To register for AIA/CES credits: Answer the For Certificate of Completion: As required ar test will be scored. Those who pass with a score aterial resources used: Article: This article ad ereby certify that the above information is idelines for the reported period. gnature AIA/ARCHITECTURAL RECORD CONTINUING EDUCATION orgam title: "From translucent to opaque: Ac (08/04, page 193) VCES Credit: This article will earn you one AIA/CES ections: Select one answer for each question in the a b c d a c d a b c d a c d	Cit Fax Coo ck payable to Architectu ce, call: 877-876-809 nerican Express test questions and sen by certain states, answe of 70% or higher will re dresses issues concernir rue and accurate to the cessing the unique di	x mpletion ural Record 3. Card# or test quese ceive a ceive a ceive health a the best of the best	oleted form wistions, fill out of trifficate of cornd safety. of my knowld trifficate of gland trifficate	Exp. Date that the control of the co	State E-mail I Record/Continuing Ite answered to above a and mail to above add at I have complied Date	Zip Education Certificate address or fax to 609- iddress, or fax to 609- d with the AIA Con	9-426-5592. -426-5592. htinuing Education
dress A ID Number eck one: \$10 Payment enclosed. (Make che chtstown, NJ 08520-0682.) For Customer Servi arge my: Visa Mastercard A gnature eck below: To register for AIA/CES credits: Answer the For Certificate of Completion: As required ar test will be scored. Those who pass with a score aterial resources used: Article: This article ad ereby certify that the above information is idelines for the reported period. gnature AIA/ARCHITECTURAL RECORD CONTINUING EDUCATION Degram title: "From translucent to opaque: Ac (08/04, page 193) VCES Credit: This article will earn you one AIA/CES ections: Select one answer for each question in the a b c d a c d a b c d a c d a b c d a c d	Concept payable to Architecture, call: 877-876-809 merican Express I test questions and sensory certain states, answer of 70% or higher will rediresses issues concerning the and accurate to the concept payable to the concept pay	x mpletion ural Record 3. Card# or test quese ceive a ceive a ceive health a the best of the best	oleted form wistions, fill out of trifficate of cornd safety. of my knowld trifficate of gland trifficate	Exp. Date that the control of the co	E-mail I Record/Continuing Ite answered to above a and mail to above add at I have complied Date	Education Certificate address or fax to 609- d with the AIA Con	9-426-5592. -426-5592. htinuing Education
A ID Number eck one: \$10 Payment enclosed. (Make check thistown, NJ 08520-0682.) For Customer Servivarge my: \$10 Visa	Concept payable to Architecture, call: 877-876-809 merican Express I test questions and sensory certain states, answer of 70% or higher will rediresses issues concerning the and accurate to the concept payable to the concept pay	x mpletion ural Record 3. Card# or test quese ceive a ceive a ceive health a the best of the best	oleted form wistions, fill out of trifficate of cornd safety. of my knowld trifficate of gland trifficate	Exp. Date that the control of the co	E-mail I Record/Continuing Ite answered to above a and mail to above add at I have complied Date	Education Certificate address or fax to 609- d with the AIA Con	9-426-5592. -426-5592. htinuing Education
eck one: \$10 Payment enclosed. (Make check one: \$10 Payment enclosed.	ck payable to Architectuse, call: 877-876-809 merican Express test questions and sen by certain states, answe of 70% or higher will re dresses issues concernir rue and accurate to the cessing the unique de	card# and the comper test questocive a certain health a the best of the design dyr	oleted form wistions, fill out of trifficate of cornd safety. of my knowld trifficate of gland trifficate	Exp. Date that the control of the co	I Record/Continuing Ite answered to above a and mail to above add at I have complied	address or fax to 609 Idress. or fax to 609- d with the AIA Con	9-426-5592. -426-5592. htinuing Education
eck one: \$10 Payment enclosed. (Make chech strown, NJ 08520-0682.) For Customer Servicarge my: Visa Mastercard Agnature eck below: To register for AIA/CES credits: Answer the process of the service of	ck payable to Architectuse, call: 877-876-809 nerican Express test questions and sensory certain states, answer of 70% or higher will rediresses issues concerning true and accurate to the content of t	ural Record Card# and the compler test quest eceive a ceive a ceive a the best of the best of the complex test questions are the best of the best of the complex test questions.	oleted form wistions, fill out of trifficate of cornd safety. of my knowld trifficate of gland trifficate	Exp. Date that the control of the co	answered to above a and mail to above add	address or fax to 609 Idress. or fax to 609- d with the AIA Con	9-426-5592. -426-5592. htinuing Education
Intstown, NJ 08520-0682.) For Customer Serving arge my: Visa Mastercard As mature Beck below: To register for AIA/CES credits: Answer the As required in test will be scored. Those who pass with a score iterial resources used: Article: This article and be reby certify that the above information is idelines for the reported period. BY AIA/ARCHITECTURAL RECORD CONTINUING EDUCATION BY AIA/A	test questions and sen by certain states, answe of 70% or higher will redresses issues concerning rue and accurate to the cessing the unique discussion of the cessing the unique discussion.	card# and the complete test questocive a certain health a the best of the design dyr	oleted form wi stions, fill out the rtificate of corn nd safety. of my knowled mamics of gla	Exp. Date that the property of	answered to above a and mail to above add	address or fax to 609 Idress. or fax to 609- d with the AIA Con	9-426-5592. -426-5592. htinuing Education
eck below: To register for AIA/CES credits: Answer the For Certificate of Completion: As required are test will be scored. Those who pass with a score aterial resources used: Article: This article and ereby certify that the above information is idelines for the reported period. Granture AIA/ARCHITECTURAL RECORD CONTINUING EDUCATION Orgam title: "From translucent to opaque: Action (08/04, page 193) VCES Credit: This article will earn you one AIA/CES ections: Select one answer for each question in the above	test questions and sen by certain states, answe of 70% or higher will re dresses issues concernir rue and accurate to the cessing the unique de	er test ques eceive a cei ng health a the best of design dyr	stions, fill out the tritificate of corond safety. of my knowled the tritification of glamatics of glamatics of glamatics. (Valid for the tritification)	form above, a npletion. edge and that ass block," s	answered to above a and mail to above add at I have complied Date	dress. or fax to 609-	-426-5592.
eck below: To register for AIA/CES credits: Answer the For Certificate of Completion: As required are test will be scored. Those who pass with a score aterial resources used: Article: This article and ereby certify that the above information is idelines for the reported period. AIA/ARCHITECTURAL RECORD CONTINUING EDUCATION Orgam title: "From translucent to opaque: Are (08/04, page 193) CES Credit: This article will earn you one AIA/CES ections: Select one answer for each question in the about a bc dab c dab	oy certain states, answer of 70% or higher will reduce the state of th	er test ques eceive a cei ng health a the best of design dyr	stions, fill out the tritificate of corond safety. of my knowled the tritification of glamatics of glamatics of glamatics. (Valid for the tritification)	form above, a npletion. edge and that ass block," s	answered to above a and mail to above add at I have complied Date	dress. or fax to 609-	-426-5592.
To register for AIA/CES credits: Answer the For Certificate of Completion: As required are test will be scored. Those who pass with a score sterial resources used: Article: This article and ereby certify that the above information is idelines for the reported period. Granture AIA/ARCHITECTURAL RECORD CONTINUING EDUCATION Organ title: "From translucent to opaque: Action (08/04, page 193) CES Credit: This article will earn you one AIA/CES ections: Select one answer for each question in the about about a bc dabbc da	oy certain states, answer of 70% or higher will reduce the state of th	er test ques eceive a cei ng health a the best of design dyr	stions, fill out the tritificate of corond safety. of my knowled the tritification of glamatics of glamatics of glamatics. (Valid for the tritification)	form above, a mpletion. edge and the ass block," s	at I have complied	dress. or fax to 609-	-426-5592.
For Certificate of Completion: As required in test will be scored. Those who pass with a score interial resources used: Article: This article and ereby certify that the above information is idelines for the reported period. Inature AIA/ARCHITECTURAL RECORD CONTINUING EDUCATION Organ title: "From translucent to opaque: Ac (08/04, page 193) CES Credit: This article will earn you one AIA/CES ections: Select one answer for each question in the a b c d a b c d a b c d a b c d a b c d a b c d a b c d a b c d d a d d d d d d d d d d d d d d d d	oy certain states, answer of 70% or higher will reduce the state of th	er test ques eceive a cei ng health a the best of design dyr	stions, fill out the tritificate of corond safety. of my knowled the tritification of glamatics of glamatics of glamatics. (Valid for the tritification)	form above, a mpletion. edge and the ass block," s	at I have complied	dress. or fax to 609-	-426-5592.
AIA/ARCHITECTURAL RECORD CONTINUING EDUCATION gram title: "From translucent to opaque: Ar (08/04, page 193) (/CES Credit: This article will earn you one AIA/CES ections: Select one answer for each question in the a b c d d a b c d d a d d d d d d d d d d d d d d d d	of 70% or higher will redresses issues concerning rue and accurate to the concerning the unique discussion of health safety.	eceive a cei ng health a the best of design dyr	rtificate of cor nd safety. of my knowle namics of gla	npletion. edge and the	at I have complied	d with the AIA Con	itinuing Education
AIA/ARCHITECTURAL RECORD CONTINUING EDUCATION gram title: "From translucent to opaque: Ar (08/04, page 193) VCES Credit: This article will earn you one AIA/CES ections: Select one answer for each question in the a b c d d a b c d d a d d d d d d d d d d d d d d d d	dresses issues concerning the and accurate to the and accurate to the accurate the accur	ng health a the best of design dyr	nd safety. of my knowle namics of gla	edge and the	Date		
AIA/ARCHITECTURAL RECORD CONTINUING EDUCATION Ogram title: "From translucent to opaque: Ac (08/04, page 193) VCES Credit: This article will earn you one AlA/CES ections: Select one answer for each question in the a b c d a c d a c d a c d a c d a c d a c d a c d a c d a c d a c d a c d a c d a c d a c d a c	rue and accurate to the control of the control of the unique do the LU hour of health safety	the best of the be	of my knowld	ass block," s	Date		
AIA/ARCHITECTURAL RECORD CONTINUING EDUCATION Pagram title: "From translucent to opaque: Ac (08/04, page 193) VCES Credit: This article will earn you one AlA/CES ections: Select one answer for each question in the a b c d a b C d a b C d a b C d a b C d a b C d a B C	cessing the unique d	design dyr y welfare ci	namics of gla	ass block," s	Date		
AIA/ARCHITECTURAL RECORD CONTINUING EDUCATION ogram title: "From translucent to opaque: Ac (08/04, page 193) A/CES Credit: This article will earn you one AIA/CES rections: Select one answer for each question in the a b c d a b c d a b c d a b c d a b c d a b c d a b c d a b c d a b c d a b c d a b c d a b c d a b c d d d a b c d d d a b c d d d a b c d d d a b c d d d a b c d d d a b c d d d d d d d d d d d d d d d d d d	LU hour of health safety	y welfare ci	redit. (Valid for			sburgh Corning,	084SPON
AIA/ARCHITECTURAL RECORD CONTINUING EDUCATION ogram title: "From translucent to opaque: Ac (08/04, page 193) A/CES Credit: This article will earn you one AIA/CES rections: Select one answer for each question in the a b c d a b c d a b c d a b c d a b c d a b c d a b c d a b c d a b c d a b c d a b c d a b c d a b c d d d a b c d d d a b c d d d a b c d d d d d d d d d d d d d d d d d d	LU hour of health safety	y welfare ci	redit. (Valid for			sburgh Corning,	084SPON
ogram title: "From translucent to opaque: Ac (08/04, page 193) A/CES Credit: This article will earn you one AIA/CES rections: Select one answer for each question in the a b c d a b c d a b c d a b c d a b c d a b c d a b c d a b c d a b c d a b c d a b c d d d a b c d d d d d d d d d d d d d d d d d d	LU hour of health safety	y welfare ci	redit. (Valid for		sponsored by Pitts	sburgh Corning,	084SPON
A/CES Credit: This article will earn you one AIA/CES rections: Select one answer for each question in the a b c d a b c d a b c d a b c d a b c d a b c d a b c d	LU hour of health safety	y welfare ci	redit. (Valid for		sponsored by Pitts	sburgh Corning,	084SPON
ections: Select one answer for each question in the a b c d d a b c d d a b		-		r aradit throug	sh August 2006)		
a b c d a b c d a b c d a b c d a b c d st Name			opriate letter.	-		red to earn credit.	
a b c d a b c d a b c d st Name	6. 7.	a a	b b	С	d d		
a b c d st Name m Name dress	7. 8.	a a	b	C C	d		
st Name m Name dress	9.	а	b	С	d		
m Name dress	10). a	b	С	d		
dress	First Name				Middle Initial	I or Name	
l	Cit	-			State	Zip	
	Fax				E-mail		
A ID Number	Co	mpletion	date (M/D/Y):			
neck one: \$10 Payment enclosed. (Make che ghtstown, NJ 08520-0682.) For Customer Servi			d and mail to	: Architectura	I Record/Continuing	Education Certificate	e, PO Box 682,
narge my: 🔲 Visa 🔲 Mastercard 🔲 A	nerican Express	Card#					
gnature				Exp. Da	te		
neck below: To register for AIA/CES credits: Answer the							

I hereby certify that the above information is true and accurate to the best of my knowledge and that I have complied with the AIA Continuing Education Guidelines for the reported period.

Date


246 Architectural Record 08.04

Signature

Material resources used: Article: This article addresses issues concerning health and safety.




CIRCLE 114 ON READER SERVICE CARD OR GO TO WWW.LEADNET.COM/PUBS/MHAR.HTML





CIRCLE 115 ON READER SERVICE CARD
OR GO TO WWW.LEADNET.COM/PUBS/MHAR.HTML











Ascend Louvered offers a softly curving shape which incorporates a high performance direct component increasing efficiency and versatility across design platforms. Along each side of the length a subtle glow strip may be accented with ScreenArt™ colors if desired. An anodized aluminum louver conforms to strict specifications for superior control of the direct light element. Suspended or wall mount products available for single or continuous row mounting. Uplight and downlight may be dimmed or independently switched. Mix and match T8, T5, and T5HO linear sources. 10-in.-wide, 3-5/8-in.-high. Applications include boardrooms, videoconferencing areas, offices, schools, lobbies, and high end retail.


151



Lumux Lighting Inc., an architectural lighting company, distinguishes itself by manufacturing innovative, energy efficient, aesthetically and cost effective lighting fixtures serving the residential, commercial, and industrial markets. Lumux's creativity, quality, and unwavering commitment to service are the characteristics that make it a reliable architectural lighting source for architects, lighting designers, and specifiers. Lumux has the largest selection of stainless steel and LED driven fixtures in stock for any design and build type of applications. Full catalog online.

877-895-5552










866-885-4915 16 Electrical

The Multi light fixture series gives you complete freedom and control over your light source with high-end, elegant, and intriguing style. Easily direct the light exactly where you want and tailor the power to your needs. Choose a nine, six, four, three, or two light configuration available as a wall (shown), pendant, floor, or table light. Chrome and matte silver finishes. Clean, architectural multipoint canopies are available for the pendants. Please visit Prima Lighting's Web site or call to find out more about its breakthrough OPUS line of contemporary architectural lighting.

156

Nalsa Pass the ARE 3.0. Study With Archiflash®. 800-411-7314 Pass the ARE 3.0. Study With Archiflash®.



Get the 4th Edition. Celebrating 10 Years of Success! Prepare for the Architect Registration Exam with Archiflash®. Each set contains 1,152 expertly written flashcards covering all six multiple choice tests. Learning is easy with timesaving charts, definitions, diagrams, and multiple choice Q & A. More information than you ever thought possible in an easy-to-use flashcard format. Only \$89.95. Order by phone 800-411-7314, or visit website.

159

Primelite Manufacturing Corp.

Hanging Light Fixtures

www.primalighting.com



16 Electrical

Globes available in glass, polyethylene, acrylic, and polycarbonate. Diameters from 6-in. to 36-in. Chain, cord, and stem suspensions are available in custom stem lengths to meet your specifications. Primelite also carries decorative outdoor fixtures. Sign and task lighting. Custom types of heads and arm bends are available in all aluminum parts. Indoor wall sconces and a wide selection of children's fixtures. Hanging prismatic fixtures available in 12-in., 19-in., 22-in., 26-in. diameters with or without cages. All fixtures can be made for incandescent, metal halide, high-pressure sodium, and PL bulbs. Metal parts are powdercoated; wide selection of colors to chose from. Fixtures can designed to meet your specifications. Fax number 516-868-4609.

www.Primelite-MFG.com



157

FAAC International, Inc.

www.archiflash.com

Invisible Swing Gate Operators



2 Site construction

FAAC is the world's largest specialized manufacturer of hydraulic operators for swing, slide, and barrier gate systems. The Model 760 hydraulic swing gate operator is designed specifically for inground installation for residential applications. Its power, reliability, and invisibility make the 760 ideal for large ornate gates. For more information on the 760 and other FAAC products, visit the Web site.

www.faacusa.com



160

SELUX Corporation

Indirect Lighting

RITORNO luminaires from SELUX Corporation combine design elegance with high performance engineering to deliver virtually shadow-free illumination with extremely low brightness. All housings are constructed of high quality die cast aluminum. High purity aluminum reflector shades are supplied with drip groove around perimeter to prevent rain marks on underside. Fixture heads are formed to match supplied aluminum reverse tapered poles. Stylish wall mounted units are also available. Designed to complement and enhance contemporary architecture and urban settings both at night and during the day.

158

Master Halco, Inc.

Decorative Wire Fencing



New EuroScape™ 300 Decorative Wire fencing incorporates some of the best design elements of industry-leading ornamental iron and color chain-link. Its steel and wire mesh construction in a special twin wire design creates unique joint strength and durability. EuroScape 300 is available in four colors: tan, bronze, white, and black. Decorative wire fencing complements a variety of architectural styles and is backed by a 12-year limited warranty. With more than 60 locations across North America, Master Halco has the products and services to satisfy your project requirements. Visit the Web site to view extensive product offering and download specifications and drawings. (Black decorative wire fencing as seen in the 2003 Sunset Idea House.)

www.FenceOnline.com

888-214-3655

McGraw_Hill CONSTRUCTION Product lews

Modern Outdoor Commercial Grade Outdoor Furniture

818-838-7060

High style, clean-lined simplicity, short lead times, environmentally conscious materials-these are the attributes of Modern Outdoor-a producer of top quality outdoor furniture with a definitive modern aesthetic. The Modern Outdoor Collections are commercial grade products designed for the restaurant, hospitality, and resort industries, with an aesthetic that is perfect for a residential client's backyard setting. The entirety of the Collection is made from Ipe, Electropolished Stainless Steel, and Natural Composite materials. Modern Outdoor offers attractive trade pricing and is capable of producing large scale contract orders. Online, you can view the Collection and request a catalog.

www.modernoutdoor.com

Boston Valley Terra Cotta Inc.

Architectural Terra Cotta Rainscreen Architectural Terra Cotta

Terraclad

Architectural

Terra Cotta

Rainscreen

Systema

Boston Valley Terra Cotta is manufacturing Terraclad™, Architectural Terra Cotta Rainscreen System. Produced in the U.S. in its Orchard Park, NY, factory, this system is available for new design and retrofit. Boston Valley Terra Cotta offers six standard profiles, six different widths, 8-in. to 16-in. in lengths from 12-in.-60-in. as well as custom designs per the architect's specifications. Also available are 13 through-body colors and custom body colors, glazed finishes, and custom sizes and shapes upon request.

Terraclad is naturally a "green" material,

manufactured from BVTC's engineered

clay body, designed to withstand the

freeze/thaw climate.



www.bostonvallev.com


165

DEX Studios

Terrazzo & Concrete

404-753-0600

162



DEX manufacturers precast architectural concrete and terrazzo products for commercial, multi-unit, and residential applications. Superior finishes and colors in both cast concrete and terrazzo are available in sinks, bathtubs, shower pans, tile, bar and countertops, tabletops, fireplaces, and tilt-up wall panels. All DEX products are pre-cast in a controlled environment, polished to a hard dense finish, and sealed to enhance depth and protect the finished product. Sample boards of 25 spectacular concrete colors and 10 standard terrazzo finishes available. DEX has a combined total of 50 designs and sizes of sinks, all standardized with several ADA compliant designs to make specifying them easy.

Vetroarredo North America

Glass Block

724-242-2121



VETROARREDO® is moving the glass block world to a colorful new future with a collection of exciting, quality products second to none. It crafts beautiful color and crystal clear glass block; VETROSHAPESM Finishing Pieces; smooth satin finishes, and unique products like VETROMARMO™ Marble Faced glass block. If you desire an easily installed mortar and silicone free interior partition, VETROARREDO's modular system-the wooden grid that snaps together in a snap^{sм}—is available in a variety of sizes and colors. Design your future with the world leader in glass block. Add Some Color to Your Life!SM with VETROARREDO. Fax number 724-242-2323. Email info@vanagb.com.

www.vanagb.com

163

800-800-9900

166

L. M. Scofield Company

Concrete Coloring Admixture

CHROMIX® Admixtures for Color-Conditioned™ Concrete: Award-winning projects begin with award-winning materials. CHROMIX Admixtures for Color-Conditioned Concrete are colored, water-reducing, set-controlling admixtures for ready mixed architectural concrete. Coloring concrete integrally, they produce rich hardscapes and precast, tilt-up, or cast-in-place buildings of enduring beauty. CHROMIX Admixtures provide permanent, streakfree color conditioning and increased concrete strength at all ages. Call or email to request color cards and specifications. Email info@scofield.com.

164 www.scofield.com

Gage Corporation, Intl.

Metal Surfacing

800-786-4243



GageMetal. An innovative collection of 18 new designs suitable for walls, elevators, and column covers. Standard sizes 48-in. by 96/120-in. with available thicknesses from .025-in. aluminum to 16-ga. stainless steel. Custom design and collaboration is available. All GageMetal designs are available in sheet form for direct application to the job site substrate. They can also be panelized for demountable use with Zbar clips or the Gage extrusion system. Fax number 608-269-7622. Email gage@centurytel.net.

www.gageverticalsurfacing.com



CONSTRUCTION Product News

Gooding Aluminum

Aluminum for Architecture



5 Metals


Have you seen the new GA interactive Web site? With over 400 project shots, like this one here, and hundreds of items in the detailed product/info finder, you can discover something you haven't seen before. GA provides an outstanding selection of aluminum patterns, trims, and elements. Helping you to access and utilize the creative process and how far that can take you. You can order samples on-line and there's also a "What's New" section detailing the latest product and project news.



717-285-4088

Melton Classics, Inc.

Architectural Products



6 Wood & plastics

6 Wood & plastics

Melton Classics provides the design professional with the most comprehensive selection of quality architectural products in the industry, including architectural columns, balustrades, moldings, cornices, and a wide array of architectural elements. Architectural columns are available plain or fluted, load-bearing or column covers, round or square in fiberglass, fiberglass/marble composite, synthetic stone, cast stone, GFRC, and wood for paint or stain. Melton Classics offers a maintenance free balustrade product ideal for any application. Balustrades are available in four durable materials: MarbleTex™ synthetic stone. poly/marble composite, cast stone, and polyurethane, and can meet any code or radius application.

www.meltonclassics.com



171

HDI Railings, Inc.

www.goodingalum.com

Pre-Engineered Railings

HEWI® Nylon Pre-engineered Railing System: Add color and strength to your project with a nylon guardrail system. Nylon-coated railings come in a range of attractive colors and wood finishes. They provide exceptional structural strength, chemical resistance, hygienic qualities, and are virtually maintenance free. Infill materials are available in tempered glass and perforated metal. Handrails in colored nylon and solid wood. Standard and custom designs are available. Complete supply and installation service is available throughout North America, which includes inox™, CIRCUM™, HEWI Nylon, and d line™ railing systems. Email info@hdirailings.com.

www.hdirailings.com



169

Panel Source International Inc.

Fire-Retardant Particleboard, MDF & Plywood Panels

877-464-7267



Pyroblock® Class A fire-retardant particleboard, MDF, and Plywood. Formaldehyde-free, FSC certified, recycled or rapidly renewable fibers. Pyroblock is ideally suited for the AEC community working on LEED™ registered projects. Pyroblock is available in

numerous thicknesses and sizes: availability is not a problem when you specify Pyroblock.

www.panelsource.net



604-820-7700

172

Lapeyre Stair Inc.

Convenient Conventional Stairs



In addition to its unique alternating tread safety-stair products, Lapeyre Stair now provides in-house design and fabrication of conventional industrial stairs that are designed and built to order. With proprietary computerized design capabilities and a facility dedicated to stair fabrication, Lapeyre Stair can offer unprecedented one-stop-shopping convenience, low prices, and lead times of three weeks or less. Check the Web site for conventional stair product updates and technical information, plus interactive features related to Lapeyre's Alternating Tread Stair: downloadable CAD files, online pricing, and more. In space-squeezed applications, the Lapeyre Alternating Tread Stair provides safer, easier access than vertical or ship's ladders.

www.lapevrestair.com

Cedar Shake & Shingle Bureau

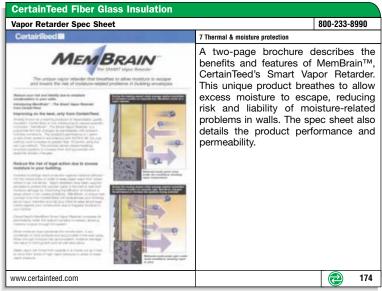
Cedar Roofing & Sidewall




170


www.cedarbureau.org
















CONSTRUCTION Product News

Technical Glass Products

Fire-Rated Steel Framing



B Doors & windows

Technical Glass Products offers the Fireframes™ Curtainwall Seriesfire-rated steel framing for large expanses of glass spanning multiple stories. Available for interior or exterior use, the Curtainwall Series carries fire ratings up to two hours. Custom exterior face caps allow a wide variety of appearances, including stainless steel. For more information visit the company's Web site.



Crossfield Products Corp.

Architectural Floor Surfacing

9 Finishes

Dex-O-Tex Micro-Topping is a thinsection, seamless polymeric floor surfacing that offers years of durability and low maintenance costs. The protective surfacing is less moisture sensitive than conventional sheet and tile flooring, and provides an attractive, wearresistant finish. Micro-Topping can be applied over a wide range of surfaces, eliminating the cost of expensive removal. It can be antiqued or chemically stained with many beautiful colors to create a variegated shading of hues and allows the application of stencils and saw-cuts for limitless design options. A wide range of polyurethane sealers with varying degrees of gloss or slip-resistance will stand up to repeated floor cleanings.



183

800-786-4243

Unicel Architectural Inc.

Pivoting Blinds

www.fireglass.com





8 Doors & windows

No string attached. Unicel Architectural Inc. has developed a unique patented glazing product: Vision Control®. With this custom-designed unit, you can finally enjoy total control of light, privacy, and sound without having to worry about the cleaning. Unlike ordinary Venetian blinds installed separately from the glass, Unicel's pivoting blinds made of extruded aluminum are mounted inside a hermetically sealed glass unit offering you 100% dust-free and germ-free louvered glazing. Vision Control blinds are operated using a small hand crank, thumbwheel, motorized switch, or even computer: control at your fingertips, cord-free and string free. Ideal in partitions, doors, sidelights, windows, skylights, and more.




181

Gage Corporation, Intl.

700 Series

180



9 Finishes

The new standard for perforated metal ceilings. Gage introduces its new 700 series of perforated metal ceilings manufactured from 50% recycled aluminum. Standard designs include five distinctive finishes and 14 different perforation patterns. Selective and custom designs are also available. Contact the Gage factory for literature and samples.



800-800-9900

184

Zero International, Inc.

Automatic Door Bottoms

www.zerointernational.com

800-635-5335



Automatic door bottoms, designed & built to last. Tested through 5 million cycles, they are engineered for easy, precise installation, with a minimum of parts subject to wear. Quality construction to renowned ZERO standard makes these gaskets the choice for superior performance and unequaled service life. Double neoprene seals and a patented spring action, automatically drop and retract in a scissors-like motion as door is operated. Fax number 800-851-0000.

182

L. M. Scofield Company

Concrete & Cementitious Flooring

Stylish Scofield flooring systems: For beauty and durability, concrete and cementitious toppings provide stylish flooring for high traffic areas in offices, lobbies, public spaces, food service, and retail areas. Scofield Systems offer diverse choicesranging from monochromatic toppings to translucent, antique stains for faux finishes and dramatic graphics. Email info@scofield.com.

www.scofield.com

McGraw_Hill CONSTRUCTION Product News

Teragren LLC

Bamboo Flooring, Panels & Veneer

800-929-6333



Teragren manufactures beautiful, durable, renewable interior bamboo solid strip and wide plank flooring, stair components, panels and veneer. Featured in the Hyatt Maui, Timberland stores, Seattle Central Public Library, and other commercial and residential installations nationwide. 25% harder than oak and 2-1/2 times more stable than maple. Available in two grains and colors. Contributes to LEED™ as a rapidly renewable resource and low-emitting material. Coating materials waterbased, solvent-free. 25-year residential and 5-year commercial finish warranties. Visit the company's Web site for

more information. Contact Teragren for

samples and/or brochure.

www.teragren.com

Rangine Corporation / Rakks

Compression Support Pole



10 Specialties

The latest addition to the Rakks family of shelving hardware is the PC4 floorto-ceiling compression support pole. Shown here with Rakks shelf support brackets and extruded aluminum shelf, this pole features threaded compression mounts and can accommodate floor to ceiling heights of up to 12-ft. When properly anchored to the ceiling, this pole can function as both a room divider and shelving system-perfect for lofts and apartments.

www rakks com

189

Trespa North America, Ltd.

Interior Wall Panels



Trespa Virtuon®: destination style and function. Aesthetics, durability, easy cleaning, and maintenance are key factors when designing a high traffic interior such as an international airport terminal, subway or train station. Virtuon has been specifically developed for high impact, high traffic interiors. Designed for busy locations. Hygienic: top layer is impermeable. Withstands heavy and repeated cleaning; easy graffiti removal. Stylish and comfortable appearance. Trespa Virtuon is available in over 50 colors including 15 metallics. It also adds depth and dimension to any interior with six available textures: silk, satin, rhino, ribbon, rock, and bark.



800-542-2371

187

186

The Marshall Company

Hardwood Pews

208-642-3344 12 Furnishings



For over 75 years, The Marshall Company has offered distinctive church furnishings throughout the U.S. and Canada. A longtime leader in the church furniture business, Marshall prides itself on being one of the few companies in the U.S. to still manufacture only quality solid hardwood pews. That means no veneers, no chipboard cores, no plastic laminates, just the classic beauty and durability of solid Northern red oak. But materials aren't everything; Marshall's highly skilled craftsmen are dedicated to designing furniture that is beautiful and functional, as well as being affordable. Fax number 208-642-9537. Email pews@marshallpews.com.


www.marshallnews.com



190

Hufcor, Inc.

Movable Glass Partition Systems



Hufcor introduces a complete new line of movable glass partition systems featured in a new brochure. The line features frameless storefront style panels with patent-pending batwing passdoors, acoustic and weather resistant glasswalls without floor tracks, woodclad products, and electrically controlled E-Trac tracking system and Loschwand overhead systems. Call or visit the Web site.

188

FabriTec Structures

Tensile Fabric Structures



FabriTec Structures introduces a new generation of tensile fabric technology. Its highly specialized fabric structures utilize the most advanced architectural materials available and are non-combustible, both thermal- and UV-resistant, and can offer full weather protection. With virtually unlimited design options and applications, FabriTec's products are both practical and often visually spectacular. Designers can choose fabrics from a wide range of color and translucency and enjoy a cost effective and "fast-track" alternative to conventional building systems. FabriTec Structures provides clients with complete design/build services, including concept development, engineering, fabrication, project management, and installation.

191

www.hufcor.com





Toys'R'Us Flagship Store at Times Square, New York City, uses LUXAR® Anti-Reflective Glass for the facade.

IGT Glass

10680 East Desert Cove Scottsdale, Arizona 85259 Phone 480-767-8220 Fax 480-767-8267 E-mail IGTGlass@aol.com Glas Trösch AG HY-TECH-GLASS Industriestrasse 12 CH-4922 Bützberg Phone +41 (0)62 958 54 00 Fax +41 (0)62 958 53 94 hytechglass@glastroesch.ch www.glastroesch.ch www.luxar.ch

CLASSIFIED ADVERTISING

POSITIONS AVAILABLE

SENIOR ADMINISTRATIVE DIRECTOR COMMISSION OF FINE ARTS WASHINGTON, DC

The Commission of Fine Arts, an independent Federal agency advising the Federal and District of Columbia government on matters of architecture and art, is seeking a senior administrative director and chief technical advisor to serve as Secretary of the Commission. In addition to knowledge and experience in senior management, the position requires knowledge of the technical and aesthetic aspects of architecture including contemporary design, historic preservation, landscape design or urban planning, as well as knowledge of fine art and graphic design.

For specific questions about the Commission or this position, interested candidates may contact Kristina Alg at (202)504-2200.

Applicants must apply by August 16, 2004 through vacancy announcement #0S-04-81 at:

http://jobsearch.usajobs.opm.gov/ses.asp

INTERN ARCHITECT

Moule and Polyzoides Architects and Urbanists, Pasadena, CA. Send resumes to: Rex Uber, 180 East California Blvd., Pasadena, CA 91105

ARCHITECTURAL DRAFTSPERSON AND JOB CAPTAIN

Bundy-Finkel Architects has multiple openings for Architectural Draftsperson and Job Captain, require BS in Architecture with 2 years work experience and 1 year CAD experience, Microstation preferred. Send resume to: 20331 Irvine Ave., Suite 7, Santa Ana Heights, CA 92707 Attn: Tim or email to tbundy@bundyfinkelarchitects.com

JUNIOR ARCHITECT

Sought by Consulting Eng firm to work under close supy'n of principal/production coordinator for commercial, residential & industrial projects. Req knowl of prof'l docs incl specs. Must be computer literate, AutoCAD capable & able to take instructions & direction. Review & mark-up of drawings, coordination of deadlines on multiple projects & on-site visits. Bachelors degree in Architecture or equivalent. Min 3 yrs exp. Resume & salary reqmt to AXIS Design Group, 744 Broad St, Ste 1924, Newark, NJ 07102. No phone inquiries please.

JOB CAPTAIN (ARCHITECTURAL DESIGNER) Arthur Tam & Associates, Oakland C.A. B.S. + 5 years experience. Fax: HR (510) 446-2211 or email: HR@tamassociates.com

ARCHITECTURAL DESIGNER

To perform preliminary architectural design, site planning, computer-aided drafting using AutoCAD, Excel, Photoshop, Microstation, architectural detailing, color rendering and computer generated 3-dimensional conceptual models and animation; prepare schematics and draw plans to scale, coordinate with mechanical, structural, electrical engineers and landscaping architects; prepare construction documents. Require: B. Arch. in Architecture and six months experience in the job offered or as Intern Architect. Must demonstrate ability to perform stated duties by portfolio. Competitive salary and benefits, 40-hour week, M-F. Apply with resume to: John A. Matthews, Principal AIA, John A. Matthews Architects, 335-A East Fourth Avenue, San Mateo, CA 94401.

GREAT JOBS IN NEW ENGLAND

Looking for a job in Boston or the surrounding area? Check out the Boston Society of Architects/ AIA's Building Industry Classified. To see a current listing of employment opportunities go to www.buildingindustryjobs.com.

ARCHITECTURAL DESIGNER

In Manhattan, NY. Must have M. Arch degree & 2 yrs min exp includng facade design & detailing. Must be proficient in AutoCAD, Autodesk, Viz, Form Z, Illustrator & Flash graphic software. Submit resume to: recruit@foxfowle.com or fax: 212 463-8716, Attn: HR342

ARCHITECTURAL DESIGNER (PROJECT DESIGNER)

Assist lic. architect w/ detailed drawings of architectual designs using Archicad 8.1 and Freehand. Use FileMaker 6.0/Architectronica to manage design/construction data. BA in Architecture + 2 yrs. exp. in job or in field req. Send resume to Aleks Istanbullu Architects, 1659 11th St. Santa Monica, CA 90404.

ARCHITECTURAL DESIGNER

Provide drawings of basic design concepts for interiors of commercial buildings/residences. Prep design specs and materials/cost estimates for projects integrating lighting systems w/architectural elements into unified design scheme under supervision of licensed architect. 35 hrs/wk. Req: Bach in Architecture or equiv & 4 yrs exp or as Project Coordinator, Building Group. Resume: M DeVane, Super Vision International, 8210 Presidents Drive, Orlando, FL 32809

ARCHITECTS - ALL LEVELS / ALL SPECIALTIES

JR Walters Resources, Inc. specializing in the placement of technical professionals in the A&E field. Openings nationwide. Address: P.O. Box 617, St. Joseph, MI 49085 Tel: 269-925-3940 Fax: 269-925-0448 E-mail: jrwawa@jrwalters.com VISIT our web site at www.jrwalters.com

ARCHITECTURAL DESIGNER

Responsible for project design, planning, construction and documentation under supervision of Director. Req. Bachelor's degree or foreign degree equivalent in Architecture and 2 yrs experience. send resume to Clerkley Watkins Group, 5599 San Felipe Suite 910, Houston, TX 77056.

ARCHITECTURAL DRAFTER

Bachelor of Architecture degree req., 2 yr exp req. Resume to: The Acres Group, 55 E. Huntington Dr., Suite 330, Arcadia, CA 91006.

CORPORATE FINE ART

MURALIST

Studiojamesdaniel offers fresco and oil painting murals, as well as, large scale mixed media drawings. Contact James Daniel at 828-250-9880.

RENDERINGS

WATERCOLOR RENDERINGS

Fortune 500 clientele, Watercolor: 11" x 17" 3 days. Evocative, Poetic, Effective Quick Sketches Too! Visa, MC, AmEx. Mayron Renderings, 1-800-537-9256, 1-212-633-1503. Visit www.mayronrend.com

SPECIAL SERVICES

PREMIER AUTOCAD


OUTSOURCING SERVICE IN INDIA

Satellier L.L.C., the leading AutoCAD documentation production outsourcing company in India, maintains a certified staff of more than 150 employees that exclusively serves leading architecture and interior design firms in the United States and Europe. Our approach is revolutionary: we develop specialized custom production units for each of our clients, who range from Fortune 500 firms to small independent companies. For more information, contact us at michael@satellier.com, Ph: 866-305-7553, Fax: 866-571-7555.

Love Sketching on Napkins?

Take a more sophisticated approach with award winning SketchUp, the fastest and easiest way to design in 3D! Mac and Windows - \$495

> Download a FREE Demo today! www.sketchup.com



Worried new A

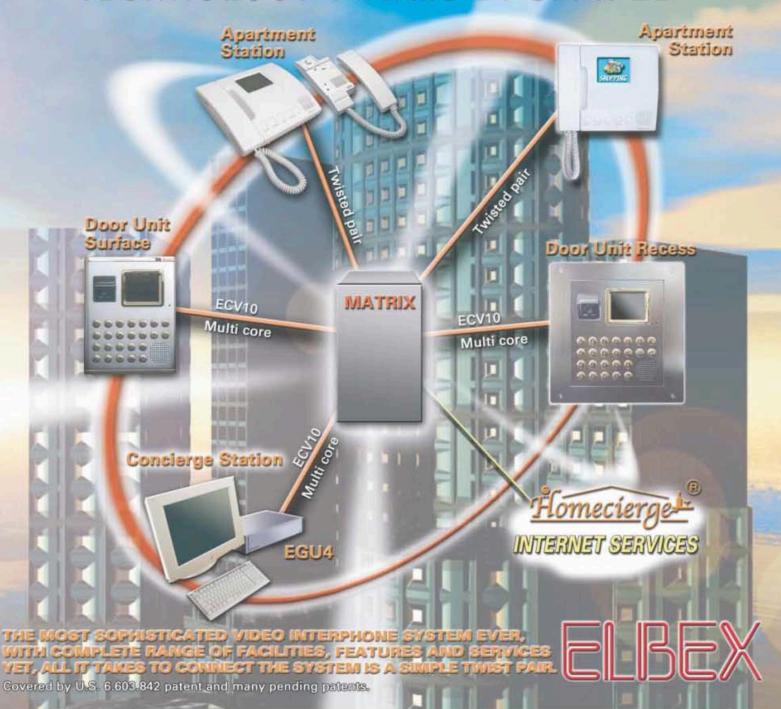
Don't be. The best names in exam prep have you covered.

Kaplan, the nation's leader in helping students prepare for standardized testing, has acquired Architectural License Seminars (ALS), the oldest and most respected provider of preparation materials for the Architect Registration Examination (ARE). We prepare you for all nine divisions of the exam with the most up-to-date materials for the ARE Version 3.0.

Visit our Web site at ALSonline.com or call us at 800-420-1429 for all your exam prep needs. And don't worrywe've got you covered.



SYSTEM 4 DIBITAL VIDEO LITTERPHOLESYSTEM WHERE LUXURY MEETS LUXURY AND TECHNOLOGY MAKES IT SIMPLE



ELBEX AMERICA INC.
NORTHWEST OFFICE

10761 Noel Street, Los Alamitos, CA 90720 Tel:(714) 761-8000/(800) FOR-CCTV, Fax:(714) 761-8400

33739-9th Ave South Federal Way, WA 98003 Tel:(253) 925-2111 Fax:(253) 925-2112

ELBEX AMERICA (N.Y.) INC. 300, Corporate Dr., Suite 5, Blauvelt, NY 10913 Tel: (845) 353-0600/(800) 34ELBEX Fax: (845) 353-0657



ADVERTISERS INDEX Bold: Indicates Page Number. Italic: Indicates Reader Service Number. **⑤**: Indicates Sweets Marketplace Participation

224	92		3form 3-form.com	257	121		Elbex America/New York elbex-ny.com	244	109		@Last Software sketchup.com
237	104		AAADM aaadm.com	28	15	9	Ellison Bronze ellison-bronze.com	175	70	0	Laticrete International Inc laticrete.com
40	24		Academy of Art University academyart.edu	29	16	0	Ellison Bronze ellison-bronze.com	225	93		Ledalite ledalite.com
192			AIA Contract Documents aia.org	33	19	9	EPIC Metals Corporation epicmetals.com	223	90		LightingUniverse.com lightinguniverse.com
177			AIA Honor Awards aia.org	187	75	0	Fabral Metal Wall and Roof Systems fabral.com	235	100		LITECONTROL litecontrol.com
61	38	0	Alcoa Cladding Systems alcoacladdingsystems.com	76	49		Float floatland.com	56	33		Llumar Window Film Ilumar.com
198	79		AltusGroup altusprecast.com	208-209	84		Gardco Lighting sitelighting.com	164-165	64	0	LM Scofield Company scofield.com
247	114	8	American Stair americanstair.com	20	10	9	Georgia-Pacific gp.com	163	63	0	Lonseal lonseal.com
232	97		Amtico Company stratica.com	62	39	9	Ginger motiv.us	207	83		Lucifer Lighting Company luciferlighting.com
26	13		Arakawa Hanging Systems arakawagrip.com	16	8	0	Glen Raven Inc sunbrella.com	210	85		Lutron lutron.com
224	91		Architectural Details	232A-D			Gypsum Association	236	102	0	Major Industries majorskylights.com
190	77	0	arch-details.com Architectural Woodwork Institute	60	37	6	gypsum.org Hager Companies	89	5		Marvin Windows & Doors
14			awinet.org architecturalrecord.com	42	26	0	hăgerco.com Haws Corporation	54	32		Masonite International Corporation
259			architecturalrecord.com Architex04	235	101		hawsco.com High Concrete Structures Inc	72	45		Metal Construction Association
2cov-1	1	8	cisnetwork.com Armstrong	68	42	0	highconcrete.com Huntco	50	30		metalconstruction.org Mitsubishi Chemical America Inc
239	106	9	armstrong.com ATAS International Inc	91	145	6	huntco.com Hunter Douglas Architectural Prods	245	113	0	alpolic-usa.com Mortar Net
47			atas.com Autodeșk	93	146	0	hunterdoŭglas.com Hunter Douglas Architectural Prods	247	117	9	mortarnet.com Mortar Net
46			autodesk.com Autodesk	95	147	9	hunterdoŭglas.com Hunter Douglas Architectural Prods	32			mortarnet.com Móz Metal Laminates
57	34		autodesk.com B-K Lighting bklighting.com	228	95	9	hunterdoŭglas.com Hunter Panels	38			mozdesigns.com Național Building Museum
15	149		BEGA	76	48		hunterpanels.com Hunza Lighting USA	3cov	119		nbm.org Nemetschek North America
85	56	6	bega-us.com Belden Brick Company, The	200	81		hunza.čo.nz Hydrel	22	11	9	nemetschek.net Nora
226	94	9	beldenbrick.com Bendheim	255	118		hydrel.com IGT Glass	10-11	6	9	norarubber.com Oldcastle Glass Group
159	61	6	bendheim.com Benjamin Moore	199	80	6	glastroesch.ch Indiana Limestone Company	167	66	9	oldcastleglass.com Owens Corning
83	54		benjaminmoore.com Bentley Systems Inc	234	99		indianalimestonecompańy.com International Code Council	168	67		owenscorning.com Owens Corning
240A-B			bentley.com BetterBricks	189	76	6	iccsafe.org	67	4		owenscorning.com PCI/Precast/Prestressed Concrete Ins
58	35	6	betterbricks.com Bradley Corporation	41	25	6	IR Security & Safety irsecurityandsafety.com IR Security & Safety	244	110	6	pci.org Pemko
176A-H	00		bradleycorp.com Brick Industry Association	236	103		irsecurityandsaféty.com ISG Resources	224A-B		9	pemko.com PGT Industries
37	23	9	brickinfo.org C/S Group	78	51		isgresources.com Italian Trade Commission	74	47	6	pgtindustries.com
247	115	•	c-sgroup.com Cascade Coil Drapery	202	82		marblefromitaly.com Ivalo Lighting Incorporated	193-197	78	6	pilkington.com
173	69	9	cascadecoil.com CENTRIA Architectural Systems	27	14	9	ivalolighting.com JELD-WEN (IWP)	152	59	9	pittsburghcorning.com Portobello
219	87	0	centria.com Cooper Lighting	25	12	9	iwpdoor.com JELD-WEN Windows & Doors	160-161		6	portobelloamerica.net PPG
219	86		cooper Lighting.com Cooper Lighting	170	65	0	jeld-wen.com Joel Berman Glass Studios	171	68	9	ppgglass.com PPG (Pittsburgh Paints)
	00		cooperlighting.com Dell	66	41	9	jbermanglass.com Johns Manville	18-19	9	0	pittsburghpaints.com Prescolite
151	00		dell.com			0	specjm.com	220	88		prescolite.com Prudential Lighting
222	89		Delray Lighting Incorporated delraylighting.com	65	40	•	Johnson Controls johnsoncontrols.com			0	prulite.com
238	105		Dharma Living Systems Inc dharmalivingsystems.com	77	50	8	Kalwall kalwall.com	185	74	8	Roppe Corporation roppe.com
234	98	_	Doug Mockett & Company Inc mockett.com	53	31	•	Kim Lighting kimlighting.com	70	112	9	SAFTI/O'Keeffes Inc safti.com
96	57	9	DuPont Tyvek tyvek.com	69	43	9	Knauf knauffiberglass.com	245	112	0	Salsbury Industries mailboxes.com
178	72	0	DuPont Zodiaq zodiaq.com	4cov	120		Kohler kohler.com	81	52		Samsung Staron getstaron.com
134	58	9	E Dillon & Company edillon.com	59	36		Kolbe & Kolbe Millwork Co Inc kolbe-kolbe.com	73	46	0	Sherwin-Williams sherwin-williams.com
183	73	8	Ecophon Accoustic Ceilings ecophon-us.com	30	17	0	Kusser Aicha Graniteworks USA kusser USA.com	176	71	0	Sherwin-Williams sherwin-williams.com

SALES OFFICES & CONTACTS

247	116		Slip Tech sliptech.com
31	18	0	Sloan Valve Company sloanvalve.com
243	108		SOMFY SAS somfy.com
82	53		Sota Glazing Inc sotawall.com
34	20		Steelcase steelcase.com
35	21		Steelcase steelcase.com
245	111		Stepstone Inc stepstoneinc.com
157	60	0	Sto Corp stocorp.com
36	22		Stone River Bronze stoneriverbronze.com
240	107	0	Taiyo Birdair taiyobirdair.com
4			Technical Glass Products fireglass.com
5	3		Technical Glass Products fireglass.com
227	148		TEKA Illumination teka-illumination.com
39		0	USG Corporation usg.com
43	27		Vistawall Architectural Products vistawall.com
12	7	0	VT Industries vtindustries.com
44-45	28		Vulcraft, A Division of Nucor Corp nucor.com
231	96	0	W&W Glass Systems Inc wwglass.com
84	55	0	Wausau Window and Wall Systems wausauwindow.com
2-3	2		Weather Shield Windows & Doors weathershield.com
49	29	6	YKK AP America Inc ykkap.com
Vis.			

EXECUTIVE OFFICES

James H. McGraw, IV, Group Publisher (212) 904-4048 Fax: (212) 904-3695 jay_mcgraw@mcgraw-hill.com Laura Viscusi, VP, Associate Publisher (212) 904-2518 Fax: (212) 904-2791

ONLINE SALES

Paul Cannella, Director (312) 233-7499 Fax: (312) 233-7490 paul_cannella@mcgraw-hill.com

lviscusi@mcgraw-hill.com

CLASSIFIED SALES

Janet Kennedy, Director (212) 904-6433 Fax: (212) 904-2074 janet_kennedy@mcgraw-hill.com

NORTHEAST / MID-ATLANTIC

Joan Spivack (212) 904-6791 Fax: (212) 904-2791 joan_spivack@mcgraw-hill.com

MIDWEST

Mike Gilbert (AR, IL, IA, MN, MO, OH, W.PA, WV) (312) 233-7401 Fax: (312) 233-7403 mike_gilbert@mcgraw-hill.com Lisa Nelson (IL, IN, KS, MI, ND, NE, OK, SD, TX, WI)

(312) 233-7402 Fax: (312) 233-7403 $lisa_nelson@mcgraw-hill.com$

Assistant: Mamie Allegro

SOUTHEAST / MID-ATLANTIC

Susan Shepherd (404) 843-4770 Fax: (404) 252-4056 sshepherd@mcgraw-hill.com

WEST (AZ, CA, CO, NM, NV)

Assistant: Pam Crews

Bill Hague

(253) 858-7575 Fax: (253) 858-7576 (760) 340-5575 Fax: (760) 340-0439 bill_hague@mcgraw-hill.com

WEST (BRIT. COLUMBIA, ID, OR, S. CA, UT, WA)

Bill Madden

(503) 224-3799 Fax: (503) 224-3899 bill_madden@mcgraw-hill.com

INTERNATIONAL

Mark Casaletto (Canada, except Brit. Columbia) (905) 668-2149 Fax: (905) 668-2998 mark_casaletto@mcgraw-hill.com Martin Drueke (Germany)

(49) 202-27169-12 Fax: (49) 202-27169-20 drueke@intermediapartners.de

Ferruccio Silvera (Italy)

(39) 022-846716 Fax: (39) 022-893849 ferruccio@silvera.it

Katsuhiro Ishii (Japan)

(03) 5691-3335 Fax: (03) 5691-3336

amskatsu@dream.com

Young-Seoh Chin (Korea) (822) 481-3411/3 Fax: (822) 481-3414

PRODUCT NEWS SPOTLIGHTS / POSTCARD SERVICE

Deidre Allen

(212) 904-2010 Fax: (609) 426-7136 deidre_allen@mcgraw-hill.com

Editorial

(212) 904-2594 Fax: (212) 904-4256 www.architecturalrecord.com

Subscriber Service

(888) 867-6395 (USA only) (609) 426-7046 Fax: (609) 426-7087 p64cs@mcgraw-hill.com

Back Issues

(212) 904-4635 phyllis_moody@mcgraw-hill.com

(212) 512-4170 Fax (212) 512-6243 Architecturereprints@Businessweek.com



KUALA LUMPUR MALAYSIA

architectural & interior design

THE COMPLETE **BUILDING & DESIGN** HIBITION

INTERNATIONAL ARCHITECTURAL CONFERENCE



EXHIBITION HIGHLIGHTS

- KITCHEN & BATH @ DEXo4
- FAMEC (FACILITIES MANAGEMENT) **EXHIBITION & CONFERENCE)**

NETWORKING EVENTS

- . MIDA 2004 (MALAYSIAN INTERIOR DESIGNERS AWARD)
- . DESIGNERS' DAY
- . IPDM AND IPDM INDUSTRY PARTNERS DIALOGUE
- DEVELOPER AND ID MEET

ARCHITECTURAL RECORD



















C.I.S NETWORK SDN BHD (287961-W) 9-2-3, Jalan 3/109F, Danau Business Centre, Danau Desa, Off Jalan Kelang Lama, 58100 Kuala Lumpur, Malaysia.

TEL FAX E-MAIL WEBSITE

+603 7982 4668 +603 7982 1648 dex@cisnetwork.com www.cisnetwork.com

































Profile

Frances Daley Fergusson: Creating a campus that inspires

Interviewed by John Peter Radulski

Since becoming president of Vassar College in 1986, architectural historian Frances Daley Fergusson has spearheaded a campaign to enhance the school's 1,000-acre campus in Poughkeepsie, New York, which boasts buildings by Eero Saarinen, Marcel Breuer, and Cesar Pelli, among others. Fergusson graduated from Wellesley College and earned master's and doctoral degrees in art history from Harvard. She has taught at the University of Massachusetts Boston, where she chaired both the urban studies and American civilization programs, and was a provost and vice president at Bucknell University.

How do the new projects and campus improvements you've overseen contribute to the learning experience of Vassar students? When I arrived, the campus grounds were rather shabby. Students seemed to go from their dormitories directly to the library, or classrooms, or the dining hall. There weren't a lot of outdoor spaces where students would congregate. We've upgraded many areas on campus to suit this purpose, while also renovating these destination buildings and constructing new ones. All these efforts contribute to the social and intellectual life of everyone in the campus community. Cesar Pelli completed the Frances Lehman Loeb Art Center at Vassar in 1993. What prompted you to hire him for the Center for Drama and Film, completed last year? He was a dream to work with on the art center—he saw the design process as a collaborative effort between himself, the client, and the

art faculty. And that building has functioned nearly perfectly, and has actually exceeded our expectations. The center is beautiful and very contextual with the adjacent Romanesque- and Gothic-style buildings. The Center for Drama and Film was to be built in an area of the campus that had no real architectural identity. He made very clear references to Breuer's Ferry House, a 1908 Arts and Crafts-style house by Lewis Pilcher, and other buildings nearby. The project speaks strongly to Modernism at the turn of the previous century [Pilcher], midcentury [Breuer], and the present [Pelli]. Now this part of the campus makes visual and architectural sense as it never did before.

What facilities are next in line for improvement? Kenyon Hall [a gymnasium built in 1933 by Allen & Collens] is undergoing a massive renovation by Gluckman Mayner Architects. New classrooms will be created, as well as a space for the Vassar Repertory Dance Theatre. This project will be the culmination of a campus program to create new and renovated purpose-specific art and performance facilities.

Is there one particular detail about Vassar's campus that excites you the most? I love the diversity of architecture here. There are many large buildings done in different styles, all mediated by the grandeur of the landscape. Vassar is a registered arboretum with more than 200 species of trees. In many ways, the campus reflects the students that Vassar attracts-interesting and diverse.

Photograph by Will Faller



Introducing VectorWorks 11

Introducing VectorWorks 11—a milestone in our 21-year development history, version 11 offers enhanced tools and technology that will give your firm an instant boost of productivity. In version 11, we concentrated on making production drafting more efficient, modeling even easier, introduced new and faster rendering modes and added page layout capabilities to help you better communicate your design intent. If you haven't tried VectorWorks lately, Now's the time to make the move!

CIRCLE 119 ON READER SERVICE CARD OR GO TO WWW.LEADNET.COM/PUBS/MHAR.HTML

- Viewports done right
- New artistic rendering effects
- Smaller file size
- Faster, more robust modeling
- Improved DXF/DWG compatibility
- Superior text tools

Vectarworks.

ر آ 5 1/2 قر م (5 1/2 آ

1.877.202.0493 www.vectorworks.net/AR